
# U.S. DEPARTMENT OF THE TREASURY | BUREAU OF THE FISCAL SERVICE

# Monthly Treasury Statement

# **Receipts and Outlays of the United States Government**

For Fiscal Year 2022 Through December 31, 2021, and Other Periods





### <u>Highlight</u>

The gross interest on Treasury debt securities, which includes the semi-annual interest payment to trust funds investing in special issue par value government securities, was \$98 billion. Net interest, which is comprised primarily of interest on debt held by the public, totaled \$42 billion.

Outlays for military active duty and retirement, veterans benefits, Supplemental Security Income accelerated into December, because January 1, 2022, the normal payment date, fell on a non-business day.

# Contents

Summary	Page 5
Receipts	Page 10
Outlays	Page 11
Means of Financing	Page 25
Receipts/Outlays by Month	Page 35
Federal Trust Funds/ Securities	Page 37
Receipts by Source/Outlays by Function	
Explanatory Notes	Page 39

# Introduction

The Monthly Treasury Statement of Receipts and Outlays of the United States Government (MTS) is prepared by the Bureau of the Fiscal Service, Department of the Treasury and, after approval by the Fiscal Assistant Secretary of the Treasury, is normally released on the 8th workday of the month following the reporting month. The publication is based on data provided by Federal entities, disbursing officers, and Federal Reserve banks.

### AUDIENCE

The *MTS* is published to meet the needs of those responsible for or interested in the cash position of the Treasury, those who are responsible or interested in the Government's budget results; and individuals and businesses whose operations depend upon or are related to the Government's financial operations.

### **DISCLOSURE STATEMENT**

This statement summarizes the financial activities of the Federal Government and off-budget Federal entities conducted in accordance with the Budget of the U.S. Government, i.e., receipts and outlays of funds, the surplus or deficit, and the means of financing the deficit or disposing of the surplus. Information is presented on a modified cash basis; receipts are accounted for on the basis of collections; refunds of receipts are treated as deductions from gross receipts; revolving and management fund receipts, reimbursements and refunds of monies previously expended are treated as deductions from gross outlays; and interest on the public debt (public issues) is recognized on the accrual basis. Major information sources include accounting data reported by Federal entities, disbursing officers, and Federal Reserve banks.

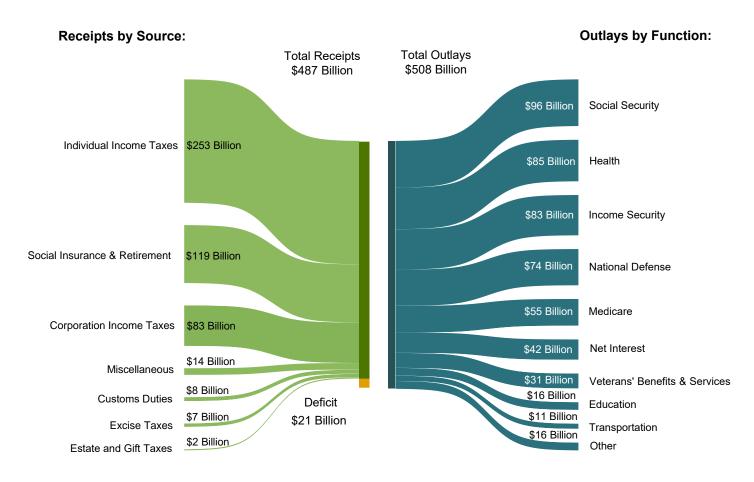
### TRIAD OF PUBLICATIONS

The *MTS* is part of a triad of Treasury financial reports. The *Daily Treasury Statement* is published each working day of the Federal Government. It provides data on the cash and debt operations of the Treasury based upon reporting of the Treasury account balances by Federal Reserve banks. The *MTS* is a report of Government receipts and outlays, based on agency reporting. The *Combined Statement of Receipts, Outlays, and Balances of the United States Government* is the official publication of the detailed receipts and outlays of the Government. It is published annually in accordance with legislative mandates given to the Secretary of the Treasury.

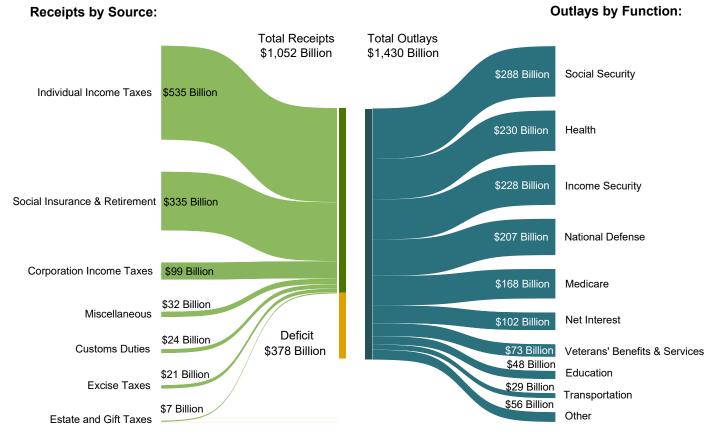
### DATA SOURCES AND INFORMATION

The Explanatory Notes section of this publication provides information concerning the flow of data into the *MTS* and sources of information relevant to the *MTS*.

### Figure 1. Receipts, Outlays, and Surplus/Deficit for December 2021



### Figure 2. Cumulative Receipts, Outlays, and Surplus/Deficit through Fiscal Year 2022



4

### Table 1. Summary of Receipts, Outlays, and the Deficit/Surplus of the U.S. Government, Fiscal Years 2021 and 2022, by Month

[\$ millions]											
Period	Receipts	Outlays	Deficit/Surplus (-)								
FY 2021											
October	237,697	521,768	284,071								
November	219,553	364,819	145,266								
December	346,119	489,682	143,562								
January	384,651	547,483	162,832								
February	248,314	559,236	310,922								
March	267,614	927,217	659,603								
April	439,186	664,766	225,579								
Мау	463,745	595,698	131,953								
June	449,199	623,359	174,161								
July	262,000	564,050	302,050								
August	268,378	439,013	170,635								
September	459,523	<sup>1</sup> 524,442	64,919								
Year-to-Date	4,045,979	6,821,532	2,775,553								
FY 2022											
October	283,927	448,983	165,055								
November	281,208	472,543	191,335								
December	486,738	508,041	21,303								
Year-to-Date	1,051,873	1,429,567	377,694								

1 Outlays increased by \$3.3 billion due to additional reporting by the Department of Housing and Urban Development.

Note: Details may not add to totals due to rounding.

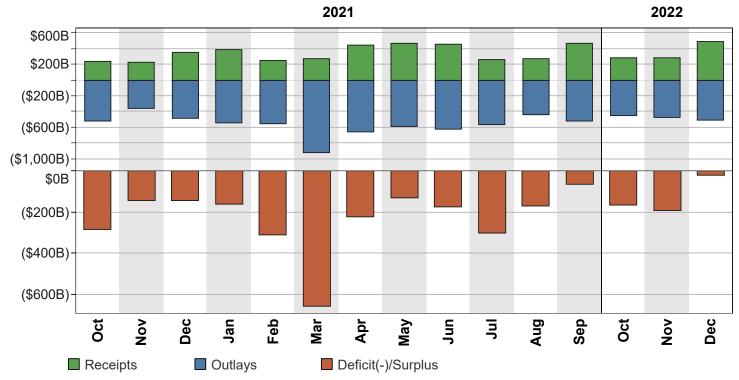
#### Table 2. Summary of Budget and Off-Budget Results and Financing of the U.S. Government, December 2021 and Other Periods

	[\$ mil	ions]			
Classification	This Month	Current Fiscal Year to Date	Budget Estimates Full Fiscal Year <sup>1</sup>	Comparable Prior Period Year to Date (2021)	Budget Estimates Next Fiscal Year (2023) <sup>1</sup>
Total On-Budget and Off-Budget Results:					
Total Receipts	486,738	1,051,873	4,174,197	803,369	4,641,026
On-Budget Receipts	400,609	817,397	3,141,598	576,987	3,569,434
Off-Budget Receipts	86,129	234,476	1,032,599	226,382	1,071,592
Total Outlays	508,041	1,429,567	6,011,148	1,376,268	6,012,960
On-Budget Outlays	447,088	1,191,821	4,930,558	1,126,214	4,870,518
Off-Budget Outlays	60,953	237,746	1,080,590	250,054	1,142,442
Total Surplus (+) or Deficit (-)	-21,303	-377,694	-1,836,951	-572,899	-1,371,934
On-Budget Surplus (+) or Deficit (-)	-46,480	-374,424	-1,788,960	-549,227	-1,301,084
Off-Budget Surplus (+) or Deficit (-)	+25,177	-3,270	-47,991	-23,672	-70,850
Total On-Budget and Off-Budget Financing	21,303	377,694	1,836,951	572,899	1,371,934
Means of Financing:					
Borrowing from the Public	498,339	862,453	2,098,073	613,930	1,418,298
Reduction of Operating Cash, Increase (-)	-192,955	-190,948		53,110	
By Other Means	-284,081	-293,811	-261,122	-94,140	-46,364

1 These estimates are based on the FY 2022 Budget, released by the Office of Management and Budget on May 28, 2021.

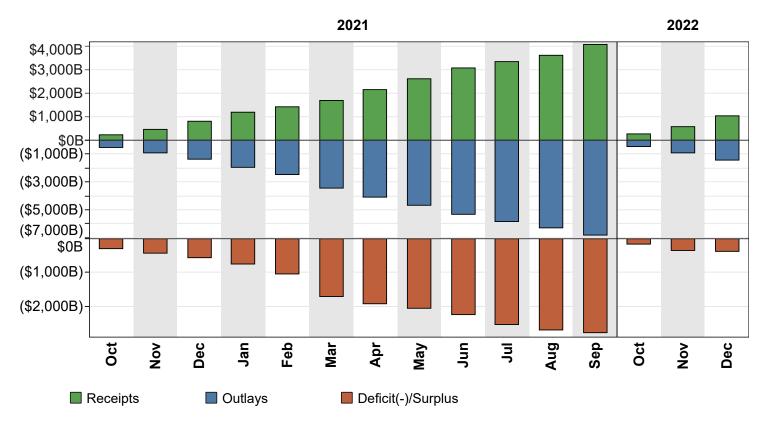
Note: Details may not add to totals due to rounding.

... No Transactions

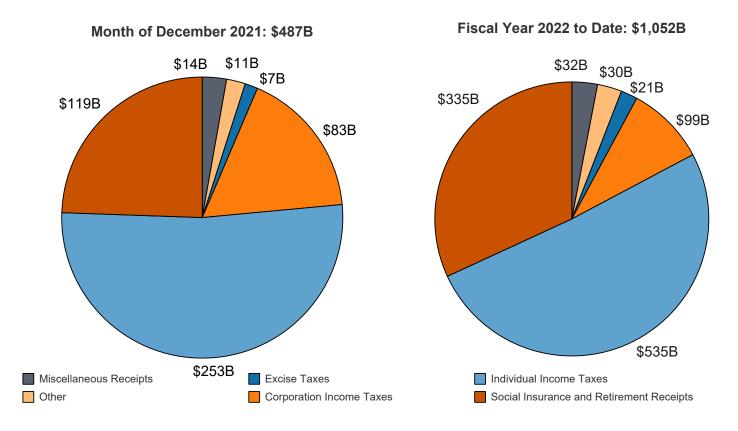


# Figure 3. Monthly Receipts, Outlays, and Budget Deficit/Surplus of the U.S. Government, Fiscal Years 2021 and 2022

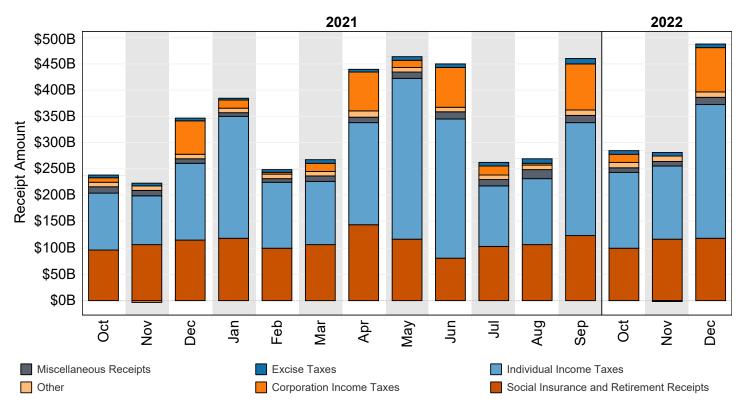
# Figure 4. Monthly Receipts, Outlays, and Budget Deficit/Surplus of the U.S. Government, Cumulative, Fiscal Years 2021 and 2022







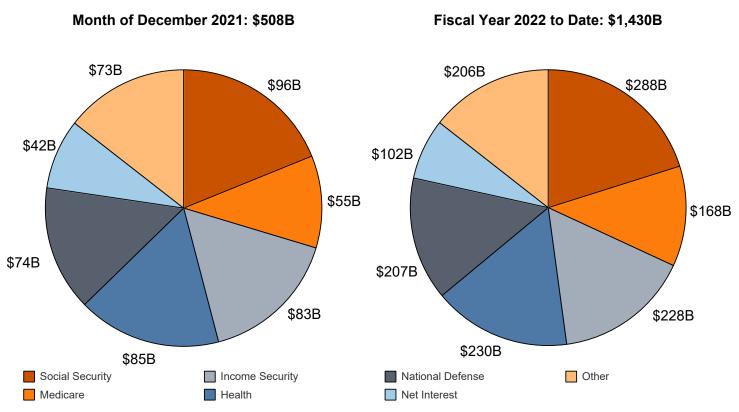




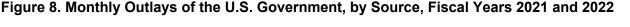
"Other" Includes: Customs Duties and Estate and Gift Taxes \*Disclaimer: Other category is subject to change due to negative balances held. Note: Details may not add to totals due to rounding

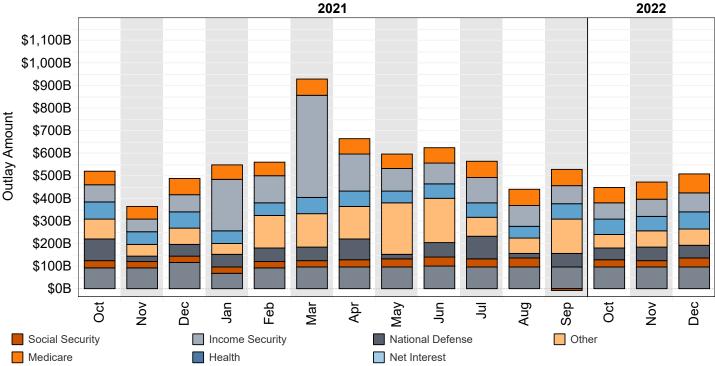
Source data: Table 9

7



<sup>\*</sup>Disclaimer: Other category is subject to change due to negative balances held.





"Other" Includes: Administration of Justice, Agriculture, Community and Regional Development, Education, Training, Employment, and Social Services, Energy, General Government, General Science, Space, and Technology, International Affairs, Natural Resources and Environment, Transportation, Undistributed Offsetting Receipts, Veterans' Benefits and Services. Note: Details may not add to totals due to rounding

### Table 3. Summary of Receipts and Outlays of the U.S. Government, December 2021 and Other Periods

[\$ millions]

	[\$ millions]			
Classification	This Month	Current Fiscal Year to Date	Comparable Prior Period Year to Date	Budget Estimates Full Fiscal Year <sup>1</sup>
Budget Receipts				
Individual Income Taxes	253,304	535,398	347,003	2,038,575
Corporation Income Taxes	83,285	98,671	68,880	370,985
Social Insurance and Retirement Receipts:				
Employment and General Retirement (Off-Budget)	86,129	234,476	226,382	1,032,599
Employment and General Retirement (On-Budget)	30,771	83,574	79,707	363,818
Unemployment Insurance	1,551	15,539	9,367	59,451
Other Retirement	485	1,619	1,465	6,145
Excise Taxes	7,155	20,515	15,682	84,277
Estate and Gift Taxes	2,353	6,615	6,199	20,781
Customs Duties	8,187	23,773	18,168	57,383
Aiscellaneous Receipts	13,519	31,694	30,515	140,183
Fotal Receipts	486,738	1,051,873	803,369	4,174,197
(On-Budget)	400,609	817,397	576,987	3,141,598
(Off-Budget)	86,129	234,476	226,382	1,032,599
Idget Outlays				.,
egislative Branch	427	1,483	1,388	6,130
Judicial Branch	647	2,199	2,150	9,250
Department of Agriculture	24,959	74,455	72,069	230,131
Department of Commerce	977	3,755	5,177	26,415
Department of DefenseMilitary Programs	70,927	197,226	195,059	729,445
Department of Education	12.947	39,159	21,481	202,398
Department of Energy	2,909	8,594	8,947	50,910
Department of Health and Human Services	134,867	389,573	356,639	1,662,192
•			27,641	76,122
Department of Homeland Security	6,950	21,368	,	
Department of Housing and Urban Development	3,651	12,725	11,658	64,950
Department of the Interior	1,307	3,825	3,768	21,079
Department of Justice	3,007	9,313	9,040	41,583
Department of Labor	5,706	13,280	79,632	109,039
Department of State	2,078	8,306	8,641	33,575
Department of Transportation	9,195	25,115	25,613	132,207
Department of the Treasury:		150.007	100.111	
Interest on Treasury Debt Securities (Gross)	97,969	152,937	132,444	480,403
Other	30,451	95,582	35,095	454,701
Department of Veterans Affairs	30,646	72,787	66,820	290,032
Corps of Engineers	915	2,376	2,554	10,770
Other Defense Civil Programs	9,222	21,154	22,773	72,009
Invironmental Protection Agency	990	2,535	2,186	22,219
executive Office of the President	32	114	111	544
General Services Administration	135	15	155	2,249
nternational Assistance Programs	-916	4,349	5,074	24,267
lational Aeronautics and Space Administration	2,232	6,329	6,214	24,332
lational Science Foundation	636	1,854	1,682	10,461
Office of Personnel Management	9,242	27,733	26,499	111,838
Small Business Administration	3,226	10,836	3,741	9,545
ocial Security Administration	105,260	306,748	321,748	1,268,754
ndependent Agencies	1,604	9,224	5,474	42,921
llowances				59,061
Indistributed Offsetting Receipts:				
Interest	-55,165	-49,330	-43,112	-124,570
Other	-8,990	-46,052	-42,092	-143,814
Fotal Outlays	508,041	1,429,567	1,376,268	6,011,148
(On-Budget)	447,088	1,191,821	1,126,214	4,930,558
(Off-Budget)	60,953	237,746	250,054	1,080,590
Surplus (+) or Deficit (-)	-21,303	-377,694	-572,899	-1,836,951
(On-Budget)	-46,480	-374,424	-549,227	-1,788,960
(Off-Budget)	+25,177	-3,270	-23,672	-47,991

1 These estimates are based on the FY 2022 Budget, released by the Office of Management and Budget on May 28, 2021.

Note: Details may not add to totals due to rounding. ... No Transactions

### Table 4. Receipts of the U.S. Government, December 2021 and Other Periods

		This Month		Current	Fiscal Year	to Date	Prior Fiscal Year to Date			
Classification	Gross Receipts	Refunds (Deduct)	Receipts	Gross Receipts	Refunds (Deduct)	Receipts	Gross Receipts	Refunds (Deduct)	Receipts	
Individual Income Taxes										
Withheld	<sup>1</sup> 233,750	1		491,756			307,106			
Presidential Election Campaign Fund	(**)			2			2			
Other	<sup>1</sup> 25,087	•		73,631			65,469			
Total Individual Income Taxes	258,838	5,534	253,304	565,389	29,991	535,398	372,577	25,574	347,0	
Corporation Income Taxes	87,339	4,054	83,285	113,009	14,339	98,671	87,837	18,957	68,8	
Social Insurance and Retirement Receipts:										
Employment and General Retirement: Federal Old-Age and Survivors Insurance Trust Fund:										
Federal Insurance Contributions Act Taxes	<sup>1</sup> 69,999		69,999	196,356		196,356	191,740	3,310	188,4	
Self-Employment Contributions Act Taxes	1568		568			1,023			9	
Adjustments Attributable to Prior Years-FICA	<sup>1</sup> 2,550		2,550	2,550		2,550	4,004		4,0	
Adjustments Attrbutable to Prior Years-SECA	<sup>1</sup> 492	!	492	492		492	46			
Total Federal Old-Age and Survivors Insurance Trust Fund	73,609		73,609	200,421		200,421	196,784	3,310	193,4	
Federal Disability Insurance Trust Fund:										
Federal Insurance Contributions Act Taxes	<sup>1</sup> 11,887	·	11,887	33,344		33,344	32,559	562	31,9	
Self-Employment Contributions Act Taxes	<sup>1</sup> 97		. 97			175				
Adjustments Attributable to Prior Years-FICA	<sup>1</sup> 426		426	426		426	729		7.	
Adjustments Attributable to Prior Years-SECA	<sup>1</sup> 110		110	110		110	13			
Total Federal Disability Insurance Trust Fund	12,520		12,520	34,055		34,055	33,470	562	32,9	
Federal Hospital Insurance Trust Fund:										
Federal Insurance Contributions Act Taxes	<sup>1</sup> 28,918		28,918	80,653		80,653	76,923		76,9	
Self-Employment Contributions Act Taxes	<sup>1</sup> 285		285			489				
Adjustments Attributable to Prior Years-FICA	<sup>1</sup> 861		861	861		861			1,2	
Adjustments Attributable to Prior Years-SECA	<sup>1</sup> 60		60	60		60				
Total Federal Hospital Insurance Trust Fund	30,125		30,125	82,064		82,064	78,706		78,7	
Railroad Retirement:		:								
Rail Pension and Supplemental Annuity	266	(**)	266	703	(**)	703	516	5	5	
Social Security Equivalent Account	379	. ,	379		(**)	808				
Total Employment and General Retirement	116,900		116,900	318,051	(**)	318,051	309,970	3,881	306,0	
		( )	,	0.0,001	( )	0.0,001	000,010		000,0	
Unemployment Insurance: Deposits by States	1,497		1,497	14,689		14,689	8,777		9.7	
Federal Unemployment Taxes	60	6	54			,		 26	8,7 5	
Railroad Unemployment Taxes	(**)		(**)	46		46			0	
Total Unemployment Insurance	1,557	6	1,551	15,552		15,539			9,3	
			1,001	10,002		10,000	5,000		5,0	
Other Retirement:	402		100	1 610		1 610	1 / 50		1.4	
Federal Employees' RetirementEmployee Share Non-Federal Employees Retirement	483 2		483 2			1,612 6			1,4	
Total Other Retirement	485		485	1,619		1,619			1,4	
Total Social Insurance and Retirement Receipts	118,942	6	118,936	335,222	14	335,208	320,827	3,907	316,9	
Excise Taxes:										
Miscellaneous Excise Taxes	2,139					8,017				
Airport and Airway Trust Fund	1,433		1,433							
Highway Trust Fund	3,809									
Black Lung Disability Trust Fund	30		30			72				
Total Excise Taxes	7,410		7,155			20,515				
Estate and Gift Taxes	2,367	14	2,353	6,764	149	6,615	6,452	252	6,1	
Customs Duties	8,633	447	8,187	25,448	1,675	23,773	20,348	2,180	18,1	
Miscellaneous Receipts:										
Deposit of Earnings, Federal Reserve System	11,918		11,918	26,714		26,714	23,054		23,0	
Universal Service Fund	749		749	2,201		2,201	2,114		2,1	
All Other	853	1	851	2,783	4	2,779	5,350	3	5,3	
Total Miscellaneous Receipts	13,520	1	13,519	31,697	4	31,694	30,517	3	30,5	
Total Receipts	497,049	10,311	486,738	1,098,683	46,809	1,051,873	854,896	51,526	803,3	
	410,920		400,609			817,397				
Total On-Budget										

1 In accordance with the Social Security Act as amended: Individual Income Taxes, Withheld have been decreased and Federal Insurance Contribution Act Taxes increased by \$3,838 million to correct estimates for the calendar year 2020. Individual Income Taxes, Other have been decreased and Self-Employment Contribution Act Taxes increased by \$662 million to correct estimates for calendar year 2019 and prior.

Note: Details may not add to totals due to rounding.

... No Transactions

(\*\*) Less than absolute value of \$500,000

<b>-</b>		This Month		Current	Fiscal Year	to Date	Prior	Date	
Classification	Gross Outlays	Applicable Receipts	Outlays	Gross Outlays	Applicable Receipts	Outlays	Gross Outlays	Applicable Receipts	Outlays
egislative Branch:									
Senate	80	(**)	80	266	1	266	259	) (**)	2
House of Representatives	147	(**)	146	417	· 1	416	393	5 1	3
Joint Items	2		2	6		6	6	;	
Capitol Police	40		40	133		133	123	۰	
Congressional Budget Office	4	·	4	16		16	15	i	
Architect of the Capitol	69	(**)	69	194	. (**)	194	211	(**)	2
Library of Congress	52	(**)	51	190	2	188	179	) 1	
Government Publishing Office	-17	·	-17	66		66	22	!	
Government Accountability Office	55		55	183		183	164	·	
United States Tax Court	4	·	4	14	·	14	14	·	
Other Legislative Branch Agencies	8		8	20		20	28		
Proprietary Receipts from the Public		16	-16		17	-17		. 17	
Intrabudgetary Transactions	-1		-1	-2		-2			
TotalLegislative Branch	443		427	1,503		1,483			
udicial Branch:						,			,
Supreme Court of the United States	g	1	9	31		21	30	۱	
Courts of Appeals, District Courts, and Other Judicial	8		9	31		31	30		
Services	635		635	2,089		2,089	2,045		2,
				2,069					
Other	97	-	97						
Proprietary Receipts from the Public									
Intrabudgetary Transactions	-90		-90				139		
TotalJudicial Branch	651	5	647	2,242	43	2,199	2,385	234	2,
epartment of Agriculture:									
Agricultural Research Service	127	·	127	410		410	387	,	;
National Institute of Food and Agriculture:									
Research and Education Activities	70		70	203		203	172	!	
Extension Activities	36		36	117	·	117	119		
Other	10		10	33		33	29	)	
Animal and Plant Health Inspection Service	111		111	360		360	352		:
Food Safety and Inspection Service	78		78	270		270	275	i	2
Agricultural Marketing Service	137	·	137	516		516	589		Į
Risk Management Agency:									
Administrative and Operating Expenses	5		5	18		18	15	i	
Federal Crop Insurance Corporation Fund	-1,402	-2,773	1,371	-1,040	-4,234	3,194	5,386	2,764	2,6
Farm Service Agency:								:	
Salaries and Expenses	42		42	225		225	289		:
USDA Supplemental Assistance				(**)		(**)			
Agricultural Disaster Relief Fund	(**)		(**)	(**)		(**)			
Commodity Credit Corporation	2,326		1,892	9,020					
Tobacco Trust Fund	(**)		(++)			(++)	,	,	
Agricultural Credit Insurance Fund									
6	65			121		04		,	
Other	8		8						
TotalFarm Service Agency	2,442	442	2,000	9,387	040	8,539	14,054	1,327	12,
Natural Resources Conservation Service:									
Conservation Operations	65		65	211		211	204	·	2
Farm Security and Rural Investment Programs	427	·	427	1,126		1,126	1,162	!	1,
Other	23		23	65		65	107	·	
Rural Development	-37	·	-37	14	·	14	24	·	
Rural Housing Service:									
Rural Housing Insurance Fund	93	35	58	178	95	82	163	106	
Rental Assistance Program	111		111	330		330	386	;	:
Other	20		20	53		53	47	·	
Rural Utilities Service:									
Rural Electrification and Telecommunications Fund	13	9	4	28	11	16	145	26	
Other	66								
	91		04			040			
Foreign Agricultural Service									
Food and Nutrition Service:			14 335	12 244		12 244	27 004		07
Foreign Agricultural Service Food and Nutrition Service: Supplemental Nutrition Assistance Program	14,335		14,335	42,244					
Food and Nutrition Service: Supplemental Nutrition Assistance Program Child Nutrition Programs			4 007	42,244 11,001		42,244 11,001	27,084 5,719		
Food and Nutrition Service: Supplemental Nutrition Assistance Program Child Nutrition Programs Special Supplemental Nutrition Program for Women,	14,335 4,337	·	4,337	11,001		11,001	5,719		5,
Food and Nutrition Service: Supplemental Nutrition Assistance Program Child Nutrition Programs	14,335	·		11,001	·····	11,001 1,363	5,719	· ·····	

		This Month		Current	Fiscal Year	to Date	Prior Fiscal Year to Date			
Classification	Gross Outlays	Applicable Receipts	Outlays	Gross Outlays	Applicable Receipts	Outlays	Gross Outlays	Applicable Receipts	Outlays	
Department of Agriculture: - Continued										
Forest Service:										
National Forest System	143		143	481			512		5	
Capital Improvement and Maintenance	16		16	52			92		9	
Wildland Fire Management	294		294	1,264			1,410		1,4	
Forest Service Permanent Appropriations	12		12	38			44		4	
Other	141		141	409			299		29	
TotalForest Service	605		605	2,245	•		2,357		2,3	
Other	422		417	1,352		,	15,480		,	
Proprietary Receipts from the Public	(**)	238	-238	(**)	489		(**)		-30	
Intrabudgetary Transactions	111		111	40		40	73			
TotalDepartment of Agriculture	22,922	-2,037	24,959	71,714	-2,740	74,455	76,687	4,618	72,0	
Department of Commerce:										
Economic Development Administration	83		83	222		222	178		1	
Bureau of the Census	158		158	490		490	1,429		1,42	
International Trade Administration	43		43	119		119	116		1	
National Oceanic and Atmospheric Administration	578	(**)	578	1,546	4	1,542	1,414	2	1,4	
National Institute of Standards and Technology	112		112	323		323	289		28	
National Telecommunications and Information Administration	17	· (**)	17	950	(**)	950	1,438	(**)	1,43	
Other	-16		-20	107	13	95	320		30	
Proprietary Receipts from the Public		-7	7		-13	13		-9		
Intrabudgetary Transactions	(**)		(**)	1		1	1			
Offsetting Governmental Receipts		(**)	(**)		1	-1		(**)	()	
TotalDepartment of Commerce	975	-2	977	3,759	4	3,755	5,185	8	5,1	
Department of DefenseMilitary Programs:										
Military Personnel:										
Department of the Army	6,371		6,371	19,076		19,076	20,231		20,23	
Department of the Navy	5,802		5,802	17,378		47.070	16,973		16,9	
Department of the Air Force	5,262		5,262	13,785		40 705	12,908		12,90	
Defense Agencies				10,569		10,569	9,845		9,84	
TotalMilitary Personnel	17,435		17,435	60,808		60,808	59,957		59,9	
Operation and Maintenance:	-									
Department of the Army	6,032		6,032	15,919		15,919	18,111		18,1 <sup>-</sup>	
Department of the Navy	5,632		5,632	16,093		40.000	16,552		16,5	
Department of the Air Force	5,674		5,674	15,605		45.005	15,754		15,7	
Defense Agencies	7,140		7,140	20,306		20,306	19,757		19,7	
TotalOperation and Maintenance	24,477		24,477	67,923		67,923	70,174		70,1	
International Reconstruction and Other Assistance:	,		,	- ,		- ,	- /		- /	
Department of the Army							(**)		(*	
							()		(	
Procurement:	2 002		2 002	6 670		6 670	C 077		C 0.	
Department of the Army	2,993		2,993	6,672			6,977		6,9	
Department of the Navy	6,654		6,654	15,806			15,134		15,13	
Department of the Air Force Defense Agencies	3,620		3,620	13,841			7,711		7,7	
	796		796	1,938			2,857		2,8	
TotalProcurement	14,062		14,062	38,257		38,257	32,679		32,6	
Research, Development, Test, and Evaluation:										
Department of the Army	4,441		4,441	4,933		4,933	3,768		3,70	
Department of the Navy	1,809		1,809	4,846			4,689		4,68	
Department of the Air Force	4,862		4,862	11,545			12,114		12,1	
Defense Agencies	2,291		2,291	5,971			6,074			
TotalResearch, Development, Test, and Evaluation	13,403		13,403	27,295		27,295	26,645		26,64	
Military Construction:										
Department of the Army	112		112	657		657	604		60	
Department of the Navy	371		371	860			621		62	
Department of the Air Force	134		134	408			561		50	
Defense Agencies	270		270	586		586	833		8	
TotalMilitary Construction	887		887	2,512		2,512	2,620		2,62	
Family Housing:										
Department of the Army	51		51	127	·	127	123		1:	
Department of the Navy	30		30	101		101	74	·	;	
	28		28	70		70	86		ţ	
Department of the Air Force	20									

•		[\$ millio	ns]						
		This Month	_	Curren	t Fiscal Year	to Date	Prior	Fiscal Year to	Date
Classification	Gross Outlays	Applicable Receipts	Outlays	Gross Outlays	Applicable Receipts	Outlays	Gross Outlays	Applicable Receipts	Outlays
Department of DefenseMilitary Programs: - Continued									
Department of the Navy	27	7	27	38	3	38	15	5	1
Defense Agencies:	21		27		,	00	10	·	
Working Capital Fund	531	1	531	13	3	13	2,741		2,74
Other	-89		-89			-38			-2
Allowances							(**)		(**
Trust Funds:							( )		<b>`</b>
Department of the Army	1	1	1	-5	5	-5	3	3	;
Department of the Navy	1	1	1	7	7	7	5	i	4
Department of the Air Force	(**)	)	(**)	(**)	)	(**)	(**)	)	(**
Defense Agencies	37		37			116			8
Proprietary Receipts from the Public:									
Department of the Army		142	142		310	310		205	20
Department of the Navy		. 6	-6		. 26	-26		20	2
Department of the Air Force		. 9	-9		. 20	-20		5	:
Defense Agencies		. 49	-49		. 224	-224		. 355	-35
Intrabudgetary Transactions:									
Department of the Army	(**)	)	(**)	-1	1	-1			:
Department of the Navy	-3	3	-3			-23			-8
Department of the Air Force	-15		-15						(
Defense Agencies	-18	3	-18	-27	7	-27	-13	3	-1:
Offsetting Governmental Receipts:									
Department of the Army								. (**)	(**
TotalDepartment of DefenseMilitary Programs	70,849	-77	70,927	197,186	6 -39	197,226	195,183	125	195,059
Department of Education:									
Office of Elementary and Secondary Education:									
Accelerating Achievement and Ensuring Equity	1,199	)	1,199	3,712	2	3,712	3,765	;	3,76
Impact Aid	78	3	78	293	3	293	313	3	313
Education Improvement Programs	469	ə	469	1,334	1	1,334	1,034	۰	1,034
Other	8,411	I	8,411	22,107	7	22,107	3,924	·	3,924
TotalOffice of Elementary and Secondary Education	10,157	7	10,157	27,445	5	27,445	9,036	;	9,036
Office of Innovation and Improvement	71	·	71	208	3	208	215	;	21
Office of English Language Acquisition	56	6	56	210	)	210	186	ii	186
Office of Special Education and Rehabilitative Services:									
Special Education	1,117	7	1,117	3,046	з	3,046	3,062	2	3,062
Rehabilitation Services and Disability Research	315	5	315	848	3	848	806	ii	806
Special Institutions for Persons with Disabilities	29		29	71	1	71	59	)	59
Office of Vocational and Adult Education	181	l <u></u>	181	481	l <u></u>	481	439		439
Office of Postsecondary Education:									
Higher Education	202	2	202	581	I	581	585	;	58
Other	(**)			43	3 1	42	49	) 2	48
TotalOffice of Postsecondary Education	201	1 (**)	201	624	1 1	624	635	5 2	633
Office of Federal Student Aid:									
Student Financial Assistance	795	5	795	4,565	5	4,565	4,962		4,962
Student Aid Administration	104	1	104	423	3	423	428	3	428
Federal Direct Student Loans				2,861	I	2,861	2,728	3	2,728
Federal Family Education Loans	-8	3	-8	-22	2	-22	-27	·	-27
Other	(**)	) (**)	(**)	15	5 1	14	35	5 (**)	3
TotalOffice of Federal Student Aid	890	) (**)	890	7,842	2 1	7,842	8,126	6 (**)	8,12
Institute of Education Sciences	45	5	45	125	5	125	133	3	133
Departmental Management	50		50			101	157		15
Other	11	I	11	36	3	36	163	3	163
Proprietary Receipts from the Public			-181			-1,941			-1,546
Intrabudgetary Transactions	7	7	7	1	1	1			1:
TotalDepartment of Education	13,129	9 182	12,947	41,102	2 1,943	39,159	23,029	1,548	21,48 <sup>,</sup>
Department of Energy:			,• //	,	.,		_3,010	.,	,.0
National Nuclear Security Administration:									
Naval Reactors	252	)	252	504	1	504	352	)	35
Weapons Activities	1,279		1,279			3,523			35.
Defense Nuclear Nonproliferation	1,279	<b>、</b>	1,279		<b>、</b>	100		<b>`</b>	3,12
Other	51		51			493			430
Environmental and Other Defense Activities:		I	51		o	113	109	,	10
Defense Environmental Cleanup	587	7	587	1,594	1	1,594	1,576		1,576
Defense Environmental Gleanup	567		567	1,592	+	1,594	1,576	)	1,570

		This Month		Current	Fiscal Year	to Date	Prior	Fiscal Year to	o Date	
Classification	Gross Outlays	Applicable Receipts	Outlays	Gross Outlays	Applicable Receipts	Outlays	Gross Outlays	Applicable Receipts	Outlays	
Department of Energy: - Continued										
Other Defense Activities	80		80	216		216	208		20	
Defense Nuclear Waste Disposal	(**)		(**)	(**)		(**)	(**)	)	(*	
Energy Programs:			<u> </u>	4.040		4 0 4 0	4 000		4.00	
Science Energy Supply	629 195		629 195	1,840 527		1,840 527	1,823 508		1,82 50	
Energy Efficiency and Renewable Energy	218		218	572		572	534		53	
Fossil Energy Research and Development	71		71	186		186	159		15	
Uranium Enrichment Decontamination and Decommissioning										
Fund	59		59	208		208	195	;	19	
Advanced Technology Vehicles Manufacturing Loan Program	1		1	1		1	1			
Title 17 Innovative Technology Loan Guarantee Program	4		4	11		11	7			
Other	136		117	384		335	367		34	
TotalEnergy Programs	1,312		1,293	3,729		3,680	3,594		3,57	
Power Marketing Administration	321 42		44	1,098 106		196 106	982 129		3 12	
Departmental Administration Proprietary Receipts from the Public	42	700	-736			-1,429	128		-21	
Intrabudgetary Transactions	-132		-132	-403		-403	-387		-38	
TotalDepartment of Energy	3,940		2,909	10,974		8,594	10,123		8,94	
Department of Health and Human Services:			2,000	10,014		0,004	10,120			
Food and Drug Administration	344	· 1	343	784	2	782	763	3 2	76	
Health Resources and Services Administration	1,443		1,443	3,979		3,979	3,727		3,72	
Indian Health Service	725		725	3,217		3,217	3,076		3,07	
Centers for Disease Control and Prevention	1,252		1,252	3,279		3,279	2,321		2,32	
National Institutes of Health	3,213		3,213	10,079		10,079	9,597	·	9,59	
Substance Abuse and Mental Health Services Administration	754		754	1,882		1,882	1,474		1,47	
Agency for Healthcare Research and Quality	27		27	77	·	77	81		8	
Centers for Medicare and Medicaid Services:										
Grants to States for Medicaid	49,606		49,606	137,268		137,268	123,491		123,49	
Payments to Health Care Trust Funds	41,655		41,655	104,020		104,020	104,672		104,67	
Children's Health Insurance Fund State Grants and Demonstrations	1,634 30		1,634 30	4,085 90		4,085 90	3,828 59		3,82 5	
Federal Hospital Insurance Trust Fund:			00	50		50				
Benefit Payments	36,364		36,364	88,738	l	88,738	84,348	3	84,34	
Administrative Expenses	311		30,304	875		875	759		75	
TotalFederal Hospital Insurance Trust Fund	36,675		36,675	89,613		89,613	85,107		85,10	
Health Care Fraud and Abuse Control	138		138	463		463	428		42	
Federal Supplementary Medical Insurance Trust Fund:	-									
Benefit Payments	40,231		40,231	108,491		108,491	98,867	·	98,86	
Administrative Expenses	380		380			1,078	884		88	
Medicare Prescription Drugs:										
Benefit Payments	5,474		5,474	20,567	·	20,567	26,005	<u> </u>	26,00	
TotalFederal Supplementary Medical Insurance Trust										
Fund	46,086		46,086	130,136		130,136	125,756		125,75	
Other	-20		-20	3,536		3,536	4,168		4,16	
TotalCenters for Medicare and Medicaid Services	175,804		175,804	469,211		469,211	447,509		447,50	
Administration for Children and Families:	-									
Temporary Assistance for Needy Families	1,066		1,066	3,604		3,604	4,122		4,12	
Contingency Fund	12		12	39		39	26	i	2	
Payments to States for Child Support Enforcement and Family Support Programs	273		273	808		808	661		66	
Low Income Home Energy Assistance	522		522			1,809	1,104		1,10	
Refugee and Entrant Assistance	650		650	1,803		1,802	485		48	
Child Care Entitlement to States Payments to States for the Child Care and Development	329		329	769		769	830		83	
	2,083		2,083	5,074		5,074	1,848	3	1,84	
Block Grant		·	124	309		309	381		38	
Block Grant Social Services Block Grant	124								0.00	
Block Grant Social Services Block Grant Children and Families Services Programs	124 1,233		1,233	3,424	·	3,424	3,321		3,32	
Block Grant Social Services Block Grant Children and Families Services Programs Payments to States for Foster Care and Adoption	1,233									
Block Grant Social Services Block Grant Children and Families Services Programs Payments to States for Foster Care and Adoption Assistance	1,233 765	······	765	2,288		2,288	2,328	3	3,32 2,32	
Block Grant Social Services Block Grant Children and Families Services Programs Payments to States for Foster Care and Adoption	1,233	· · · · · · · · · · · · · · · · · · ·		2,288 154				3 3		

		[\$ millio This Month	]	Curront	Fiscal Year	to Date	Prior Fiscal Year to Date			
Classification	Gross	Applicable		Gross	Applicable		Gross			
	Outlays	Receipts	Outlays	Outlays	Receipts	Outlays	Outlays	Applicable Receipts	Outlays	
Department of Health and Human Services: - Continued										
Departmental Management	13,789		13,789	,			17,490		17,49	
Other	165		165			360	375		37	
Proprietary Receipts from the Public		. 28,357	-28,357		. 51,965	-51,965		40,637	-40,63	
Intrabudgetary Transactions: Payments for Health Insurance for the Aged:										
Federal Supplementary Medical Insurance Trust Fund Payments for Tax and Other Credits:	-41,644	·	-41,644	-104,002	!	-104,002	-104,619		-104,61	
Federal Hospital Insurance Trust Fund	-13	3	-13	-22		-22	-58		-5	
Other	-27	·	-27	-531		-531	-391		-39	
TotalDepartment of Health and Human Services	163,224	28,358	134,867	441,540	51,967	389,573	397,278	40,639	356,63	
Department of Homeland Security:										
Departmental Management and Operations	183	3	183	510	)	510	488		48	
Citizenship and Immigration Services	324	۱	324	1,045		1,045	1,133		1,13	
United States Secret Service	252		252	700	)	700	652		65	
Transportation Security Administration	897		897	1,985	·	1,985	1,304		1,30	
Immigration and Customs Enforcement	760		760	,			2,166		2,16	
U.S. Customs and Border Protection	1,477		,			,	4,414		4,41	
United States Coast Guard	835		835	,		2,003	3,394		3,39	
National Protection and Programs Directorate	181		181	455		455	450		45	
Federal Emergency Management Agency:										
State and Local Programs	1		1	2		2				
Firefighter Assistance Grants	2		2			4	16		1	
Disaster Relief	2,677		2,677	8,946			14,769		14,76	
National Flood Insurance Fund	256 99		156		,	763	433		19	
Other TotalFederal Emergency Management Agency	3,034		99 2,934	307		307 10,022	345		34 15,32	
			· · ·			· · ·				
Science and Technology Domestic Nuclear Detection Office	78 19	<b>`</b>	78 19			195 77	177 88		17 8	
Other	46		46			132			13	
Proprietary Receipts from the Public	40	004	-224	132	000				-31	
Intrabudgetary Transactions	225		225			669	85		8	
Offsetting Governmental Receipts		4 007	-1,037		0.047	-2,947		4 0 5 0	-1,85	
TotalDepartment of Homeland Security	8,312		6,950			21,368	30,055		27,64	
Department of Housing and Urban Development:			-,	,		,	,		,-	
Public and Indian Housing Programs:										
Tenant Based Rental Assistance	2,137	·	2,137	6,308		6,308	6,247	·	6,24	
Housing Certificate Fund	1		1	2		2	14		1	
Public Housing Capital Fund	142	2	142	542	!	542	671		67	
Public Housing Operating Fund	502	2	502	1,614	·	1,614	1,432		1,43	
Revitalization of Severely Distressed Public Housing										
(Hope VI)	(**)	)	(**)	(**)		(**)	(**)		(*	
Native American Housing Block Grant	62		62	162		162	166		16	
Other	17		17			49	39		3	
TotalPublic and Indian Housing Programs	2,860	)	2,860	8,676	·	8,676	8,567		8,56	
Community Planning and Development:										
Housing Opportunities for Persons with AIDS	34		34			78			9	
Community Development Fund	657		657			1,733	1,467		1,46	
Home Investment Partnership Program	76		76			211	214		21	
Neighborhood Stabilization Program	1		1			4	2			
Homeless Assistance Grants Other	395 26		395 26			973 60	636 72		63 7	
	1,188		1,188			3,058				
TotalCommunity Planning and Development	1,100		1,100	3,038		3,058	2,482		2,48	
Housing Programs: Credit Accounts:										
orean Accounts.	12	)	12	34	l	34	28	1	2	
FHA-Mutual Mortgage Insurance Fund Program Account	12					-3,025	-3,237		-3,23	
FHA-Mutual Mortgage Insurance Fund, Program Account FHA-Mutual Mortgage Insurance Capital Reserve Account										
FHA-Mutual Mortgage Insurance Capital Reserve Account	-1,664	·	-1,664	0,020		0,020	0,201		-,	
FHA-Mutual Mortgage Insurance Capital Reserve Account FHA-Mutual Mortgage and Cooperative Housing Insurance	-1,664									
FHA-Mutual Mortgage Insurance Capital Reserve Account FHA-Mutual Mortgage and Cooperative Housing Insurance Fund, Liquidating Account		) 4	-4	1	5	-4	19	-2		
FHA-Mutual Mortgage Insurance Capital Reserve Account FHA-Mutual Mortgage and Cooperative Housing Insurance	-1,664 (**)	) 4	-4	1	5	-4	1	-2		
<ul> <li>FHA-Mutual Mortgage Insurance Capital Reserve Account</li> <li>FHA-Mutual Mortgage and Cooperative Housing Insurance</li> <li>Fund, Liquidating Account</li> <li>FHA-General and Special Risk Fund, Liquidating Account</li> </ul>	-1,664 (**)	) 4 7 84	-4 -76	1 18	5 135	-4 -117	1	-2 57	-3	

	This Month			Current Fiscal Year to Date			Prior	Date	
Classification	Gross Outlays	Applicable Receipts	Outlays	Gross Outlays	Applicable Receipts	Outlays	Gross Outlays	Applicable Receipts	Outlays
Department of Housing and Urban Development: - Continued				004		004	400		
Housing for the Elderly Housing for Persons with Disabilities	66		66 17	201 54		201 54	192 50		19
Other Assisted Housing Programs	4		4	13		40			
Other	4		- 3	11					
TotalHousing Programs	-389		-492	763		582			30
Government National Mortgage Association:									
Guarantees of Mortgage-Backed Securities	4	L (**)	4	18	s (**)	18	-16	6 (**)	-1
Management and Administration	162	. ,	162	529				( )	51
Other	15		15	52		50			4
Proprietary Receipts from the Public:								,	
FHA-General and Special Risk Fund		. 84	-84		. 181	-181		. 234	-23
Other		0			0			0	
Intrabudgetary Transactions	(**)		(**)	-1		-1			
Offsetting Governmental Receipts		1	-1		. 4	-4		. 4	
TotalDepartment of Housing and Urban Development	3,841	190	3,651	13,095	370	12,725	12,003	3 344	11,65
Department of the Interior:			-,	,		,	,		,
Land and Minerals Management:									
Bureau of Land Management:									
Management of Lands and Resources	103	3	103	323		323	295	5	29
Other	44		40	95			79		6
Bureau of Ocean Energy Management	10		10	34		34			3
Office of Surface Mining Reclamation and Enforcement	57		57	152		152			15
TotalLand and Minerals Management	213	a	209	604					
Water and Science:	-								
Bureau of Reclamation:									
Water and Related Resources	95		95	297	·	297	236	S	23
Other	43		27	111			156		
Central Utah Project	1		1	3		3	6	S	
United States Geological Survey	123	3	123	378		378	385	5	38
TotalWater and Science	262	2 16	246	789	30	759	782		64
Fish and Wildlife and Parks:		:							
United States Fish and Wildlife Service	304	l	304	906	;	906	809		80
National Park Service	318		318	953		952	882		88
TotalFish and Wildlife and Parks	622		622	1,859		1,858	1,690	)	1,69
Indian Affairs:		:			:				
Bureau of Indian Affairs and Bureau of Indian Education	296	·	296	660	)	660	445	5 (**)	44
TotalIndian Affairs	296		296	660		660	445		44
Departmental Offices:	-	:							
Mineral Leasing and Associated Payments	259	)	259	862		862	399	)	39
Other	29		29	79		79			5
Insular Affairs	18		18	131		404			11
Office of the Special Trustee for American Indians	ç		9	27		07			2
Department-Wide Programs	235		235	649		0.40	587		
TotalDepartmental Offices	550	)	550	1,748		1,748	1,175	5	1,17
Other	204		204	389					39
Proprietary Receipts from the Public		040			0.000			4 4	-1,02
Intrabudgetary Transactions	-3		-3						-10
TotalDepartment of the Interior	2,144		1,307	5,938			4,945		3,76
Department of Justice:	_,		.,	0,000	_,		.,•	.,	•,. •
General Administration	167	·	167	431		431	436	6	43
Legal Activities and U.S. Marshals:	107		107	101		401	-00	· ·····	
General Legal Activities	194	l	194	590	)	590	529	)	52
United States Attorneys	116		116	519		=			52
United States Marshals Service	108		108	373		070			37
Assets Forfeiture Fund	106		106	210					7
Other	243		243	625		005			60
Federal Bureau of Investigation	731		731	2,470		0.470			2,6
Drug Enforcement Administration	193		400	700		700			72
Bureau of Alcohol, Tobacco, Firearms, and Explosives	110		110	365					30
Federal Prison System	605			1,761					
Office of Justice Programs:						,			,-
State and Local Law Enforcement Assistance	92		92	321		321	164	1	1

		[\$ millio	ns]						
	This Month				t Fiscal Year	to Date	Prior Fiscal Year to Date		
n	Gross	Applicable	Outlays	Gross	Applicable	Outlays	Gross	Applicable	Outlay

		This Month		Current	t Fiscal Year	to Date	Prior	Fiscal Year t	o Date
Classification	Gross Outlays	Applicable Receipts	Outlays	Gross Outlays	Applicable Receipts	Outlays	Gross Outlays	Applicable Receipts	Outlays
Department of Justice: - Continued									
Community Oriented Policing Services	14		14	48		48	20	0	20
Crime Victims Fund	176		176	748		748	565	5	565
Other	77		77	209		209			
Other	62		62	263		263			233
Proprietary Receipts from the Public		252				-261	-495	-	
Intrabudgetary Transactions Offsetting Governmental Receipts	322	 53	322 -53	115		115 -161	-490		
TotalDepartment of Justice	3,315			9,748					
Department of Labor:	-,		-,	-,		-,	-,		-,
Employment and Training Administration:									
Training and Employment Services	277		277	790	)	790	780	0	780
Office of Job Corps	128		128	391		391	374		07.0
Community Service Employment for Older Americans	34		34	93	i	93	94	4	94
Federal Unemployment Benefits and Allowances	18		18	61		61	6	1	61
Federal Additional Unemployment Compensation Program-Recovery Act	532		532	2,740		2,740	8,119	9	8,119
State Unemployment Insurance and Employment Service									
Operations	89		89	164		164	-31	1	-31
Payments to the Unemployment Trust Fund				850		850			
Program Administration	13		13	30		30	15	5	15
Unemployment Trust Fund:									
Federal-State Unemployment Insurance:									
State Unemployment Benefits	2,585		2,585	8,520		8,520			
State Administrative Expenses	480		480	1,370		1,370			
Federal Administrative Expenses	67		67	152		152			
Other	(**)		(**)	66		66			
TotalUnemployment Trust Fund	3,132		3,132	10,107		10,107	71,439		
Other	23		23	33		33			160
TotalEmployment and Training Administration	4,245		4,245	15,260		15,260	146,778	B	146,778
Pension Benefit Guaranty Corporation Office of Workers' Compensation Programs:	619	37	582	1,833	3,944	-2,110	1,673	3 4,650	-2,978
Special Benefits	346		346	-521		-521	-533	3	-533
Energy Employees Occupational Illness Compensation Fund	140		140	384		384	422	2	422
Special Benefits for Disabled Coal Miners	13		13	12		12	18	в	18
Black Lung Disability Trust Fund	17		17	49		49			
Other	34		34	92		92			125
Wage and Hour Division	32		32	76		76			
Occupational Safety and Health Administration	47		47	133		133			149
Mine Safety and Health Administration Bureau of Labor Statistics	26 55		26 55	81 147		81 147	90 135	-	96 135
Departmental Management	10		10	147		407		0	400
Other	31		31	80		80			89
Proprietary Receipts from the Public		(**)	(**)			-1			
Intrabudgetary Transactions	130		130	-527		507			04.040
TotalDepartment of Labor	5,744			17,225				1	
Department of State:			-,	, -		-,	- , -		-,
Administration of Foreign Affairs:									
Diplomatic and Consular Programs	702		702	1,864		1,864	1,922	2	1,922
Educational and Cultural Exchange Programs	55		55	177		177			4.40
Embassy Security, Construction, and Maintenance	161		161	507	·	507	234	4	234
Foreign Service Retirement and Disability Fund	85		85	255	;	255	253	3	253
Other	564		564	1,504		1,504	1,462	2	1,462
TotalAdministration of Foreign Affairs	1,567		1,567	4,307		4,307	4,020		
International Organizations and Conferences	30		30	1,499		1,499	634	4	634
Global Health and Child Survival	544		544	2,166					
Migration and Refugee Assistance	333		333	752					
International Narcotics Control and Law Enforcement	72		72						
Other	57		57	169					
Proprietary Receipts from the Public		193				000		<b>^</b>	
	-332		-332	-232		-232	-36	<u> </u>	
Intrabudgetary Transactions	-				<b>.</b>			· · · -	
TotalDepartment of State	2,271	193	2,078	8,910	604	8,306	8,949	9 307	8,641

		This Month		Current	Fiscal Year	to Date	Prior	Fiscal Year to	o Date
Classification	Gross Outlays	Applicable Receipts	Outlays	Gross Outlays	Applicable Receipts	Outlays	Gross Outlays	Applicable Receipts	Outlays
epartment of Transportation: - Continued									
Federal Aviation Administration:									
Operations	-303	3	-303	213	·	213	94	·	
Airport and Airway Trust Fund:									
Grants-In-Aid for Airports	687	·	687	1,891		1,891	2,984	·	2,9
Facilities and Equipment	305	;	305	734		734	665		6
Research, Engineering, and Development	16	;	16	44		44	32		
Trust Fund Share of FAA Operations	1,201		1,201	2,651		2,651	2,603		2,6
TotalAirport and Airway Trust Fund	2,209	)	2,209	5,320		5,320	6,284		6,2
Other	388	3 5	382	586	10	575	14,032	14	14,0
TotalFederal Aviation Administration	2,294	5	2,289	6,119	10	6,109	20,410	14	20,3
Federal Highway Administration: Highway Trust Fund:			,			,			
Federal-Aid Highways	3,164	1	3,164	10,395		10,395	11,465		11,4
Other	(**)		(**)	2		2			
Other Programs	118,459		118,459	119,034		119,034	14,198		14,1
TotalFederal Highway Administration	121,624		121,624	129,431		129,431	25,663		25,6
				,					
Federal Motor Carrier Safety Administration	60		60	147		147			
National Highway Traffic Safety Administration	129		129	330	·	330	340		
Federal Railroad Administration:									
Other	26		26	102		102			
TotalFederal Railroad Administration	26	<u> </u>	26	102		102	478		
Federal Transit Administration:									
Formula Grants				(**)		(**)	1		
Capital Investment Grants	317	·	317	509		509	390		
Transit Formula Grants	684	۰	684	1,559		1,559	1,855		1,
Other	1,863	3	1,863	4,229		4,229	3,361		3,
TotalFederal Transit Administration	2,864	·	2,864	6,297		6,297	5,606		5,
Maritime Administration	43	3 1	43	112	. 1	111	155	(**)	
Other	44	l (**)	44	139	7	132	135	8	
Proprietary Receipts from the Public Intrabudgetary Transactions:		. 6	-6		. 15	-15		14	
Payment from the General Fund, Highway Trust Fund	-118,000	)	-118,000	-118,000		-118,000	-13,600		-13,6
Other	(**)	)	(**)	(**)		(**)	-14,001		-14,0
Offsetting Governmental Receipts		. (**)	(**)		. 1	-1		(**)	
TotalDepartment of Transportation	9,207	/ 12	9,195	25,149	34	25,115	25,650	37	25,6
epartment of the Treasury:	-								
Departmental Offices:									
Exchange Stabilization Fund	7	<b>'</b> 1	6	14	4	10	29	2	
Housing and Economic Recovery Programs	(**)	)	(**)	(**)		(**)	(**)		
Troubled Asset Relief Program	-3	3	-3	27	·		116		
ESF - Economic Stabilization Program	(**)	)	(**)	1		1	81		
Air Carrier Worker Support	ç	)	9	15	i	15	53		
Coronavirus Relief Fund	38	3	38	2,295	·	2,295			
Emergency Capital Investment Program	11		11	57	·	57			
Emergency Rental Assistance	287	·	287	3,594		3,594			
Transportation Services	-1		-1	682		682			
Other	2,805	;	2,805	3,825	·	3,825	532		4
Bureau of the Fiscal Service:	-								
Payment to the Resolution Funding Corporation				244	·	244	479		
Financial Agent Services	76	;	76	249		249	221		:
Claims, Judgements, and Relief Acts	173	3	173	481		481	6,082		6,
Other	1,365	5 (**)	1,365	1,485	. (**)	1,484	355	(**)	:
TotalBureau of the Fiscal Service	1,613	3 (**)	1,613	2,458	(**)	2,458	7,136	(**)	7,
Federal Financing Bank Alcohol and Tobacco Tax and Trade Bureau:	25	j	25	-134		-134	-396		-:
Salaries and Expenses	10	)	10	35	;	35	32		
Internal Revenue Collections for Puerto Rico	36		36			119			
Bureau of Engraving and Printing	-83		-83	-124		-124			
United States Mint	439			1,021		-218			
		0.0	.20	,,,,,,,,,,,,,,,,,,,,,,,,,,,,,,,,,,,,,,,	.,250	2.0	.,	.,200	
Internal Revenue Servico:									
Internal Revenue Service: Taxpayer Services	220	)	220	783		783	821		

		This Month		Curren	t Fiscal Year	to Date	Prior	Fiscal Year to	Date
Classification	Gross Outlays	Applicable Receipts	Outlays	Gross Outlays	Applicable Receipts	Outlays	Gross Outlays	Applicable Receipts	Outlays
Department of the Treasury: - Continued	•								
Operations Support	446	i	446	1,295	;	1,295	1,233	3	1,23
Build America Bond Payments, Recovery Act	165	i	165	775	i	775	1,056	i	1,05
Refundable Premium Tax Credits and Cost Sharing Reductions	9,177	,	9,177	21,317	,	21,317	13,480	)	13,48
Payment Where Earned Income Credit Exceeds Liability for	-,		-,	,		,	,		,
Tax	117		117	1,153					1,3
Payment Where Child Tax Credit Exceeds Liability for Tax Payment Where American Opportunity Tax Credit Exceeds	16,024	•	16,024	47,812	2	47,812	699	)	6
Liability for Tax	6		6						:
Refunding Internal Revenue Collections, Interest	177		177	629					9
Other	<sup>1</sup> 63		632			-, -			7,7
TotalInternal Revenue Service	27,371		27,370	85,441		,		. ,	28,7
Comptroller of the Currency	8	Z	/9	307	17	290	212	2 13	Z
Interest on the Public Debt: Interest on Treasury Debt Securities (Gross):									
Public Issues (Accrual Basis)	39,498	3	39,498	97,922		97,922	86,734	ł	86,73
Special Issues (Cash Basis)	58,471		58,471	55,015		55.045			45,7
TotalInterest on Treasury Debt Securities (Gross)	97,969		97,969			450.007	132,444		132,4
TotalInterest on the Public Debt	97,969	)	97,969	152,937	·	152,937	132,444	l	132,44
Other	13	3	13	42		42	34	l	
Proprietary Receipts from the Public		4 570	-1,573		0.044			0.40	-84
Intrabudgetary Transactions	-319	)	-319	-624	۰	-624	-693	3	-69
TotalDepartment of the Treasury	130,310	1,890	128,420	251,989	3,470	248,519	169,700	2,160	167,54
Department of Veterans Affairs:									
Joint DOD-VA Medical Facility Demonstration Fund	42	2	42	128	3	128	113	3	1
Veterans Health Administration:									
Veterans Choice Fund, Veterans Health Administration	(**)		(**)	(**)		. ,	3		
Medical Services	7,476		7,476						20,5
Medical Support and Compliance	620	,	620		<b>`</b>	4 740	2,033		2,03
Medical Facilities Other	558 127		558 92				1,630 329		1,63 22
			52			201	523		
Benefits Programs: Public Enterprise Funds:									
Housing Accounts	(**)	) (**)	(**)	(**)	) 1	-1	(**)	) 2	
Other	81		-9				44		-48
Compensation and Pensions	19,747	·	19,747	39,439	)		36,420	)	36,42
Readjustment Benefits	1,254	۰۰۰۰۰ I	1,254	3,531		3,531	3,726	3	3,72
Veterans Housing Benefit Program Fund	3	3	8	8	3	8			
Insurance Funds:									
National Service Life	42		42						1:
Veterans Special Life Other	15		-4 13		,	07		<b>`</b>	2
TotalBenefits Programs	21,159		21,050	43,377					39,8
Departmental Administration:			,	,			,		
Construction	113	3	113	352	2	352	294	ł	29
Information Technology Systems	355		355						1,2
General Operating Expenses	449		449						1,2
Other	326	i	326	1,025	;	1,025	922	2	92
Proprietary Receipts from the Public:									
National Service Life			-1						
Other			-417			00			-1,3
Intrabudgetary Transactions	-16		-16						
TotalDepartment of Veterans Affairs	31,209	562	30,646	74,399	1,612	72,787	68,828	3 2,008	66,8
Corps of Engineers:	000	)	000	607	,	607	000	2	~
Construction	269 329		269 329						90 1,00
Operation and Maintenance Flood Control and Coastal Emergencies	328		329			400			1,0
Rivers and Harbors Contributed Funds	44		44			00			1:
Other	319		319						6
Proprietary Receipts from the Public		E0	-53		444			040	
Intrabudgetary Transactions	(**)		(**)	(**)		(++)	(**)		(
	968	53	915	2,490	114	2,376			

Classification Other Defense Civil Programs:	Gross Outlays	Applicable							
Other Defense Civil Programs:	-	Receipts	Outlays	Gross Outlays	Applicable Receipts	Outlays	Gross Outlays	Applicable Receipts	Outlays
	•								
Military Retirement:									
Payment to Military Retirement Fund				114,463		114,463	98,106		98,10
Military Retirement Fund	10,401		10,401	20,969		20,969	,		20,42
Retiree Health Care:	-, -		-, -	- ,		-,	-, -		- ,
Payment to Department of Defense Medicare-Eligible									
Retiree Health Care Fund				7,503		7,503	6,983		6,98
Department of Defense Medicare-Eligible Retiree Health									
Care Fund	823		823	2,861		2,861	2,767	,	2,70
Educational Benefits	17		17	50		50	51		ļ
Other	23		23	75		75	89	)	8
Proprietary Receipts from the Public		2	-2		12	-12		. 7	
Intrabudgetary Transactions	-2,041		-2,041	-124,755		-124,755	-105,646		-105,64
TotalOther Defense Civil Programs	9,224	2	9,222	21,166	12	21,154	22,780	7	22,7
Environmental Protection Agency:									
Science and Technology	47	·	47	178		178	179	)	17
Environmental Programs and Management	202		202	679		679			0
State and Tribal Assistance Grants	606		606	1,322		1,322			1,00
Payment to the Hazardous Substance Superfund	3,686		3,686	3,889		3,889			2
Hazardous Substance Superfund	115		115	367		367			0
Other	39		32			16			
Proprietary Receipts from the Public		00			00			40	
Intrabudgetary Transactions	-3,677		-3,677	-3.842		-3,842			-2
Offsetting Governmental Receipts	0,017	0		,	0				
TotalEnvironmental Protection Agency	1,019			2,618					
				2,010		2,000	2,210		
Executive Office of the President:	F		F	4.0		10	4.5		
The White House	5		5			18			
Office of Management and Budget	8		8	30		30			2
Unanticipated Needs	1		1	7		7			
Other	18		18	59		59			(
Proprietary Receipts from the Public	(**)		(**)	(**)	. ,	(**)	(**)		(*
Intrabudgetary Transactions	(**)		(**) 32	(**) 114		(**) 114	(**)		(* 1*
TotalExecutive Office of the President		(**)	52	114	(**)	114		(**)	
General Services Administration:									
Real Property Activities	-41		-41	-135		-135			
Supply and Technology Activities	124		124	113		113			1(
General Activities	34		34	78					
Proprietary Receipts from the Public									-2
Intrabudgetary Transactions	2		2			2			
TotalGeneral Services Administration	119	-16	135	58	43	15	183	28	1:
nternational Assistance Programs:									
Millennium Challenge Corporation	87		87	181		181	171		17
International Security Assistance:									
Foreign Military Financing Program	142		142	1,982		1,982	1,260		1,26
Economic Support Fund	537		537	1,315					
Other	51		51	238		238			
TotalInternational Security Assistance	730		730	3,535		3,535			2,3
Multilateral Assistance:							2,012		
Contribution to the International Development									
Association							216		2
Other									
TotalMultilateral Assistance	3		3			7			12
			3	/		/	343	·	34
Agency for International Development:									
Development Assistance Program	206		206	619		619			5
Assistance for Europe, Eurasia and Central Asia	60		60	180		180			15
International Disaster Assistance	295		295	1,173		1,173			1,29
	120		120	353					
Operating Expenses	20		20	92	( )	92		. ,	
Other	20				6	-6		4.4	
		( )	(**)		6			. 14	
Other	5		5	-4		-4	-1		
Other Proprietary Receipts from the Public						-4	-1		
Other Proprietary Receipts from the Public Intrabudgetary Transactions	5		5	-4		-4	-1		
Other Proprietary Receipts from the Public Intrabudgetary Transactions TotalAgency for International Development	5	(**)	5	-4	6	-4	-1		

		[\$ millio This Month	-	Curren	Fiscal Year	to Date	Prior	Fiscal Year to	Date
Classification	Gross Outlays	Applicable Receipts	Outlays	Gross Outlays	Applicable Receipts	Outlays	Gross Outlays	Applicable Receipts	Outlays
nternational Assistance Programs: - Continued	I						L		
Peace Corps	25	5 (**)	25	78	s (**)	78	82	. (**)	8
Proprietary Receipts		(**)	(**)		(**)	(**)		(**)	(*
Military Sales Program:						,			
Foreign Military Sales Trust Fund	3,400	)	3,400	8,802	!	8,802	9,359		9,35
Other	14	1 1	12	39	12	28	-51	18	-6
Proprietary Receipts from the Public		. 5,893	-5,893		. 10,701	-10,701		9,520	-9,52
Other	50	) 35	15	114	103	11	100	168	-6
TotalInternational Assistance Programs	5,014	4 5,930	-916	15,171	10,822	4,349	14,795	9,721	5,07
National Aeronautics and Space Administration:				· · ·		· · ·	· · · · · · · · · · · · · · · · · · ·		· · ·
Science	573	3	573	1,746	i	1,746	1,723		1,72
Aeronautics	96		96			228			20
Exploration	683		683	2,031		2,031	1,654		1,65
Cross Agency Support	262	2	262	761		761	859	)	85
Space Operations	440	)	440	1,106		1,106	1,355		1,35
Other	177	7	177	458	i	458	417	·	41
Proprietary Receipts from the Public		( )	(**)		. ,	(**)			-
Intrabudgetary Transactions	(**)		(**)	(**)		(**)	(**)		(*
TotalNational Aeronautics and Space Administration	2,232	2 (**)	2,232	6,329	(**)	6,329	6,215	1	6,21
National Science Foundation:									
Research and Related Activities	485	5	485	1,436	i	1,436	1,316	i	1,31
Education and Human Resources	60	)	60	219	)	219	215	;	21
Other	42	2	42	152		152	151		15
Proprietary Receipts from the Public		48	48		-47	47	•••••	. (**)	(**
TotalNational Science Foundation	587	7 -48	636	1,807	-47	1,854	1,682	: (**)	1,68
Office of Personnel Management:									
Government Payment for Annuitants, Employees Health and									
Life Insurance Benefits	1,123	3	1,123	3,427	·	3,427	3,339		3,33
Postal Service Retiree Health Benefits Fund	342	2	342	1,025		1,025	987	·	98
Civil Service Retirement and Disability Fund	7,586	3	7,586	23,145		23,145	22,807	·	22,80
Employees Life Insurance Fund	340	) 309	31	988	1,000	-12	874	999	-12
Employees and Retired Employees Health Benefits Fund	5,412		604	,		448	,		-5
Other	26		26	178		178	79		7
Proprietary Receipts from the Public		. (**)	(**)		. (**)	(**)		. (**)	(*)
Intrabudgetary Transactions:									
Postal Service Contributions	-468	3	-468	-468		-468	-524	·	-52
Civil Service Retirement and Disability Fund:									
Other	-3		-3			-10			-1
TotalOffice of Personnel Management	14,359	5,117	9,242	44,079	16,346	27,733	42,521	16,023	26,49
Small Business Administration:									
Salaries and Expenses	56		56			-155			56
Business Loans Program	136	. ,	136			9			2,50
Disaster Loans Program	1,849	. ,	1,849		. ,	5,772		. ,	62
Other	1,363		1,362						
Proprietary Receipts from the Public						-134			
Intrabudgetary Transactions TotalSmall Business Administration	-1		-1			-7	. ,		(**
	3,403	3 177	3,226	11,005	169	10,836	3,745	4	3,74
Social Security Administration:									
Payments to Social Security Trust Funds	23		23			12,993			10,20
Supplemental Security Income Program	9,588	3	9,588	19,411		19,411	19,603		19,60
Federal Old-Age and Survivors Insurance Trust Fund (Off-Budget):									
Benefit Payments	83,718		83,718			251,581			259,86
Administrative Expenses	444	<u> </u>	444	1,146		1,146	811		81
TotalFederal Old-Age and Survivors Insurance Trust Fund (Off-Budget)	84,162	2	84,162	252,728		252,728	260,672		260,67
Federal Disability Insurance Trust Fund (Off-Budget):									
Benefit Payments	11,441	I	11,441	34,417	·	34,417	41,210		41,21
Administrative Expenses	232		232			676			72
TotalFederal Disability Insurance Trust Fund									
(Off-Budget)	11,673	3	11,673	35,093		35,093	41,939		41,93
Other	24	1	24	59		59	63		6

Proprietary Receipts from the Public:

		This Month		Curren	t Fiscal Year	to Date	Prior	Fiscal Year to	o Date
Classification	Gross Outlays	Applicable Receipts	Outlays	Gross Outlays	Applicable Receipts	Outlays	Gross Outlays	Applicable Receipts	Outlays
Social Security Administration: - Continued									
On-Budget		. 185	-185		. 539	-539		. 519	-5
Off-Budget		. 2	-2		. 5	-5		. 11	-*
Intrabudgetary Transactions:									
Off-Budget <sup>3</sup>	-22	2	-22	-12,993	3	-12,993	-10,205	5	-10,20
TotalSocial Security Administration	105,447	7 187	105,260	307,292	2 544	306,748	322,277	7 530	321,74
ndependent Agencies									
Broadcasting Board of Governors	60		60			174			17
Bureau of Consumer Financial Protection	31		31	133		133			19
Corporation for National and Community Service	74	1 (**)	74	238	3 1	237	220	) (**)	22
Corporation for Public Broadcasting				465	5	465	445		44
District of Columbia:									
Courts	24	۰۱	24	87	·	87	77	7	7
General and Special Payments	45	5 (**)	45	149	) 21	128	17(	) 22	14
Equal Employment Opportunity Commission	40	) (**)	40	122	2 (**)	121	112	2 (**)	11
Export-Import Bank of the United States	3		3	15		15	14		1
Federal Communications Commission:									
Universal Service Fund	659	)	659	2,165	5	2,165	2,153	3	2,15
Other	501	3	498	1,258	3 9	1,249	578	3 7	57
Federal Deposit Insurance Corporation:									
Deposit Insurance Fund	-1,682	2	-1,682	-2,170	)	-2,170	-1,480	)	-1,48
FSLIC Resolution Fund	(**)	) (**)	(**)	(**)	) (**)	(**)	(**	) (**)	(*
TotalFederal Deposit Insurance Corporation	-1,682	2 (**)	-1,682	-2,170	) (**)	-2,170	-1,480		-1,48
Federal Drug Control Programs	22	2	22	89	)	89	118	3	11
Federal Housing Finance Agency	33		33	91			86		ε
Institute of Museum and Library Services	40	)	40	98	3 (**)	98	64	4 (**)	6
Intelligence Community Management Account	59	)	59	134		134	129		12
Legal Services Corporation	40	)	40	121	I	121	87	7	8
National Archives and Records Administration	43	3 4	39	122	2 6	116	116	6 3	11
National Credit Union Administration	28	3 26	2	89	9 1,119	-1,031	1,387	7 2,073	-68
National Endowment for the Arts	15	5 (**)	15	56	6 2	54	50	) (**)	5
National Endowment for the Humanities	15	5	15	55	5 (**)	54	45	5 (**)	4
National Labor Relations Board	21	(**)	21	75	5 (**)	75	72	2 (**)	7
Nuclear Regulatory Commission	68	3 4	64	223	3 182	42	222	2 188	3
Postal Service:									
Off-Budget:									
Public Enterprise Funds	7,807		40						
Other	56	<u> </u>	56	103	3	103	58	<u> </u>	5
Railroad Retirement Board:									
Federal Windfall Subsidy	1		1	3				3	
Federal Payments to the Railroad Retirement Accounts	1		1	205	5	205	177	7	17
Railroad Unemployment Insurance Trust Fund:									
Benefit Payments	11		11						5
Transfer To Administrative Funds	1		1			4			
Other	(**	)	(**)	(**)	)	(**)	,	1	
Rail Industry Pension Fund:		-							
Benefit Payments	465		465						1,40
OASDI Certifications	(**	•	(**)			(**)			1
Transfer to Administrative Funds	7		7						
Other	(**)	)	(**)	(**)	)	(**)	(**	)	(*
National Railroad Retirement Investment Trust:									
Administrative Expenses	12		12	21		21	11	l	1
Transfers to the Railroad Retirement Trust Funds from		-	055	0.57	-	055	4.000	<b>,</b>	4.00
the National Railroad Retirement Investment Trust	255	)	255	255	)	255	1,208	3	1,20
Railroad Social Security Equivalent Benefit Account:	000	)	600	4.07	1	4 074	4.00	1	4.00
Benefit Payments	623	•	623					•	1,93
Transfer To Administrative Funds	2		2			6		-	
Other	-1		-1		00			4 0 0 -	
Proprietary Receipts from the Public		261	261		33	33		. 1,667	-1,66
Intrabudgetary Transactions:	05/		050	400		400	4 000		4 04
Other Total Deilrood Datirement Deard	-256		-256			-460			-1,38
TotalRailroad Retirement Board	1,122	· · · · · ·	1,383			· · · ·		·	1,79
Securities and Exchange Commission	173	3 (**)	173	647	7 (**)	647	697	7 (**)	6

		[\$ millio	ns]						
		This Month		Current	Fiscal Year	to Date	Prior	Fiscal Year to	o Date
Classification	Gross Outlays	Applicable Receipts	Outlays	Gross Outlays	Applicable Receipts	Outlays	Gross Outlays	Applicable Receipts	Outlays
Independent Agencies - Continued			I						
Smithsonian Institution	108		108	315		315	310		310
Tennessee Valley Authority	3,262	. ,	-540	10,246	. ,	197	10,658	. ,	55
Other	306	26	281	1,010	111	899	96	5 35	931
TotalIndependent Agencies	12,976	11,371	1,604	42,285	33,061	9,224	41,898	3 36,424	5,474
Undistributed Offsetting Receipts:									
Other Interest	(**)		(**)	(**)		(**)	(**	) (**)	(**)
Employer Share, Employee Retirement:									
Department of Health and Human Services:									
Federal Hospital Insurance Trust Fund:									
Federal Employer Contributions	-377		-377	-1,131		-1,131	-1,074	4	-1,074
Postal Service Employer Contributions	-48		-48	-146		-146	-16	5	-165
Department of State:									
Foreign Service Retirement and Disability Fund	-43		-43	-104	·	-104	-102	2	-102
Other Defense Civil Programs:									
Military Retirement Fund	-2,702		-2,702	-16,995		-16,995	-15,958	3	-15,958
Department of Defense Medicare-Eligible Retiree Health									
Care Fund				-9,609		-9,609	-8,622	2	-8,622
Office of Personnel Management:									
Civil Service Retirement and Disability Fund	-3,640		-3,640	-11,887	••••••	-11,887	-10,919	9	-10,919
Social Security Administration:									
Federal Old-Age and Survivors Insurance Trust Fund:	4 070		4 070			4 4 4 0	0.044	2	0.040
Federal Employer Contributions	-1,373		-1,373	-4,119		-4,119	-3,910	)	-3,910
Federal Disability Insurance Trust Fund: Federal Employer Contributions	-233		-233	-699	1	-699	-664	1	-664
Other	(**)		(**)	(**)		-099	-00-		(**)
TotalEmployer Share, Employee Retirement	-8,416		-8,416	-44,690		-44,690	-41,41		-41,415
Interest Received by Trust Funds:			0,110						
Judicial Branch:									
Judicial Survivors Annuity Fund	(**)		(**)	-5		-5	-{	5	-5
Department of Health and Human Services:	()	•••••	()	-0	• •••••	-0	-		-0
Federal Hospital Insurance Trust Fund	-1,239		-1,239	-1,294	·	-1,294	-1,164	4	-1,164
Federal Supplementary Medical Insurance Trust Fund	-1,350		-1,350	-1,399		-1,399	-778		-778
Department of Homeland Security:	1,000		1,000	1,000		1,000			
Oil Spill Liability Trust Fund	-7		-7	-21		-21	-18	3	-18
Other	-3		-3	-7	·	-7	-(	9	-9
Department of Labor:									
Unemployment Trust Fund	-434		-434	-441		-441	-628	3	-628
Department of State:									
Foreign Service Retirement and Disability Fund	-226		-226	-226		-226	-239	э	-239
Department of Transportation:									
Airport and Airway Trust Fund	-74		-74	-94	·	-94	-106	б	-106
Department of Veterans Affairs:									
National Service Life Insurance Fund	-20		-20	-21			-32		-32
United States Government Life Insurance Fund	(**)		(**)	(**)			(**		
Corps of Engineers	-10		-10	-8		-8	-30	)	-30
Other Defense Civil Programs:	7.040		7.040	4 000		4 000	0.000	<b>`</b>	0.000
Military Retirement Fund	-7,316		-7,316	-1,006			8,339		0
Educational Benefits Fund	-4		-4			-7	-(		
Armed Forces Retirement Home Environmental Protection Agency	(**) (**)		(**) (**)	(**)		(**)	(** (**		(**) (**)
Office of Personnel Management:	()		()	(**)		(**)	(	)	()
Civil Service Retirement and Disability Fund	-11,124		-11,124	-11,150		-11,150	-11,64 <sup>-</sup>	1	-11,641
Social Security Administration:	11,124		11,124	11,100		11,130	11,04	I	1,041
Federal Old-Age and Survivors Insurance Trust Fund	-32,115		-32,115	-32,323		-32,323	-35,390	)	-35,390
Federal Disability Insurance Trust Fund	-1,234		-1,234	-1,260		-1,260	-1,334		-1,334
Independent Agencies:	1,204		.,201	.,200		.,200	1,00		.,004
Railroad Retirement Board	-5		-5	-30		-30	-1;	5	-15
Other	(**)		(**)	-1			-2		~
Other	-5		-5	-35		-35	-58		-55
TotalInterest Received by Trust Funds	-55,165		-55,165	-49,330		-49,330	-43,112	2	-43,112
Rents and Royalties on the Outer Continental Shelf Lands	·····	574	-574		1,361	-1,361		. 678	-678
TotalUndistributed Offsetting Receipts	-63,581			-94,020		-95,381	-84,527		
Total Outlays	564,283		508,041	1,561,707		1,429,567	1,502,044		•
-			-						
Total On-Budget	495,562		447,088	1,302,362		1,191,821	1,230,154		
Total Off-Budget	68,721	7,769	60,953	259,345	21,599	237,746	271,89	21,836	250,054
Total Surplus (+) or Deficit (-)			-21,303			-377,694			-572,899

		[\$ millio	ns]						
		This Month	-	Curren	t Fiscal Year	to Date	Prior	Fiscal Year to	o Date
Classification	Gross Outlays	Applicable Receipts	Outlays	Gross Outlays	Applicable Receipts	Outlays	Gross Outlays	Applicable Receipts	Outlays
Total On-Budget			-46,480	0		-374,424			-549,22
Total Off-Budget			+25,177			-3,270			-23,672

#### MEMORANDUM

### Receipts Offset Against Outlays (In Millions)

	Current Fiscal Year to	Comparable Period Prior	
	Date	Fiscal Year	
Proprietary Receipts	75,472	60,352	
Intrabudgetary Transactions	460,822	401,859	
Governmental Receipts	3,320	2,269	
Total Receipts Offset Against Outlays	539,614	464,479	
	- ,	·	

1 Includes \$-746 million for Economic Impact Payments to individuals and families. 2 Includes \$3.6 billion for Economic Impact Payments to individuals and families. checks.

Note: Details may not add to totals due to rounding.

3 Includes FICA and SECA tax credits, non-contributory military service credits, .... No Tr

special benefits for the aged and credit for the unnegotiated OASI benefit

... No Transactions

(\*\*) Less than absolute value of \$500,000

### Table 6. Means of Financing the Deficit or Disposition of Surplus by the U.S. Government, December 2021 and Other Periods

[\$ millions]

	[\$ milli					
Assets and Liabilities Directly Related to	(-) denot	Net Transactions les net reduction of lity or asset accou			ccount Balances urrent Fiscal Yea	
Budget Off-Budget Activity	This Month	Fiscal Yea This Year	r to Date Prior Year	Beginn This Year	ing of This Month	Close of This Month
Liability Accounts:			•			
Borrowing from the Public:						
Treasury Securities, Issued Under General Financing Authorities:						
Debt Held by the Public	497,835	860,847	613,467	22,282,899	22,645,911	23,143,74
Intragovernmental Holdings	211,393		188,940	6,146,018	6,262,075	6,473,46
Total Treasury Securities Outstanding	709,228	1,188,296	802,407	28,428,919	28,907,987	29,617,21
Plus Premium on Treasury Securities	1,199	,	2,985	64,875	67,525	68,72
Less Discount on Treasury Securities	404		2,475	128,837	132,414	132,81
Total Treasury Securities Net of Premium and Discount	710,023	1,188,163	802,918	28,364,956	28,843,097	29,553,11
Agency Securities, Issued Under Special Financing Authorities (See						
Schedule B; for Other Agency Borrowing, See Schedule C)	-460		56	19,502	20,248	19,78
Total Federal Securities	709,562	1,188,450	802,974	28,384,458	28,863,345	29,572,90
Deduct:						
Federal Securities Held as Investments of Government Accounts						
(See Schedule D)	211,162	325,847	188,618	6,123,040	6,237,725	6,448,88
Less Discount on Federal Securities Held as Investments of						
Government Accounts	-61	-150	-426	25,601	25,513	25,45
Net Federal Securities Held as Investments of Government				0.007.000		
Accounts	211,223		189,044	6,097,438	6,212,212	6,423,43
Total Borrowing from the Public	498,339	862,453	613,930	22,287,019	22,651,133	23,149,47
Accrued Interest Payable to the Public	15,136	1,680	1,278	69,214	55,758	70,89
Allocations of Special Drawing Rights	-139	-1,066	1,155	161,825	160,899	160,76
Uninvested Balances, Deposit Funds	-254,305		-522	263,940	363,207	108,90
Miscellaneous Liability Accounts (Includes Checks Outstanding Etc.)	-4,566	-110	2,361	29,882	34,338	29,77
Total Liability Accounts	254,466	707,920	618,201	22,811,881	23,265,335	23,519,80
Asset Accounts (Deduct)						
Cash and Monetary Assets:						
U.S. Treasury Operating Cash:						
Federal Reserve Account <sup>2</sup>	192,955		-53,110	215,160	213,153	406,10
Balance	192,955	190,948	-53,110	215,160	213,153	406,10
Special Drawing Rights:						
Total Holdings	419	-245	1,209	163,874	163,210	163,62
SDR Certificates Issued to Federal Reserve Banks				-5,200	-5,200	-5,20
Balance	419	-245	1,209	158,674	158,010	158,42
Reserve Position on the U.S. Quota in the IMF:						
U.S. Subscription to International Monetary Fund:						
Direct Quota Payments				111,629	111,629	111,62
Maintenance of Value Adjustments	-100		2,713	5,299	4,629	4,52
Letter of Credit Issued to IMF	702		2,454	-85,286	-83,807	-83,10
Dollar Deposits with the IMF	-5	30	18	-375	-340	-34
Receivable/Payable (-) for Interim Maintenance of Value	71	539	-1,973	1 476	1 0 4 2	2.01
Adjustments Balance	669		3,212	1,476 32,743	1,943 34,054	2,01
		40				
Loans to International Monetary Fund				933	921	92 26.47
Other Cash and Monetary Assets	-152		353	26,272	26,622	26,47
Total Cash and Monetary Assets	193,890	192,869	-48,335	433,782	432,760	626,65
Non-Federal Securities of the National Railroad Retirement						
Investment Trust	-626		456	28,087	28,447	27,82
Net Activity, Guaranteed Loan Financing (See Schedule E)	27,206		84,096	<sup>1</sup> -159,747	-86,515	-59,30
Net Activity, Direct Loan Financing (See Schedule E)	13,215		10,248	1,595,002	1,618,421	1,631,63
Miscellaneous Asset Accounts	-524		-423	-590	637	11
Total Asset Accounts	233,162		46,042	1,896,533	1,993,749	2,226,91
Excess of Liabilities (+) or Assets (-)	21,303	377,541	572,159	20,915,348	21,271,586	21,292,88
Transactions Not Applied to Current Year's Surplus or Deficit (See Schedule A for Details)		152	740	 	152	15
Total Budget and Off-Budget Federal Entities (Financing of Deficit (+) or Disposition of Surplus (-))	21,303		572,900	20,915,348	21,271,738	21,293,04
	21,303	577,094	512,900	20,313,340	21,211,130	21,233,04

1 The account balance has decreased by \$3.3 billion due to additional reporting by the Department of Housing and Urban Development for the month of September 2021.

Public Debt. Information is presented on a modified cash basis. Deposits are reflected as received and withdrawals are reflected as processed.

2 Major sources of information used to determine Treasury's operating cash balance include Federal Reserve Banks, Treasury Regional Finance Centers, Internal Revenue Service Centers, various electronic systems, and information on the Note: Details may not add to totals due to rounding. ... No Transactions

### Table 6. Schedule A-Analysis of Change in Excess of Liabilities of the U.S. Government, December 2021 and Other Periods

[	\$ mil	lio	ns	]

Classification	This Manth	Fiscal Yea	r to Date
Classification	This Month	This Year	Prior Year
Excess of Liabilities Beginning of Period:			
Based on Composition of Unified Budget in Preceding Period	21,271,586	20,915,348	18,057,271
Adjustments During Current Fiscal Year for Changes in Composition of Unified Budget:			
Revisions by Federal Agencies to the Prior Budget Results			82,592
Excess of Liabilities Beginning of Period (Current Basis)	21,271,586	20,915,348	18,139,863
Budget Surplus (-) or Deficit:			
Based on Composition of Unified Budget in Prior Fiscal Year	21,303	377,694	572,900
Total Surplus (-) or Deficit (Table 2)	21,303	377,694	572,900
Total-On-Budget (Table 2)	46,480	374,424	549,227
Total-Off-Budget (Table 2)	-25,177	3,270	23,672
Transactions Not Applied to Current Year's Surplus or Deficit:			
Other		-152	-740
Total-Transactions Not Applied to Current Year's Surplus or Deficit		-152	-740
Excess of Liabilities Close of Period	21,292,889	21,292,889	18,712,022

Note: Details may not add to totals due to rounding.

... No Transactions

# Table 6. Schedule B-Securities Issued by Federal Agencies Under Special Financing Authorities, December 2021 and Other Periods

Classification	(-) der	Net Transactions notes net reduction iability accounts	on of	Account Balances Current Fiscal Year			
Classification	This Month	Fiscal Yea	r to Date	Beginn	ing of	Close of	
		This Year	Prior Year	This Year	This Month	This Month	
Agency Securities, Issued Under Special Financing Authorities:							
Obligations Guaranteed by the United States, Issued By:							
Department of Housing and Urban Development:							
Federal Housing Administration				19	19	19	
Obligations Not Guaranteed by the United States, Issued By:							
Legislative Branch:							
Architect of the Capitol	(**)	1	1	45	46	46	
Independent Agencies:							
Federal Communications Commission				(**)	(**)	(**)	
National Archives and Records Administration				(**)	(**)	(**)	
Tennessee Valley Authority	-461	285	55	19,438	20,184	19,724	
Total Agency Securities	-460	286	56	19,502	20,248	19,788	

Note: Details may not add to totals due to rounding.

(\*\*) Less than absolute value of \$500,000

... No Transactions

# Table 6. Schedule C (Memorandum)-Federal Agency Borrowing Financed Through the Issue of Treasury Securities, December 2021 and Other Periods

This Bornh         This Year         Prior Year         This Housh         The Bornh           correnting the US Treasury:         Description of Aprication:         Performance Ap			Transactions		C	ccount Balances urrent Fiscal Year	
Department of Apriculture:         Part Service Aprice         152,467         13,564         23,445         11.4           Demmention Control Conditionarione Fund         308         723         B602         16,538         116,964         117.2           Farm Since Frankly Losine         111         123         163         1,460         1,864         115.2           Farm Since Aprications Fund	Classification	This Month				_	
Department of Apriculture:         Part Service Aprice         152,467         13,564         23,445         11.4           Demmention Control Conditionarione Fund         308         723         B602         16,538         116,964         117.2           Farm Since Frankly Losine         111         123         163         1,460         1,864         115.2           Farm Since Aprications Fund	porrowing from the US Treasury:			I			
Fam Service Agency:							
Commonity Grind Corporation         12,407         2,100         15,777         13,694         23,948         11,4           Farm Storage Facility Losis         111         123         163         1,400         1,653         11,553 </td <td></td> <td></td> <td></td> <td></td> <td></td> <td></td> <td></td>							
Agricultural Crost Insurance Fund         308         723         802         16.538         16.544         17.54           Apple Laser Fund		-12 457	-2 106	-15 757	13 594	23 945	11 48
Fam Biologe Facily Loans         1-11         122         163         1.480         1.884         1.584           Apple Loans Fund		,			,		17,26
Apple Loan         Turd	5				,		1,58
Emergency Boll Weinvillance Fund							(*
Rural Housing Service: Rural Housing Insunance American Account (°) (°) (4 27, 257 17, 967 16.10 16.51 Rural Community Facility Learns Fund (°) (°) (4 7 15.3 15.37 15.3 Rural Business - Cooperative Service: Rural Business and Industry Learns (°) (°) (°) (°) (°) (°) (°) (°) (°) (°)							(*
Bud         Bad         237         237         17.967         18.110         18.15           Hurd Community Fouling Revisitization Loan Account         (*)         4         7         533         537         5           Multifemity Housing Revisitization Loan Account         (*)         4         7         533         537         5           Rural Business and Industy Loans			( )		( )		,
Rural Community Facility Learns Fund         406         512         509         11.706         11.203         12.3           Rural Business - Cooperative Service:	-	84	237	237	17,957	18,110	18,19
Multiamily Housing Revinitization Loan Account         (*)         4         7         533         537         5           Rural Business and Industy Leans            88         88            Rural Business and Industy Leans           1         2         2         2         2         Rural Economic Development Lean Fund         1 <t< td=""><td>-</td><td>405</td><td>512</td><td>569</td><td></td><td></td><td>12,30</td></t<>	-	405	512	569			12,30
Rural Business - Cooperative Service: Rural Business and Industry Davis Service: Rural Business and Industry Lans Find 1 1 5 14 223 225 22 Remewable Energy Guarnated Lans Food 1 5 14 223 225 22 Remewable Energy Guarnated Lans Food 1 5 14 223 225 22 Remewable Energy Guarnated Lans Food 1 7 128 276 14.510 14.729 14.8 Biorefinery Assistance Lon Account	· · ·	(**)	4	7			53
Burst Development Loan Fund         1         2         291         292         292           Remevable Energy Guaranteed Loan Account		~ /					
Burst Development Loan Fund         1         2         291         292         292           Remevable Energy Guaranteed Loan Account	•				88	88	8
Bural Economic Development Loan Fund         1         5         14         231         225         22           Renewable Encry Guaranted Loan Account	-	1		2		292	29
Renewable Energy Guaranteed Loan Account	•	1		14	231	235	23
Bural Microanterprise Investment Loans         (*')         (*')         (*')         (*')         1         4.2         4.2           Rural Ubities Statione Loan Account							
Biorenery Assistance Learn Account         Image: Control Utilities Service:         S           Rural Utilities Service:							2
Rural Water Masse Deposal Fund         107         326         276         14,510         14,729         14.84           Rural Electrification and Telecommunications Fund         21         74         78         6,100         6,154         6,11           Rural Vater and Naste Deposal Fund         21         74         78         6,100         6,154         6,11           Rural Telephone Bark	· · · ·						
Rural Ellectrification and Telecommunications Fund         21         74         78         6,100         6,154         6,11           Rural Telephone Bark							
Rural Ellectrification and Telecommunications Fund         21         74         78         6,100         6,154         6,11           Rural Telephone Bark	Rural Water and Waste Disposal Fund	107	326	276	14.510	14.729	14.83
Ruar I leighone Bank							
Distance Learning and Telemedicine Program         8         33         6         514         539         5           Foreign Agricultural Service					,		
Foreign Agricultural Service	•						54
Department of Commerce:           National Oceanic and Atmospheric Administration:           Fisheries Finance         13         62         57         387         437         4           Department of Defense-Military Programs:							3
National Oceanic and Atmospheric Administration:         Fishenes Finance         13         62         57         387         437         4           Partment of Defense-Millitary Programs:							
Fisheries Finance         13         62         57         387         437         4           Department of Defenses-Millitary Programs:	•						
Department of DefenseMilitary Programs:		13	62	57	387	437	44
Family Housing Improvement Loans							
Department of Éducation:			-6	24	1.600	1.594	1,59
College Housing and Academic Facilities Loans          -7         (**)         9         2           Historically Black College and University Capital Financing           257         257         2           Federal Direct Student Loans         18,928         56.016         42,481         1,155,827         1,192,915         1,211,8           Teach Grant Loans         7         30         1         637         660         66           Tenporary Student Loans Purchase Authority         -66         -73         -333         29,914         29,908         29,84           Federal Family Education Loans					.,	.,	.,
Historically Black College and University Capital Financing	•		-7	(**)	9	2	
Fund         257       257       2         Federal Direct Student Loans       18,928       56,016       42,481       1,155,827       1,192,915       1,211,8         Teach Grant Loans       7       30       1       637       660       66         Temporary Student Loan Purchase Authority       -66       -73       -333       29,914       29,908       29,88         Federal Family Education Loans          34,737       34,737       34,737         Bonneville Power Administration Fund       -6       -14       -9       5,629       5,621       5,6         Western Area Power Administration Recovery Act          76       76         Advanced Technology Vehicles Manufacturing Loans          77       26       681<			•	( )	Ū	_	
Federal Direct Student Loans         18,928         56,016         42,481         1,155,827         1,192,915         1,211,8           Teach Grant Loans         7         30         1         637         660         66           Temporary Student Loan Purchase Authority         -66         -73         -333         29,914         29,908         29,88           Federal Family Education Loans            34,737         34,737         34,737           Department of Energy:            34,737         34,737         34,737           Bonneville Power Administration - Recovery Act            76         76           Kvestem Area Power Administration - Recovery Act            77         7         26         681         681         66           Department of Health and Human Services:             100         100         11           Department of Health and Human Services:            100         100         11           Department of Homeland Security: <td></td> <td></td> <td></td> <td></td> <td>257</td> <td>257</td> <td>25</td>					257	257	25
Teach Grant Loans       7       30       1       637       660       6         Temporary Student Loan Purchase Authority       -66       -73       -333       29,914       29,008       29,88         Federal Family Education Loans          34,737       34,737       34,737         Bonneville Power Administration Fund       -6       -14       -9       5,629       5,621       5,6         Western Area Power Administration - Recovery Act          76       76         Advanced Technology Vehicles Manufacturing Loans         109       582       582       55         Title 17 Innovative Technology Vehicles Manufacturing Loans       7       7       26       681       681       68       68       681       68       68       681       681       68       68       68       369       33       60       33       60       33       34       34       34       34       34       34       34       34       34       34       34       34       36       36       33       34       34       34       34       34       34       34       34       34       3							
Temporary Student Loan Purchase Authority       -66       -73       -333       29,914       29,908       29,8         Federal Family Education Loans          34,737       34,737       34,737         Department of Energy:           34,737       34,737       34,737         Department of Energy:           36,629       5,621       5,6         Mestern Area Power Administration - Recovery Act          76       76         Advanced Technology Vehicles Manufacturing Loans		,					66
Federal Family Education Loans          34,737 <td></td> <td></td> <td></td> <td></td> <td></td> <td></td> <td></td>							
Department of Energy:         Bonneville Power Administration Fund       -6       -14       -9       5,621       5,621       5,621         Western Area Power Administration - Recovery Act          76       76         Advanced Technology Vehicles Manufacturing Loans         109       582       582       582         Title 17 Innovative Technology Loans       7       7       26       681       681       68         Department of Health and Human Services:          369       369       33         Consumer Operated and Oriented Plan Program Contingency Fund          100       100       10         Department of Homeland Security:          20,525       2					,		
Bonneville Power Administration Fund         -6         -14         -9         5,629         5,621         5,6           Western Area Power Administration - Recovery Act            76         76         76           Advanced Technology Vehicles Manufacturing Loans           109         582         582         55           Title 17 Innovative Technology Loans         7         7         26         681         681         681           Department of Health and Human Services:            369         369         33           Consumer Operated and Oriented Plan            100         100         11           Department of Homeland Security:           20,525					- , -	- , -	- , -
Western Area Power Administration - Recovery Act            76         76           Advanced Technology Vehicles Manufacturing Loans          109         582         582         55           Title 17 Innovative Technology Loans         7         7         26         681         681         68           Department of Health and Human Services:           369         369         33           Consumer Operated and Oriented Plan            100         100         100           Department of Homeland Security:            20,525		-6	-14	-9	5.629	5.621	5.61
Advanced Technology Vehicles Manufacturing Loans        109       582       582       55         Title 17 Innovative Technology Loans       7       7       26       681       681       66         Department of Health and Human Services:         369       369       369       3         Consumer Operated and Oriented Plan Program Contingency Fund         100       100       10         Department of Homeland Security:         100       93       93       93         Department of Housing Loans And Oriented Plan Program Contingency Fund         100       100       10         Department of Homeland Security:          20,525       20,52							-,-
Title 17 Innovative Technology Loans       7       7       26       681       681       681       6         Department of Health and Human Services:         369       369       33         Consumer Operated and Oriented Plan          100       100       10         Department of Homeland Security:          100       100       10         National Flood Insurance Fund          20,525<	•						
Department of Health and Human Services:Consumer Operated and Oriented Plan369369369Consumer Operated and Oriented Plan Program Contingency Fund100100100Department of Homeland Security:100939393National Flood Insurance Fund20,52520,52520,52520,525Disaster Assistance Loan Fund111093939393Department of Housing and Urban Development:(**)(**)(**)(**)Public and Indian Housing Programs:(**)(**)((**)(**)(**)Low-Rent Public Housing - Loans and Other Expenses(**)(**)(**)(**)((*)(**) <td></td> <td></td> <td></td> <td></td> <td></td> <td></td> <td></td>							
Consumer Operated and Oriented Plan         369       369       33         Consumer Operated and Oriented Plan Program Contingency Fund         100       100       100         Department of Homeland Security:          20,525       20,555 <td< td=""><td></td><td></td><td>•</td><td>20</td><td></td><td></td><td></td></td<>			•	20			
Consumer Operated and Oriented Plan Program Contingency Fund         100       100       100         Department of Homeland Security:       National Flood Insurance Fund        20,525	•				369	369	36
Department of Homeland Security:National Flood Insurance Fund20,52520,52520,525Disaster Assistance Loan Fund1110939393Department of Housing and Urban Development:Public and Indian Housing Programs:Low-Rent Public Housing - Loans and Other Expenses(**)(**)((**)Low-Rent Public Housing Loans(**)(**)(**)((**)((**)Housing Programs:(**)(**)(**)(**)(**)Housing Programs:(**)(**)(**)(**)Housing Administration22Home Ownership Preservation Equity Fund66,27166,27166,271Green Retrofit Program for Multifamily Housing-Recovery Act111Department of the Interior:111	•						1(
National Flood Insurance Fund            20,525         20,555         20,555         20,555					100	100	
Disaster Assistance Loan Fund1110939393Department of Housing and Urban Development:Public and Indian Housing Programs:Low-Rent Public Housing - Loans and Other ExpensesNative Hawaiian Housing Loans(**)(**)(**)((**)((**)<					20 525	20 525	20.52
Department of Housing and Urban Development:Public and Indian Housing Programs:Low-Rent Public Housing - Loans and Other ExpensesNative Hawaiian Housing LoansMative Hawaiian Housing LoansHousing Programs:Emergency Homeowners' Relief FundFederal Housing AdministrationImme Ownership Preservation Equity FundGreen Retrofit Program for Multifamily Housing-Recovery ActImme Ownership Preservation Equity FundBureau of Indian Affairs and Bureau of Indian EducationImme Owner Ship Preservation Equity FundImme Owner Ship Preservation Equity FundImme Ownership Preservation Equity Fund <td></td> <td></td> <td></td> <td></td> <td></td> <td></td> <td></td>							
Public and Indian Housing Programs:(**)(**)(**)((**)((**)<		•	•	10	00	00	
Low-Rent Public Housing - Loans and Other Expenses(**)(**)(**)((**)							
Native Hawaiian Housing Loans(**)(*					(**)	(**)	(1
Housing Programs:       Emergency Homeowners' Relief Fund         2       2         Federal Housing Administration         66,271       66,271       66,271         Home Ownership Preservation Equity Fund          6       6         Green Retrofit Program for Multifamily Housing-Recovery Act         10       10         Department of the Interior:          1       1							
Emergency Homeowners' Relief Fund22Federal Housing Administration66,27166,27166,27166,271Home Ownership Preservation Equity Fund66Green Retrofit Program for Multifamily Housing-Recovery Act1010Department of the Interior:Bureau of Indian Affairs and Bureau of Indian Education11			()	( )	()	()	(
Federal Housing Administration66,271 <th< td=""><td></td><td></td><td></td><td></td><td>2</td><td>2</td><td></td></th<>					2	2	
Home Ownership Preservation Equity Fund66Green Retrofit Program for Multifamily Housing-Recovery Act1010Department of the Interior:Bureau of Indian Affairs and Bureau of Indian Education11							66.0
Green Retrofit Program for Multifamily Housing-Recovery Act         10       10         Department of the Interior:         10       10         Bureau of Indian Affairs and Bureau of Indian Education         1       1	Federal Housing Administration						00,27
Department of the Interior: Bureau of Indian Affairs and Bureau of Indian Education 1 1	-						
Bureau of Indian Affairs and Bureau of Indian Education 1 1	Home Ownership Preservation Equity Fund						
	Home Ownership Preservation Equity Fund Green Retrofit Program for Multifamily Housing-Recovery Act						
Bureau of Reclamation Loan Fund 27 27 27	Home Ownership Preservation Equity Fund Green Retrofit Program for Multifamily Housing-Recovery Act Department of the Interior:				10	10	•

# Table 6. Schedule C (Memorandum)-Federal Agency Borrowing Financed Through the Issue of Treasury Securities, December 2021 and Other Periods - Continued

		Transactions		Account Balances Current Fiscal Year				
Classification	This Manth	Fiscal Yea	r to Date	Beginn	ing of	Close of		
	This Month	This Year	Prior Year	This Year	This Month	This Month		
Borrowing from the US Treasury: - Continued								
Assistance to American Samoa Loan Fund		(**)	(**)	7	7			
Department of Labor:								
Black Lung Disability Trust Fund			-110	4,621	4,621	4,62		
Department of State:								
Repatriation Loans		1	1	4	5			
Department of Transportation: Federal Highway Administration:								
Transportation Infrastructure Finance and Innovation Fund	108	248	312	13,904	14,044	14,15		
Federal Railroad Administration:	100	2.0	0.1	10,001	,	,		
Railroad Rehabilitation and Improvement Loan Fund	45	383		749	1,087	1,13		
Other				(**)	(**)	(*		
Maritime Administration:								
Maritime Guaranteed Loan (Title XI) Fund				101	101	10		
Department of the Treasury:								
Departmental Offices:								
Community Development Financial Institutions Fund	(**)	1	1	100	101	10		
Temporary Credit and Liquidity Program				1,331	1,331	1,33		
Troubled Asset Relief Program				17 34	17 34	1		
Small Business Lending Financing Fund ESF - Economic Stabilization Program		-5,139	457	23,998	18,859	18,85		
Federal Financing Bank Revolving Fund	 517	1,319	1,308	70,500	71,302	71,81		
Department of Veterans Affairs:	517	1,010	1,000	10,000	71,002	71,01		
Veterans Housing Benefit Program Fund			613	471	471	47		
Native American Veteran Housing Fund			6	87	87	8		
Vocational Rehabilitation Loan Fund			2	1	1			
Corps of Engineers:								
Washington Aqueduct			(**)					
Environmental Protection Agency:								
Water Infrastructure Finance and Innovation Loan Program	31	269	101	747	985	1,01		
International Assistance Programs:								
International Security Assistance:				1.040	1.010	4.04		
Foreign Military Loan Program				1,613	1,613	1,61		
Military Debt Reduction	 159	852	1,267	39 7,724	39 8,417	3 8,57		
United States International Development Finance Corporation Small Business Administration:	139	002	1,207	1,124	0,417	0,57		
Business Loan Fund		15	9	2,457	2,472	2,47		
Disaster Loan Fund	15,000	46,599	11,914	260,198	291,797	306,79		
Independent Agencies:	-,	-,	/-	,	- , -	, -		
Export-Import Bank of the United States	58	58	2	14,531	14,532	14,59		
Presidio Trust				62	62	6		
Railroad Retirement Board:								
Social Security Equivalent Benefit Account	431	1,190	1,361	4,567	5,326	5,75		
Smithsonian Institution:								
John F. Kennedy Center Parking Facilities				20	20	2		
Other:				(11)				
Borrowing from the US Treasury - Other			(**)	(**)	(**)	(*		
Total Borrowing from the US Treasury	23,599	101,747	46,008	1,809,674	1,887,822	1,911,42		
Borrowing from the Federal Financing Bank:								
Department of Agriculture: Rural Utilities Service:								
Rural Electrification and Telecommunications Fund	430	1,172	456	48,742	49,484	49,91		
Department of Education:	430	1,172	450	40,742	43,404	49,91		
Historically Black College and University Capital Financing								
Fund	4	33	22	160	190	19		
Department of Energy:	· · · · · · · · · · · · · · · · · · ·		22	100	130	13		
Advanced Technology Vehicles Manufacturing Loans	-148	-148	-148	437	437	28		
Title 17 Innovative Technology Loans	243		805	15,175	15,097	15,34		
Department of Health and Human Services:				.,	-,			
Health Maintenance Organization Loan and Loan Guarantee Fund				(**)	(**)	(*		
Department of Housing and Urban Development:								
Housing Programs:								

# Table 6. Schedule C (Memorandum)-Federal Agency Borrowing Financed Through the Issue of Treasury Securities, December 2021 and Other Periods - Continued [\$ millions]

		Transactions		Account Balances Current Fiscal Year				
Classification		Fiscal Yea	r to Date	Beginn	ing of	Close of This Month		
	This Month	This Year	Prior Year	This Year	This Month			
Borrowing from the Federal Financing Bank: - Continued								
Federal Housing Administration	-3	-3	8	2,630	2,630	2,627		
Department of Transportation:								
Maritime Administration:								
Maritime Guaranteed Loan (Title XI) FFB Financing Account		-4	-4	312	308	308		
Department of the Treasury:								
Departmental Offices:								
Community Development Financial Institutions Fund	-10	-1	5	1,208	1,217	1,207		
Department of Veterans Affairs:								
Guaranteed Transitional Housing Loans for Homeless Veterans				4	4	4		
Independent Agencies:								
Postal Service				11,000	11,000	11,000		
Total Borrowing from the Federal Financing Bank	517	1,215	1,144	79,667	80,365	80,882		

Note: Details may not add to totals due to rounding.

Note: This table includes lending by the Federal Financing Bank accomplished by the purchase of agency financial assets, by the acquisition of agency debt securities, and by direct loans on behalf of an agency. The Federal Financing Bank borrows from Treasury and issues its own securities and in turn may loan these funds to agencies in lieu of agencies borrowing directly through Treasury

or issuing their own securities.

... No Transactions

(\*\*) Less than absolute value of \$500,000

### Table 6. Schedule D-Investments of Federal Government Accounts in Federal Securities, December 2021 and Other Periods

[\$ millions]

Classification	Net F	Purchases or Sales	.,	Securiti Ci		
	This Month	Fiscal Yea		Beginn		Close of
		This Year	Prior Year	This Year	This Month	This Month
Federal Funds:						
Department of Agriculture	-53			250	303	250
Department of Commerce	-2				2	
Department of DefenseMilitary Programs:					_	
Defense Cooperation Account				8	8	57.04
Department of Energy	-55	1,348	-23	55,662	57,066	57,01
Department of Health and Human Services Department of Homeland Security	2	19,183	15,979 -64	1,342	19,181 1,342	19,183 1,342
Department of Housing and Urban Development:			-04	1,342	1,342	1,342
Housing Programs:						
Federal Housing Administration Fund	-29,032	-30,771	2,798	94,132	92,393	63,362
Government National Mortgage Association:		,	_,	,	,	
Guarantees of Mortgage-Backed Securities	1	2	2,323	14,294	14,295	14,296
Department of the Interior	41	1,795	-266	12,806	14,560	14,602
Department of Justice	(**)	(**)	(**)	168	168	168
Department of Labor	-701	2,288	3,711	50,341	53,330	52,629
Department of State:						
Foreign Service Retirement and Disability Fund	1	3	3	44	46	47
Other	-12	-12	-12	12	12	
Department of Transportation	20	117	14	2,249	2,347	2,367
Department of the Treasury	-573	-865	278	24,742	24,450	23,877
Department of Veterans Affairs:	(11)			10		
Veterans Reopened Insurance Fund	(**)	-1	-3	49	48	48
Servicemen'S Group Life Insurance Fund	19	219	470	2,523	2,723	2,742
Other Defense Civil Programs: Uniformed Services Retiree Health Care Fund	1,249	17,049	13,333	289,738	305,538	306,787
International Assistance Programs	-24	105	13,333	6,128	6,257	6,234
Office of Personnel Management:	-24	105	15	0,120	0,237	0,23-
Postal Service Contributions	125	-557	-463	38,849	38,167	38,292
Independent Agencies:	.20		100	00,010	00,101	00,201
Federal Deposit Insurance Corporation:						
Deposit Insurance Fund	137	653	1,454	115,527	116,043	116,180
FSLIC Resolution Fund	(**)	(**)	(**)	882	882	882
Federal Housing Finance Agency	-22	62	101	130	215	192
National Credit Union Administration	-71	1,019	658	19,804	20,894	20,823
Postal Service	12	-1,282	1,062	24,655	23,362	23,373
Other						
Treasury Securities	-135	-995	-81	11,120	10,260	10,125
Other De Vit	-52	127	-2,069	2,135	2,314	2,263
Total Treasury Securities	-29,125	9,489	39,217	767,591	806,205	777,080
Total Federal Funds	-29,125	9,489	39,217	767,591	806,205	777,080
Trust Funds:		·		·		
Legislative Branch:						
Library of Congress	5	4	-1	36	35	40
United States Tax Court	(**)	(**)	(**)	13	13	13
Other	1	2	6	35	36	37
Judicial Branch:	٨E	70	20	1 610	1 0 1 0	1.00
Judicial Retirement Funds Department of Agriculture	45 -92	76	28	1,610 6	1,640 98	1,685
Department of Commerce		7		12,159	12,166	12,166
Department of DefenseMilitary Programs:		1		12,139	12,100	12,100
Voluntary Separation Incentive Fund	-6	(**)	1	62	67	62
Other	-15	-172	-119	1,807	1,649	1,634
Department of Health and Human Services:	10	112		1,007	1,010	1,00
Federal Supplementary Medical Insurance Trust Fund	14,627	11,096	55,298	170,677	167,147	181,774
Other	5,336	6,252	799	140,251	141,168	146,503
Department of Homeland Security	68	275	228	10,059	10,266	10,334
Department of the Interior	45	23	-1	96	74	119
Department of Labor:						
Unemployment Trust Fund	-1,568	7,280	8,953	53,135	61,984	60,415
Other	-6	-3	-3	46	49	43
Department of State:						

### Table 6. Schedule D-Investments of Federal Government Accounts in Federal Securities, December 2021 and Other Periods - Continued

Classification	Net F	Purchases or Sales	s (-)	Securities Held as Investments Current Fiscal Year				
Classification		Fiscal Yea	ar to Date	Beginn	ing of	Close of		
	This Month	This Year	Prior Year	This Year	This Month	This Month		
Trust Funds: - Continued								
Other	-6	-2	-6	46	50	44		
Department of Transportation:								
Airport and Airway Trust Fund	-682	-2,618	10,305	15,902	13,966	13,284		
Highway Trust Fund	117,998	120,346	11,949	12,043	14,392	132,390		
Department of the Treasury	-90	-298	-295	3,995	3,786	3,696		
Department of Veterans Affairs:								
General Post Fund, National Homes			-4	90	90	90		
National Service Life Insurance	-19	-84	-95	1,476	1,412	1,392		
United States Government Life Insurance Fund	(**)	(**)	(**)	2	2	2		
Veterans Special Life Insurance Fund	4	-21	-20	1,064	1,038	1,042		
Corps of Engineers	162	468	414	9,451	9,757	9,919		
Other Defense Civil Programs:								
Military Retirement Fund	-524	110,722	84,874	1,032,000	1,143,246	1,142,722		
Other	-9	-27	-31	1,104	1,085	1,077		
Environmental Protection Agency	3,613	3,652	-75	6,085	6,124	9,737		
National Aeronautics and Space Administration			(**)	15	15	15		
Office of Personnel Management:								
Civil Service Retirement and Disability Fund								
Treasury Securities	76,525	61,955	1,210	925,846	911,276	987,801		
Employees Life Insurance Fund	-31	12	124	50,151	50,194	50,163		
Employees and Retired Employees Health Benefits Fund	-604	-424	19	27,978	28,159	27,555		
Social Security Administration:								
Federal Old-Age and Survivors Insurance Trust Fund	22,991	-3,096	-18,067	2,755,785	2,729,698	2,752,688		
Federal Disability Insurance Trust Fund	2,313	1,406	-6,506	98,032	97,125	99,438		
Independent Agencies:								
Harry S Truman Scholarship Foundation			-4	20	20	20		
Japan-United States Friendship Commission				36	36	36		
Railroad Retirement Board								
Treasury Securities	267	-218	339	2,589	2,103	2,370		
Agency Securities		(**)	·····	1	1	1		
Other								
Treasury Securities	-252	-341	-30	1,399	1,309	1,058		
Total Treasury Securities	240,287	316,358	149,401	5,355,447	5,431,518	5,671,805		
Total Agency Securities		(**)	, 	1	1	1		
Total Trust Funds	240,287	316,358	149,401	5,355,448	5,431,519	5,671,806		
Grand Total	211,162	325,847	188,618	6,123,040	6,237,725	6,448,886		

Note: Details may not add to totals due to rounding.

Note: Investments are in Treasury securities unless otherwise noted.

... No Transactions

(\*\*) Less than absolute value of \$500,000

# Table 6. Schedule E-Net Activity, Guaranteed and Direct Loan Financing, December 2021 and Other Periods [\$ millions]

Classification		Net Transactions notes net reduction asset accounts	n of		ccount Balances ırrent Fiscal Year	
		Fiscal Yea	r to Date	Beginn	ing of	Close of
	This Month	This Year	Prior Year	This Year	This Month	This Month
Guaranteed Loan Financing Activity: Department of Agriculture:						
Farm Service Agency:						
Commodity Credit Corporation Export Fund	(**)	-2	-2	147	145	14
Agricultural Credit Insurance Fund	2	-1	7	-148	-150	-14
Natural Resources Conservation Service:						
Agricultural Resource Conservation Demonstration Program				(**)	(**)	(*
Rural Housing Service:						
Rural Community Facility Loans	-1	-2	(**)	-18	-19	-2
Rural Housing Insurance Fund	-12	-63	-85	220	169	15
Rural Business - Cooperative Service:						
Rural Business and Industry Loans	-2	-10	-27	-134	-142	-14
Renewable Energy Guaranteed Loan Account	-1	-2	-1	-27	-28	-2
Biorefinery Assistance Loan Account				-76	-76	-7
Rural Utilities Service:						
Rural Water and Waste Disposal Fund	(**)	(**)	(**)	-25	-25	-2
Department of Commerce:						
General Administration:						
Emergency Oil, Gas, and Steel Account				5	5	
Department of DefenseMilitary Programs	(**)	(**)	·····	-45	-45	-4
Department of Education:						
Office of Student Financial Assistance:						
Federal Family Education Loans	-520	-1,295	-903	15,256	14,480	13,96
Department of Energy:						
Title 17 Innovative Technology Loans			(**)	-121	-121	-12
Department of Health and Human Services:						
Health Resources and Services Administration:						
Health Center Loans	(**)	(**)		-1	-1	-
Health Education Assitance Loans				-70	-70	-7
Department of Housing and Urban Development:						
Public and Indian Housing Programs:						
Indian Housing Loans	-2	-4	-5	-141	-144	-14
Native Hawaiian Housing Loans	(**)	(**)	(**)	-1	-1	
Community Planning and Development:	(**)	(**)	(++)	-		
Community Development Loans	(**)	(**)	(**)	-7	-7	-
Housing Programs:	400	070	000	10.040	40,440	40.04
FHA-Mutual Mortgage Insurance Loans	169	272	668	49,346	49,449	49,61
FHA-General and Special Risk Fund	-7	-20	386	4,354	4,341	4,33
Home Ownership Preservation Entity Fund	(**)	(**)	(**)	1	1	
Government National Mortgage Association:	-155	405	-448	E OEE	E CAE	E 40
Guarantees of Mortgage-Backed Securities	-100	-465	-440	5,955	5,645	5,49
Department of the Interior: Bureau of Indian Affairs and Bureau of Indian Education	(**)	(**)	4	70	70	-7
Department of Transportation:	(**)	(**)	-4	-78	-78	-7
· · ·						
Office of the Secretary: Minority Business Resource Conter Fund				(**)	(**)	(*
Minority Business Resource Center Fund Federal Highway Administration:				(**)	(**)	(*
Transportation Infrastructure Finance and Innovation Fund				(**)	(**)	(*
Maritime Administration:				(**)	(**)	(
Maritime Guaranteed Loan (Title XI) Fund	(**)	(**)	(**)	-51	-52	-5
Department of the Treasury:		()		-51	-52	-:
Departmental Offices:						
Air Transportation Stabilization Fund				(**)	(**)	(*
						(*
Troubled Assets Insurance Financing Fund Troubled Asset Relief Program				(**) -1	(**) -1	(
Department of Veterans Affairs:				-1	-1	
Veterans Benefits Administration:						
Veterans Housing Benefit Program Fund	-201	-622	-352	-8,214	-8,636	-8,83
	-201	-022	-332	-0,214	-0,030	-0,03
International Assistance Programs:						

## Table 6. Schedule E-Net Activity, Guaranteed and Direct Loan Financing, December 2021 and Other Periods - Continued

[\$ millions]	
Net Transactions	Account Balan

		Net Transactions	Account Balances				
Classification	(-) dei	notes net reduction asset accounts	n of		urrent Fiscal Year		
	This Manth	Fiscal Yea	r to Date	Beginn	ing of	Close of	
	This Month	This Year	Prior Year	This Year	This Month	This Month	
Guaranteed Loan Financing Activity: - Continued							
Ukraine Export Credit Insurance Fund				-267	-267	-267	
Loan Guarantees to Israel Urban and Environmental Credit Guaranteed Loans				-1,034 -38	-1,034 -38	-1,034 -38	
Microenterprise and Small Enterprise Development				-30 (**)	-30	-30 (**)	
Development Credit Authority Loan Fund				-99	-99	-99	
Tunisia Loan Fund				-1,074	-1,074	-1,074	
Overseas Private Investment Corporation				278	278	278	
United States International Development Finance Corporation	-46	159	83	-7	198	152	
Microenterprise and Small Enterprise Development				(**)	(**)	(**)	
Urban and Environmental Credit	1	3	1	10	11	12	
Small Business Administration:							
Business Loan Fund	27,633	101,293	84,430	-224,092	-150,432	-122,799	
Independent Agencies:	007	707			405		
Export-Import Bank of the United States	-637	-787	200	-44	-195	-832	
Net Activity, Guaranteed Loan Financing	26,221	98,452	83,947	-160,243	-88,012	-61,791	
Direct Loan Financing Activity:							
Department of Agriculture:							
Farm Service Agency: Agricultural Credit Insurance Fund	20	50	23	13,938	13,968	13,988	
Farm Storage Facility Loans	37	59	50	1,032	1,054	1,091	
Apple Loans Fund				(**)	(**)	(**)	
Emergency Boll Weevil Loan Fund			-2	(**)	(**)	(**)	
Rural Housing Service:				( )	( )	( )	
Rural Community Facility Loans Fund	291	221	332	10,970	10,899	11,191	
Rural Housing Insurance Fund	-112	-330	-237	15,370	15,152	15,040	
Multifamily Housing Revitalization Loan Account	(**)	1	3	524	525	525	
Rural Business - Cooperative Service:							
Rural Business and Industry Loan Fund	(**)	(**)	(**)	-1	-1	-1	
Rural Development Loan Fund	-2	-8	-12	260	254	252	
Rural Economic Development Loan Fund	-3	-7	5	184	181	178	
Rural Microenterprise Investment Loans Rural Utilities Service:	(**)	-1	(**)	39	38	37	
Rural Water and Waste Disposal Loans	-60	-62	-183	12,788	12,786	12,726	
Rural Electrification and Telecommunications Fund	149	824	439	50,771	51,445	51,595	
Rural Telephone Bank	(**)	-1	-2	62	61	60	
Distance Learning and Telemedicine Program	3	7	-23	478	482	485	
Rural Development Insurance Fund				1,065	1,065	1,065	
Foreign Agricultural Service:							
P.L. 480 Direct Loan Fund	-14	-31	-39	290	273	259	
International Debt Reduction	-2	-2	-1	-84	-84	-86	
Department of Commerce:							
National Oceanic and Atmospheric Administration:	(++)						
Fisheries Finance	(**) -4	2 -29	-2	359	361	360	
Department of DefenseMilitary Programs	-4	-29	4	1,597	1,572	1,568	
Department of Education: Office of Postsecondary Education:							
College Housing and Academic Facilities Loans		(**)	(**)	2	2	2	
Historically Black College and University Capital Financing		( )	( )	-	-	-	
Fund	4	33	69	130	159	163	
Office of Student Financial Assistance:							
Federal Direct Student Loans	158	3,261	5,926	1,119,566	1,122,669	1,122,827	
Teach Grant Loans	2	-5	-24	596	589	592	
Temporary Student Loan Purchase Authority	-220	-548	-518	43,452	43,124	42,904	
Department of Energy:							
Advanced Technology Vehicles Manufacturing Loans	-154	-154	-39	1,005	1,005	851	
Title 17 Innovative Technology Loans	250	172	846	15,015	14,937	15,187	
Department of Health and Human Services:		<u>^</u>		<u>.</u>		50	
Consumer Operated and Oriented Plan Consumer Operated and Oriented Plan Program Contingency Fund	-1	-3 -1	-14 -1	61 49	59 48	58 48	
Department of Homeland Security:		-1	-1	49	40	40	

### Table 6. Schedule E-Net Activity, Guaranteed and Direct Loan Financing, December 2021 and Other Periods - Continued

[\$ millions]

Classification	(-) der	Net Transactions notes net reductio asset accounts	n of	A Ci		
	This Manual	Fiscal Yea	r to Date	Beginn	ing of	Close of
	This Month	This Year	Prior Year	This Year	This Month	This Month
Direct Loan Financing Activity: - Continued	2	7	7	50	50	
Disaster Assistance Loan Fund	-3	-7	7	56	52	49
Department of Housing and Urban Development: Housing Programs:						
Emergency Homeowners' Relief Fund		(**)	(**)	1	1	
FHA-Mutual Mortgage Insurance Loans				(**)	(**)	(**
FHA-General and Special Risk Fund	-3	-4	9	2,526	2,525	2,522
Green Retrofit Program for Multifamily Housing Fund	-5	-5	-1	10	9	4
Department of the Interior:						
Bureau of Reclamation	(**)			28	28	28
Bureau of Indian Affairs and Bureau of Indian Education	(**)	(**)	(**)	1	1	
Assistance to American Samoa Loan Fund				7	7	7
Department of State:						
Administration of Foreign Affairs:	/++\		<u>^</u>	·	-	
Repatriation Loans	(**)	-1	-2	-1	-2	-2
Department of Transportation: Federal Highway Administration:						
Transportation Infrastructure Finance and Innovation Fund	-568	-1,115	-236	12,385	11,838	11,270
Tiger Tifia Loan Fund	-500	(**)	(**)	62	62	62
Federal Railroad Administration:		( )	( )	02	02	01
Railroad Rehabilitation and Improvement Loan Fund	-6	-7	-44	541	539	534
Maritime Administration:						
Maritime Guaranteed Loan (Title XI) FFB Financing Account		-4	-4	300	296	296
Department of the Treasury:						
Departmental Offices:						
Community Development Financial Institutions Fund	-10	-1	6	1,306	1,314	1,304
GSE Mortgage-Backed Securities Purchase Program				4,613	4,613	4,613
Temporary Credit and Liquidity Program	-42	-154	-676	1,257	1,146	1,103
Troubled Asset Relief Program	(**)	(**)	(**)	13	13	1:
Small Business Lending Program		-1	-2	31	30	30
ESF - Economic Stabilization Program	-3	-5,609	455	23,468	17,862	17,859
Bureau of the Fiscal Service Department of Veterans Affairs:				(**)	(**)	(**
Veterans Benefits Administration:						
Veterans Housing Benefit Program Fund	-6	-18	-15	395	383	377
Native American Veteran Housing Fund	1	1	-2	60	59	60
Transitional Housing Loans	(**)	(**)	(**)	-1	-1	
Vocational Rehabilitation Loan Fund	(**)	(**)	(**)	(**)	(**)	(**
Environmental Protection Agency:						
Water Infrastructure Finance and Innovation Loan Program	31	268	100	716	954	984
International Assistance Programs:						
International Security Assistance:						
Foreign Military Loan Program	-96	-96	-96	1,558	1,558	1,462
Military Debt Reduction		······		39	39	39
Agency for International Development:				470	470	47
International Debt Reduction				-172	-172	-172
Overseas Private Investment Corporation International Monetary Programs				2,902 -278	2,902 -278	2,902
United States International Development Finance Corporation		 351	 898	-278 3,291	3,608	-278 3,642
International Debt Reduction				-19	-19	-19
Small Business Administration:						
Business Loan Fund	3	4	-1	183	184	187
Disaster Loan Fund	13,027	37,034	3,569	239,986	263,993	277,020
Independent Agencies:						
Export-Import Bank of the United States	-604	-656	-708	8,831	8,779	8,17
Federal Communications Commission:						
Spectrum Auction Loan Fund	(**)	(**)		(**)	(**)	(**
Net Activity, Direct Loan Financing	12,092	33,429	9,860	1,593,610	1,614,947	1,627,039

Note: Details may not add to totals due to rounding.

Note: Federal credit programs provide benefits to the public in the form of direct loans and loan guarantees. This table reflects cash transactions and balances of the nonbudgetary financing fund accounts that result from the disbursement of loans, collection of fees, repayment of principal, sale of collateral, interest, and subsidy received from the credit program accounts at

net present value in accordance with the Credit Reform Act of 1990. Unreimbursed costs such as administrative expenses and subsidy payments are reported on a cash basis and included within each program's budgetary totals in Table 5. ... No Transactions

(\*\*) Less than absolute value of \$500,000

# Table 7. Receipts and Outlays of the U.S. Government by Month, Fiscal Year 2022 [\$ millions]

	,			[\$	millions	1	1	1						
Classification	Oct.	Nov.	Dec.	Jan.	Feb.	March	April	Мау	June	July	Aug.	Sept.	Fiscal Year to Date	Com- parabl Perioc Prior F.
Receipts:	• •				•	•		•	•	•	+	+		
Individual Income Taxes	143,908	138,186	253,304										535,398	347,0
Corporation Income Taxes	15,707		83,285										98,671	68,8
Social Insurance and Retirement Receipts:														
Employment and General Retirement	96,588	104,563	116,900										318,051	306,0
Unemployment Insurance	2,433	11,555	1,551										15,539	9,3
Other Retirement	571	563											1,619	1,4
Excise Taxes	5,586	7,775											20,515	15,6
Estate and Gift Taxes	2,458	1,804											6,615	6,1
Customs Duties	7,770	7,816											23,773	18,1
Miscellaneous Receipts	8,908		13,519										31,694	30,5
TotalReceipts This Year		281,208											1,051,873	
(On-Budget)	212,635	204,153	400,609										817,397	
(Off-Budget)	71,292	77,055	86,129										234,476	
TotalReceipts Prior Year	237,697	219,553	346,119											803,3
(On-Budget)	168.234	144,274	264.479											576,9
(Off-Budget)		75,279												0000
		. 0,219												220,0
Dutlays: Legislative Branch	508	548	427										1,483	1,3
Judicial Branch	508 815	548 738											2,199	2,1
Department of Agriculture:	015	750	047										2,133	۲, ۱
Commodity Credit Corporation	4,186	2,104	1,892										8,182	12,3
Foreign Agricultural Service	175	345											610	,3
Other	21,506												65,662	59,1
Department of Commerce	801	1,978											3,755	5,1
Department of DefenseMilitary Programs:														
Military Personnel	30,686	12,687	17,435										60,808	59,9
Operation and Maintenance	21,442		24,477										67,922	70,1
International Reconstruction and Other														
Assistance														(
Procurement	8,679	15,516	14,062										38,257	32,6
Research, Development, Test, and Evaluation	5,332	8,561	13,403										27,295	26,6
Military Construction	829	795	887										2,512	2,6
Family Housing	99	107	112										319	3
Revolving and Management Funds	-1,454	998											13	2,7
Other	-131	150	80										99	
Total Department of DefenseMilitary Programs	65,482	60,817	70,927										197,226	195,0
Department of Education	14,669	11,543	12,947										39,159	21,4
Department of Energy	3,434	2,251	2,909										8,594	8,9
Department of Health and Human Services:														
National Institutes of Health	3,309	3,557	3,213										10,079	9,5
Centers for Medicare and Medicaid Services:														
Grants to States for Medicaid	-	44,289											137,268	
Federal Hospital Insurance Trust Fund	25,276	27,662	36,675										89,613	85,1
Federal Supplementary Medical Insurance	40.000	44.000	46.000										120 420	105 7
Trust Fund Other		44,028											130,136	
Other Administration for Children and Families	36,506 6,072	32,251 6,895											112,194 20,080	
Other	-34,051		-51,263										-109,797	
Department of Homeland Security	6,339												21,368	,
Department of Housing and Urban Development	4,689	4,386											12,725	11,6
Department of the Interior	1,275												3,825	3,7
Department of Justice	2,760												9,313	9,0
Department of Labor:	_,. 50	2,010	2,001										0,010	5,0
Unemployment Trust Fund	3,454	3,522	3,132										10,107	71,4
Other	-1,360	1,959											3,173	8,1
Department of State	2,184	4,044											8,306	8,6
Department of Transportation:	,												,	- ,-
Highway Trust Fund	3,727	3,506	3,164										10,397	11,4
Other	3,918												14,718	14,1
Department of the Treasury:														
Interest on Treasury Debt Securities (Gross)	18,939	36,029	97,969										152,937	132,4

# Table 7. Receipts and Outlays of the U.S. Government by Month, Fiscal Year 2022 - Continued [\$ millions]

Department of Veterana Affairs:		1 1		1	1		1	1	1					1	1	<u> </u>
Oher         34,430         30,701         30,451           Department Visterna Mitrix         38,36         4,577           Compensation and Pensions         9,836         9,874         39,431           Mational Service Life         38         33         41           Other         12,059         10,318         10,859         22,33           Other Debrase Chil Programs         6,895         5,037         9,222         21,15           Environmental Protection Agency         768         9,990         2,53         2,53           Security Office of the President         48         25         32         2,53           Multitateral Assistance Programs         6,865         7,3         3         3,53           Multitateral Assistance Programs         6,668         -3,354         -4,60           Nultitateral Assistance Programs         6,668         -3,54         -4,60           National Scince Administration         1,755         2,63         1,85           Other         General Mainagement         9,365         9,127         9,242           Storal Baceutry Administration         2,333         5,277         9,262         2,252           Poderal OthyAdministration         2,333         5,217	Classification	Oct.	Oct.	Nov.	Dec.	Jan.	Feb.	March	April	Мау	June	July	Aug.	Sept.	Year to	Corr parat Perio Prior F
Department of Veterana Affairs:         93.64         9.856         9.856         9.856         9.874         9.943           National Service Life         38         93.64         9.943         9.943           Other         12.059         10.318         9.943         9.943         9.943           Other Defenses Civil Programs         6.895         5.037         9.222         2.935         2.233           Other Defenses Civil Programs         6.895         5.037         9.223         2.333         2.41           Executive Office of the President         4.8         35         3.2         2.435         2.433           Executive Office of the President         4.8         35         3.2         3.53         3.53           Multitatral Assistance         7         -3         3         3.44         7.00         2.400           Other         6.6         6.88         2.354         7.03         3.53         7.03           Agency for Interational Assistance         7         -3         3.60         7.73         3.60         7.73         3.60         7.73         3.60         7.73         3.60         7.73         3.60         7.73         3.60         7.73         7.73         7.73	ays: - Continued	•	•													
Comparation and Pensions         9.836         9.856         19.747           National Services Life         9.836         9.836         3.44           Other         12.059         10.318         10.859         3.232           Corps of Engineers         6.496         50.37         9.222         2.37           Other Defense Civil Programs         6.695         5.037         9.222         2.37           Environmental Protection Agency         768         9.90         2.35         2.31           General Services Administration         -67         -63         3.3         4         4.35         3.3           International Social Statione Programs         -66         668         -2.34         -2.30         3.3           Agency for International Social Space Administration         1.765         2.332         2.33         -2.34         -2.34           Other         6.668         9.177         9.242         -2.34         -2.34         -2.34           Stational Science Foundation         6.44         575         6.56         -0.60         -0.60           Stational Science Foundation         2.33         5.277         3.28         -2.247         -0.60           Other         Marole Hother Hother Hother Hothe	:her	34,430	34,430	30,701	30,451										95,582	35,
National Service Life         38         33         44           Other         12,09         10,318         10,859         33,23           Corps of Engineers         649         812         915         2,37           Other Decisea Civil Programs         6,895         6,037         9,222         2,37           Deno Decisea Civil Programs         6,895         6,037         9,223         2,33           Executive Office of the Presedent         48         35         32         11           International Assistance         7,7         73         73         73         73         73           Agency for International Development         563         1,440         705         2,332         2,232         2,424           Other         66         688         2,354         1,660         1,365         1,426           National Science Foundation         7,64         2,333         2,273         72,326         72,73           Social Security Administration:         7,54         2,333         2,273         72,83         72,73           Social Security Administration:         7,465         2,333         2,777         7,226         72,73         73,83         73,93           Social Securit	partment of Veterans Affairs:															
Other         12,059         10,318         10,899         33,23           Other Defense Civil Programs         6,895         6,037         9,222         21,15           Environmental Protection Agency         768         758         990         223           Security Office of the President         48         33         33         1           International Assistance Programs:         -         -         3         3           International Assistance Programs:         -         -         3         3           Agency for International Development         663         1,140         705         240           Other         66         688         -2,334         75         632           National Aeronautics and Space Administration         1,765         636         1,140         705           Social Security Administration:         1,767         632         2,232         727           Social Security Administration:         -         3,242         2,572         72,773           Federal Oth-Age and Survivors Insurance Tust Fund         -         4,450         4,160         746           Other         4,734         4,767         7,462         22,72         72,777           Federal Disabit	ompensation and Pensions	9,836	9,836	9,856	19,747										39,439	36,
Corps of Engineers         649         812         915         237           Other Defense Koll Programs         6,895         5,037         9222         253           Environmental Protection Agency         786         758         990         253           Environmental Protection Agency         786         758         990         253           Environmental Assistance         148         35         32         11           International Assistance         1492         153         730         3353           Multiteral Assistance         149         140         705         240           Other         666         688         2354         4100           National Assistance         1765         232         2232         6333           National Assistance Administration         644         575         636         4160           Social Security Administration         644         575         636         4163           Social Security Administration         2434         5410         2277         3226           Social Security Administration         2435         777         328         4163           Social Security Administration         2435         777         328         <	ational Service Life	38	38	33	41										112	2
Other Defanse CNUP Programs       6.895       5.037       9.222       21.15         Environmental Protection Agency       786       786       990       2.53         Sexoutive Otheo of the President       48       38       32       11         General Services Administration       47       -53       135       11         International Security Assistance       1.42       1.35       730       3.33         Adjency for International Development       563       1.140       705       -2.40       -1.60         Other       66       688       -2.32       2.232       6.32       -2.40       -1.60         Other       61       636       -3.33       3.277       3.26       -1.60 </td <td></td> <td>33,236</td> <td></td>															33,236	
Environmental Protection Agency         786         758         990         253           Executive Office of the President         46         36         32         11           International Assistance         1452         1,353         730         335           Multitateral Assistance         7         -3         3         335           Multitateral Assistance         7         -3         3         40           Agency for International Development         563         1,116         40         40           Other         66         668         -2,324         6,323         2,232           National Ascinators and Space Administration         1,765         3,326         22,773         3,266           Social Security Administration         2,335         5,277         3,226         22,773         3,260           Social Security Administration         2,335         5,777         3,226         22,773         3,260         1,650           Social Security Administration         2,335         5,777         3,226         22,773         3,260         1,650           Social Security Administration         0,450         8,4150         8,4162         22,774         3,260         1,252         7,766         1,026															2,376	
Executive Office of the Prevaean       44       35       32         General Services Administration       -67       -53       135         International Assistance Programs:       - <td>-</td> <td></td>	-															
General Services Administration         -67         -53         135         1           International Assistance Programs:																
International Assistance         1,452         1,353         730         3         3           Agency for International Development         653         1,140         705         2,324         2,400           Agency for International Assistance         1,765         2,322         2,232         6,333           National Science Foundation         646         668         2,325         6,323           National Science Foundation         644         575         636         6,323           Office of Personnel Management         9,385         5,277         3,226         2,27,23           Scial Sciency Administration         2,333         5,277         3,226         2,27,23           Scial Sciency Marinistration         2,333         5,277         3,226         2,27,23           Scial Sciency Marinistration         2,333         5,277         3,226         2,27,23           Scial Sciency Marinistration         2,333         5,277         3,226         2,25,72           Federal DisAlphity Insurance Trust Fund         1,1673         1,1549         1,673         3,599           Other         4,767         9,476         9,426         2,172         2,217           Federal DisAlphity Insurance Trust Fund         199         2,172																
International Security Assistance         1,452         1,353         730         3,35           Multilateral Assistance         7         3         3         3         3           Adgency for International Development         563         1,140         705         2,400           Other         66         688         2,354         4,500         6,622           National Acconautics and Space Administration         1,645         5,75         636         1,835           Social Security Administration         2,333         5,277         3,226         1,083           Social Security Administration         2,333         5,277         3,226         1,083           Social Security Administration         2,333         5,797         3,226         1,083           Off-Budget)         11,871         11,549         11,673         35,09           Other         4,73         4,767         9,426         2,2,17           Federal Old-Kage and Survivors Insurance Trust         11,871         11,873         11,873         35,09           Other         4,734         4,767         9,426         2,2,17         35,09           Other         4,735         4,769         4,760         1,822         2,2,17 <td></td> <td>-07</td> <td>-07</td> <td>-03</td> <td>155</td> <td></td> <td></td> <td></td> <td></td> <td></td> <td></td> <td></td> <td></td> <td></td> <td>10</td> <td>•</td>		-07	-07	-03	155										10	•
Multilateral Assistance         7         -3         3           Agency for International Development         563         1,140         705         2,40           Other         66         688         -2,32         632         632           National Science Foundation         1,165         2,332         2,232         633           National Science Foundation         644         575         636         633           Office of Personnel Management         9,365         9,127         9,242         27,73           Small Business Administration         2,33         5,277         3,226         25,272           Federal Old-Age and Survivors Insurance Trust Fund	_	1 452	1 452	1 353	730										3 535	2
Agency for International Development         563         1.40         705         2.40           Other         66         68         -2.354         -1.60           National Actonautics and Space Administration         1.755         2.332         2.232         6.323           Office of Personnel Management         9.365         9.127         9.242         27.73           Social Security Administration         2.333         5.277         3.226         10.83           Social Security Administration         2.333         5.277         3.226         10.83           Social Security Administration         2.433         5.277         3.226         10.83           Social Security Administration         2.337         4.115         84,162         252,72           Federal Oft-Age and Survivors Insurance Trust Fund         (11.871         11.673         35.90         16.82           Other         4.734         4.767         9.426         18.92         252,72           Deposit Insurance Fund         (?)         (")         (")         190         18.92           Other         4.76         9.426         4.105         4.12         1.22           Other         4.76         9.426         4.12         1.22															7	
Other         66         688         2.332         1.60           National Aeronautics and Space Administration         1.765         2.332         2.232         66.32           National Science Foundation         644         675         636         1.85         612           Office of Personnel Management         9.365         9.127         9.242         22.733         35.77         3.226           Social Security Administration         2.333         5.77         3.226         10.83         35.09           Social Security Administration:         Federal Disability Insurance Trust         Fund (Off-Budget)         84,450         84,115         84,162         22.272           Federal Disability Insurance Trust         Fund (Off-Budget)         11.549         11.673         35.09           Other         4.734         4.767         9.426         18.822         20.00000000000000000000000000000000000															2,408	
National Aeronautics and Space Administration       1,765       2,332       2,232         National Science Foundation       644       675       636         Office of Personnel Management       9,365       9,127       3,226         Social Security Administration       2,333       5,277       3,226         Social Security Administration       2,333       5,277       3,226         Federal Old-Age and Survivors Insurance Trust Fund       11,871       11,579       35,099         Other       4,734       4,767       9,426       2,27,77         Federal Old-Age and Survivors Insurance Trust Fund       009       -797       1,682       2,217         Other       4,734       4,767       9,426       2,217       7,75         Postal Service:       017       01,82       2,217       7,76       35,09         Other       4,734       4,767       9,426       2,177       7,182       2,217         Postal Service:       017       1,826       -746       40       1,226       2,171         Other       47	· ·														-1,601	
National Science Foundation       644       575       636       1,85         Office of Personnel Management       9,365       9,127       9,242       27,73         Social Security Administration       2,333       5,277       3,226       10,83         Social Security Administration:       -       -       -       -         Federal Old-Age and Survivors Insurance Trust Fund       -       -       -       -         (Off-Budget)       11,871       11,877       9,426       18,92       -         Other       4,734       4,767       9,426       18,92       -       -         Other       4,734       4,767       9,426       18,92       -															6,329	
Small Business Administration       2,333       5,277       3,226       10,83         Social Security Administration:       Federal Old-Age and Survivors Insurance Trust Fund       252,72         Federal Old-Age and Survivors Insurance Trust Fund       84,450       84,115       84,162       252,72         Federal Disability Insurance Trust Fund       (Off-Budget)       11,871       11,549       11,673       05,09         Other       4,734       4,767       9,426       26,77       05,09         Other       4,734       4,767       9,426       26,77       04,923         Deposit Insurance Fund       309       -797       1,822       27,77       04,923       04,933         Public Enterprise Funds       1,926       -746       40       01,00       11,22       010         Tennessee Valley Authority       396       3,41       -540       100       100       100         Tennessee Valley Authority       396       3,41       25,165       -49,33       9,977       1,826       -44,69       100         Interest Received by Trust Funds       9,598       -4,122       -5,165       -49,33       -44,69       -44,69       -44,69       -44,69       -44,69       -44,69       -44,69       -44,69<	•														1,854	
Social Security Administration:         Federal Old-Age and Survivors Insurance Trust Fund         742           Federal Disability Insurance Trust Fund         11.871         11.549         11.673         35.09           Other         4.734         4.767         9.426         18.92         35.09           Other         4.734         4.767         9.426         18.92         35.09           Other         4.734         4.767         9.426         35.09         35.09           Other         4.734         4.767         9.426         35.09         35.09           Other         4.734         4.767         9.426         35.09         35.09           Postal Service:         (**)         (**)         (**)         (**)         (**)           Other         47	ce of Personnel Management	9,365	9,365	9,127	9,242										27,733	26
Federal Old-Age and Survivors Insurance Trust       84,450       84,115       84,162       252,72         Fund (Olf-Budget)       11,871       11,549       11,673       35,09         Other       4,734       4,767       9,426       35,09         Deposit Insurance Fund       309       -797       -1,682       -2,17         Poblic Enterprise Fund       0"<"(")"<(")"<(")"	all Business Administration	2,333	2,333	5,277	3,226										10,836	; 3
Fund (Off-Budget)       84,450       84,150       84,162       252,72         Federal Disability Insurance Trust Fund       11,871       11,871       11,870       9,426       35,99         Other       4,734       4,767       9,426       38,92       38,92         Deposit Insurance Fund       309       -797       1,682       -2,17       75LIC Resolution Fund       (*)       (*)       (*)       -2,17         Postal Service:       -	al Security Administration:															
Federal Disability Insurance Trust Fund (Off-Budget)       11,871       11,874       11,673       35,09         Other       4,734       4,767       9,426       18,92         Deposit Insurance Fund       309       -797       1.682       2.17         FSLIC Resolution Fund       (*')       (*')       (*')       (*')         Postal Service:																
(Off-Budget)       11,871       11,673       35,09         Other       4,734       4,767       9,426       18,92         Deposit Insurance Fund       309       -797       -1,682       -2,177         FSLIC Resolution Fund       (*)       (*)       (*)       (*)         Off-Budget:		84,450	84,450	84,115	84,162										252,728	260
Other       4,734       4,767       9,426       18,92         Deposit Insurance Fund       309       -797       -1,682       -2,17         FSLIC Resolution Fund       (*)       (*)       (*)       (*)       (*)         Postal Service:       (*)       (*)       (*)       (*)       (*)       (*)         Off-Budget:       -       -       -       -       (*)       (*)       (*)         Public Enterprise Funds       1,926       -746       40       1,22       -       1,22         Other       47																
Deposit Insurance Fund         309         -797         -1,682         -2,17           FSLIC Resolution Fund         (**)         (**)         (**)         (**)         (**)           Postal Service:         (**)         (**)         (**)         (**)         (**)           Off-Budget:         Public Enterprise Funds         1,926         -746         40         1,22           Other         47          56         100           Tennessee Valley Authority         396         341         -540         199           Other         3,659         2,484         3,730         9,87           Undistributed Offsetting Receipts:         -         -         -         -           Employer Share, Employee Retirement         -27,176         -9,999         -8,416         -44,69           Interest Received by Trust Funds         9,958         -4,122         -55,165         -49,33           Rents and Royalties on the Outer Continental Shelf Lands         -67         -720         -574         -44,69           Other															35,093	
FSLIC Resolution Fund       (**) <t< td=""><td></td><td></td><td></td><td></td><td></td><td></td><td></td><td></td><td></td><td></td><td></td><td></td><td></td><td></td><td></td><td></td></t<>																
Postal Service:       Off-Budget:       47       40       1,22         Public Enterprise Funds       1,926       -746       40       1,22         Other       47	•															
Off-Budget:       1,926       -746       40       1,22         Other       47		(^^)	(^^)	(^^)	(^^)										(^^)	
Public Enterprise Funds       1,926       -746       40       1,22         Other       47																
Other       47	5	1 926	1 926	-746	40										1 220	) -1
Tennessee Valley Authority       396       341       -540       19         Other       3,659       2,484       3,730       9,87         Undistributed Offsetting Receipts:       -       -       -44,69         Interest Received by Trust Funds       9,958       -4,122       -55,165       -49,33         Rents and Royalties on the Outer Continental Shelf Lands       -67       -720       -574       -41,36         Other        (**)       (**)       -1,36       -1,36         Other        (**)       (**)       -1,36         Other        (**)       (**)       -1,36         Other        (**)       (**)       (**)         Total Sthis Year:        (**)       (**)         Total Outlays       448,983       472,543       508,041       1,429,56         (On-Budget)       365,312       379,420       447,088       1,191,82         (Off-Budget)       83,671       93,123       60,953       237,74         Total-Surplus (+) or Deficit (-)       -165,055-191,335       -21,303       -377,69         (On-Budget)       -152,677-175,267       -46,480       -374,42 <td>•</td> <td>· · · ·</td> <td>'</td> <td></td> <td>103</td> <td></td>	•	· · · ·	'												103	
Other       3,659       2,484       3,730       9,87         Undistributed Offsetting Receipts:       Employer Share, Employee Retirement       -27,176       -9,099       -8,416       -44,69         Interest Received by Trust Funds       9,958       -4,122       -55,165       -49,33         Rents and Royalties on the Outer Continental Shelf Lands       -67       -720       -574       -1,36         Other															197	
Undistributed Offsetting Receipts:       -27,176       -9,099       -8,416         Employer Share, Employee Retirement       -27,176       -9,099       -8,416       -44,69         Interest Received by Trust Funds       9,958       -4,122       -55,165       -49,33         Rents and Royalties on the Outer Continental       -67       -720       -574       -1,36         Other        (**)       (**)       (**)         Totals This Year:        (**)       (**)         Total Outlays       448,983       472,543       508,041       1,429,56         (On-Budget)       365,312       379,420       447,088       1,911,82         (Off-Budget)       83,671       93,123       60,953       237,74         Total-Surplus (+) or Deficit (-)       -165,055-191,335       -21,303       -371,69         (On-Budget)       -152,677-175,267       -46,480       -374,42       -374,42															9,873	
Interest Received by Trust Funds       9,958       -4,122       -55,165       -49,33         Rents and Royalties on the Outer Continental Shelf Lands       -67       -720       -574       -1,36         Other        (**)       (**)       (**)         Totals This Year:        (**)       (**)         Total Outlays       448,983       472,543       508,041       1,429,56         (On-Budget)       365,312       379,420       447,088       1,191,82         (Off-Budget)       83,671       93,123       60,953       237,74         Total-Surplus (+) or Deficit (-)       -165,055-191,335       -21,303       -377,69         (On-Budget)       -152,677-175,267       -46,480       -374,42	distributed Offsetting Receipts:	,	,	,	,										,	
Rents and Royalties on the Outer Continental Shelf Lands       -67       -720       -574       -1,36         Other	nployer Share, Employee Retirement	-27,176	-27,176	-9,099	-8,416										-44,690	-41,
Shelf Lands       -67       -720       -574       -1,36         Other	erest Received by Trust Funds	9,958	9,958	-4,122	-55,165										-49,330	-43
Other         (**)         (**)           Totals This Year:         (**)           Total Outlays         448,983 472,543 508,041           (On-Budget)         365,312 379,420 447,088           (Off-Budget)         365,312 379,420 447,088           (Off-Budget)         83,671 93,123 60,953           Total-Surplus (+) or Deficit (-)         -165,055-191,335 -21,303           (On-Budget)         -152,677-175,267 -46,480	ents and Royalties on the Outer Continental															
Totals This Year:         448,983         472,543         508,041         1,429,56           Total Outlays         448,983         472,543         508,041         1,429,56           (On-Budget)         365,312         379,420         447,088         1,191,82           (Off-Budget)         83,671         93,123         60,953         237,74           Total-Surplus (+) or Deficit (-)         -165,055-191,335         -21,303         -377,69           (On-Budget)         -152,677-175,267         -46,480         -374,42	Shelf Lands	-67	-67												-1,361	
Total Outlays         448,983 472,543 508,041         1,429,56           (On-Budget)         365,312 379,420 447,088         1,918,22           (Off-Budget)         83,671 93,123 60,953         237,74           Total-Surplus (+) or Deficit (-)         -165,055-191,335 -21,303         -377,69           (On-Budget)         -152,677-175,267 -46,480         -374,42	her			(**)	(**)										(**)	
(On-Budget)         365,312         379,420         447,088         1,191,82           (Off-Budget)         83,671         93,123         60,953         237,74           Total-Surplus (+) or Deficit (-)         -165,055-191,335         -21,303         -377,69           (On-Budget)         -152,677-175,267         -46,480         -374,42	als This Year:															
(Off-Budget)         83,671         93,123         60,953         237,74           Total-Surplus (+) or Deficit (-)         -165,055-191,335         -21,303         -377,69           (On-Budget)         -152,677-175,267         -46,480         -374,42	otal Outlays	448,983	448,983	472,543	508,041										1,429,567	
Total-Surplus (+) or Deficit (-)         -165,055-191,335         -21,303         -377,69           (On-Budget)         -152,677-175,267         -46,480         -374,42	On-Budget)	365,312	365,312	379,420	447,088										1,191,821	
Total-Surplus (+) or Deficit (-)         -165,055-191,335         -21,303         -377,69           (On-Budget)         -152,677-175,267         -46,480         -374,42	Off-Budget)	83,671	83,671	93,123	60,953										237,746	;
(On-Budget) -152,677 -175,267 -46,480 -374,42															-377,694	
	, , , ,															
(UTI-budget) -12,379 -16,008 20,177 -3,277 -3,277															-	
	tal Borrowing from the Public														862,453	
Total-Outlays Prior Year 521,768 364,819 489,682	otal-Outlays Prior Year	521,768	521,768	364,819	489,682											1,376
(On-Budget) 439,355 274,627 412,233	On-Budget)	439,355	439,355	274,627	412,233											1,126
(Off-Budget) 82,413 90,192 77,449	Off-Budget)	82,413	82,413	90,192	77,449											250
																-572
	otal-Surplus (+) or Deficit (-) Prior Year															
(On-Budget)         -271,120-130,354-147,753            (Off-Budget)         -12,950 - 14,913         4,191	otal-Surplus (+) or Deficit (-) Prior Year															E 40

Note: Details may not add to totals due to rounding.

(\*\*) Less than absolute value of \$500,000

... No Transactions

### Table 8. Trust Fund Impact on Budget Results and Investment Holdings as of December 31, 2021

[\$ millions]

Classification		This Month		Fis	cal Year to D	ate	Securities Held as Investments Current Fiscal Year			
			_			_	Beginning of		Close of	
	Receipts	Outlays	Excess	Receipts	Outlays	Excess	This Year	This Month	This Month	
Trust Receipts, Outlays, and Investments Held:										
Airport and Airway	1,507	2,235	-729	3,495	5,381	-1,886	15,902	13,966	13,284	
Black Lung Disability	30	17	13	73	49	24				
Federal Disability Insurance	13,989	11,673	2,316	36,425	35,093	1,331	98,032	97,125	99,438	
Federal Employees Life and Health		634	-634		436	-436	78,130	78,353	77,718	
Federal Employees Retirement	15,579	7,686	7,893	25,069	23,443	1,626	947,816	933,175	1,009,934	
Federal Hospital Insurance	42,268	36,813	5,455	96,679	90,076	6,603				
Federal Old-Age and Survivors Insurance	107,119	84,162	22,957	249,450	252,728	-3,278	2,755,785	2,729,698	2,752,688	
Federal Supplementary Medical Insurance	60,645	46,086	14,559	145,605	130,136	15,469	170,677	167,147	181,774	
Hazardous Substance Superfund	3,702	115	3,587	3,948	367	3,581	5,048	5,041	8,642	
Highways	121,782	4,021	117,760	127,029	12,375	114,654	12,043	14,392	132,390	
Military Advances	5,893	3,400	2,494	10,701	8,802	1,899				
Military Retirement	10,018	10,401	-383	132,464	20,969	111,494	1,032,000	1,143,246	1,142,722	
Railroad Retirement	645	1,363	-718	1,967	3,578	-1,611	2,590	2,104	2,372	
Unemployment	1,854	3,145	-1,290	16,505	10,141	6,364	53,135	61,984	60,415	
Veterans Life Insurance	22	37	-16	25	138	-112	2,541	2,451	2,436	
All Other Trust	641	564	77	1,845	1,525	320	181,749	182,838	187,994	
Total Trust Fund Receipts and Outlays and Investments										
Held from Table 6-D	385,694	212,353	173,341	851,279	595,236	256,043	5,355,448	5,431,519	5,671,806	
Less: Interfund Transactions	261,157	261,157		502,392	502,392					
Trust Fund Receipts and Outlays on the Basis of										
Tables 4 & 5	124,537	-48,804	173,341	348,888	92,844	256,043				
Total Federal Fund Receipts and Outlays	362,430	557,074	-194,644	703,215	1,336,952	-633,737				
Less: Interfund Transactions	229	229		229	229					
Federal Fund Receipts and Outlays on the Basis of										
Table 4 & 5	362,201	556,845	-194,644	702,986	1,336,723	-633,737				
Net Budget Receipts & Outlays	486,738	508,041	-21,303	1,051,873	1,429,567	-377,694				

Note: Details may not add to totals due to rounding.

Note: Interfund receipts and outlays are transactions between Federal funds and trust funds such as Federal payments and contributions, and interest and profits on investments in Federal securities. They have no net effect on overall budget

receipts and outlays since the receipt side of such transactions is offset against budget outlays. In this table, Interfund receipts are shown as an adjustment to arrive at total receipts and outlays of trust funds respectively. ... No Transactions

### Table 9. Summary of Receipts by Source, and Outlays by Function of the U.S. Government, December 2021 and Other Periods

[\$ millions]

Classification	This Month	Fiscal Year to Date	Comparable Period Prior Fiscal Year
Receipts			
Individual Income Taxes	253,304	535,398	347,003
Corporation Income Taxes	83,285	98,671	68,880
Social Insurance and Retirement Receipts:			
Employment and General Retirement	116,900	318,051	306,089
Unemployment Insurance	1,551	15,539	9,367
Other Retirement	485	1,619	1,465
Excise Taxes	7,155	20,515	15,682
Estate and Gift Taxes	2,353	6,615	6,199
Customs Duties	8,187	23,773	18,168
Miscellaneous Receipts	13,519	31,694	30,515
Total	486,738	1,051,873	803,369
Net Outlays			
National Defense	74,341	206,853	204,392
International Affairs	1,533	13,374	14,273
General Science, Space, and Technology	3,402	9,796	9,512
Energy	-472	911	1,928
Natural Resources and Environment	4,117	11,844	12,364
Agriculture	4,114	14,162	31,931
Commerce and Housing Credit	-1,038	6,535	8,980
Transportation	10,733	29,371	30,529
Community and Regional Development	6,018	19,124	18,842
Education, Training, Employment, and Social Services	15,956	47,736	29,648
Health	85,196	230,456	191,298
Medicare	54,822	168,220	170,843
Income Security	82,764	228,393	207,278
Social Security	95,834	287,820	302,608
Veterans Benefits and Services	30,682	72,893	66,939
Administration of Justice	5,836	18,171	18,493
General Government	1,493	8,195	11,221
Net Interest	41,700	101,763	87,281
Undistributed Offsetting Receipts	-8,989	-46,051	-42,092
Total	508,041	1,429,567	1,376,268

Note: Details may not add to totals due to rounding.

Г

# **Explanatory Notes**

#### 1. Flow of Data into Monthly Treasury Statement

The Monthly Treasury Statement (MTS) is assembled from data in the central accounting system. The major sources of data include monthly accounting reports by Federal entities and disbursing officers, and daily reports from the Federal Reserve banks. These reports detail accounting transactions affecting receipts and outlays of the Federal Government and off-budget Federal entities, and their related effect on the assets and liabilities of the U.S. Government. Information is presented in the MTS on a modified cash basis.

#### 2. Notes on Receipts

Receipts included in the report are classified into the following major categories: (1) budget receipts and (2) offsetting collections (also called applicable receipts). Budget receipts are collections from the public that result from the exercise of the Government's sovereign or governmental powers, excluding receipts offset against outlays. These collections, also called governmental receipts, consist mainly of tax receipts (including social insurance taxes), receipts from court fines, certain licenses, and deposits of earnings by the Federal Reserve System. Refunds of receipts are treated as deductions from gross receipts.

Offsetting collections are from other Government accounts or the public that are of a business-type or market-oriented nature. They are classified into two major categories: (1) offsetting collections credited to appropriations or fund accounts, and (2) offsetting receipts (i.e., amounts deposited in receipt accounts). Collections credited to appropriation or fund accounts normally can be used without appropriation action by Congress. These occur in two instances: (1) when authorized by law, amounts collected for materials or services are treated as reimbursements to appropriations and (2) in the three types of revolving funds (public enterprise, intra governmental, and trust); collections are netted against spending, and outlays are reported as the net amount.

Offsetting receipts in receipt accounts cannot be used without being appropriated. They are subdivided into two categories: (1) proprietary receipts - these collections are from the public and they are offset against outlays by agency and by function, and (2) intra governmental funds - these are payments into receipt accounts from Governmental appropriation or fund accounts. The transactions may be intrabudgetary when the payment and receipt both occur within the budget or from receipts from off-budget Federal entities in those cases where payment is made by a Federal entity whose budget authority and outlays are excluded from the budget totals.

Intrabudgetary transactions are subdivided into three categories: (1) interfund transactions, where the payments are from one fund group (either Federal funds or trust funds) to a receipt account in the other fund group; (2) Federal intrafund transactions, where the payments and receipts both occur within the Federal fund group; and (3) trust intrafund transactions, where the payments and receipts both occur within the trust fund group.

Offsetting receipts are generally deducted from budget authority and outlays by function, by subfunction, or by agency. There are four types of receipts, however, that are deducted from budget totals as undistributed offsetting receipts. They are: (1) agencies' payments (including payments by off-budget Federal entities) as employers into employees retirement funds, (2) interest received by trust funds, (3) rents and royalties on the Outer Continental Shelf lands, and (4) other interest (i.e., interest collected on Outer Continental Shelf money in deposit funds when such money is transferred into the budget).

#### 3. Notes on Outlays

Outlays are generally accounted for on the basis of checks issued, electronic funds transferred, or cash payments made. Certain outlays do not require issuance of cash or checks. An example is charges made against appropriations for that part of employees' salaries withheld for taxes or savings bond allotments - these are counted as payments to the employee and credits for whatever purpose the money was withheld. Outlays are stated net of offsetting collections (including receipts of revolving and management funds) and of refunds. Interest on the public debt (public issues) is recognized on the accrual basis. Federal credit programs subject to the Federal Credit Reform Act of 1990 use the cash basis of accounting and are divided into two components. The portion of the credit activities that involve a cost to the Government (mainly subsidies) is included within the budget program accounts. The remaining portion of the credit activities are in non-budget financing accounts. Outlays of off-budget Federal entities are excluded by law from budget totals. However, they are shown separately and combined with the onbudget outlays to display total Federal outlays.

#### 4. Processing

The data on payments and collections are reported by account symbol into the central accounting system. In turn, the data are extracted from this system for use in the preparation of the *MTS*.

There are two major checks which are conducted to assure consistency of the data reported:

1. Verification of payment data. The monthly payment activity reported by Federal entities on the Statements of Transactions is compared to the payment activity of Federal entities as reported by disbursing officers.

2. Verification of collection data. Reported collections appearing on Statements of Transactions are compared to deposits as reported by Federal Reserve Banks.

# 5. Other Sources of Information About Federal Government Financial Activities

- A Glossary of Terms Used in the Federal Budget Process, 2005 (Available from the U.S. Government Accountability Office, at calling 202-512-6000. This glossary provides a basic reference document of standardized definitions of terms used by the Federal Government in the budget making process).
- Daily Treasury Statement (Available on the internet at http://www.fms.treas.gov/dts/). The Daily Treasury Statement is published each working day of the Federal Government and provides data on the cash and debt operations of the Treasury.
- Monthly Statement of the Public Debt of the United States (Available on the internet at http://www.treasurydirect.gov/govt/reports/pd/mspd/mspd.htm). This publication provides detailed information concerning the public debt.
- Treasury Bulletin (Available from GPO, Washington, D.C. 20401 on a subscription or single copy and on the internet at ttps://fiscal.treasury.gov/reports-statements/treasury-bulletin/). Quarterly, contains a mix of narrative, tables, and charts on Treasury issues, Federal financial operations, international statistics, and special reports.
- Budget of the United States Government, Fiscal Year 20\_ (Available from GPO, Washington, D.C. 20401 on a subscription basis only and on the internet at http://www.access.gpo.gov/usbudget). This publication is a single volume which provides budget information and contains:

- Appendix, The Budget of the United States Government, FY 20\_\_

- The United States Budget in Brief, FY 20\_\_\_
- Analytical Perspectives
- Historical Tables
- Combined Statement of Receipts, Outlays, and Balances of the United States Government (Available from Bureau of the Fiscal Service, U.S. Department of Treasury, Washington, D.C. 20227 and on the internet at http://www.fiscal.treasury.gov/fsreports/rpt/combStmt/combStmt\_home.htm). This report includes budgetary results at the summary level and presents individual receipt and appropriation accounts at the detail level.

### **Scheduled Release**

The release date for the January 2022 Statement

will be 2:00 p.m. EST February 10, 2022.

Internet service subscribers can access the current issue of the Monthly Treasury Statement through the Bureau of the Fiscal Service's website:

 $http://www.fiscal.treasury.gov/fsreports/rpt/mthTreasStmt/mthTreasStmt_home.htm$