
Monthly Treasury Statement

Receipts and Outlays of the United States Government

For Fiscal Year 2022 Through October 31, 2021, and Other Periods





Highlight

October has been a deficit month 68 times out of the past 68 fiscal years because there are no major tax due dates in this month.

Contents

Summary	Page 5
Receipts	Page 10
Outlays	Page 11
Means of Financing	Page 25
Receipts/Outlays by Month	Page 35
Federal Trust Funds/ Securities	Page 37
Receipts by Source/Outlays by Function	
Explanatory Notes	Page 39

Introduction

The Monthly Treasury Statement of Receipts and Outlays of the United States Government (MTS) is prepared by the Bureau of the Fiscal Service, Department of the Treasury and, after approval by the Fiscal Assistant Secretary of the Treasury, is normally released on the 8th workday of the month following the reporting month. The publication is based on data provided by Federal entities, disbursing officers, and Federal Reserve banks.

AUDIENCE

The *MTS* is published to meet the needs of those responsible for or interested in the cash position of the Treasury, those who are responsible or interested in the Government's budget results; and individuals and businesses whose operations depend upon or are related to the Government's financial operations.

DISCLOSURE STATEMENT

This statement summarizes the financial activities of the Federal Government and off-budget Federal entities conducted in accordance with the Budget of the U.S. Government, i.e., receipts and outlays of funds, the surplus or deficit, and the means of financing the deficit or disposing of the surplus. Information is presented on a modified cash basis; receipts are accounted for on the basis of collections; refunds of receipts are treated as deductions from gross receipts; revolving and management fund receipts, reimbursements and refunds of monies previously expended are treated as deductions from gross outlays; and interest on the public debt (public issues) is recognized on the accrual basis. Major information sources include accounting data reported by Federal entities, disbursing officers, and Federal Reserve banks.

TRIAD OF PUBLICATIONS

The *MTS* is part of a triad of Treasury financial reports. The *Daily Treasury Statement* is published each working day of the Federal Government. It provides data on the cash and debt operations of the Treasury based upon reporting of the Treasury account balances by Federal Reserve banks. The *MTS* is a report of Government receipts and outlays, based on agency reporting. The *Combined Statement of Receipts, Outlays, and Balances of the United States Government* is the official publication of the detailed receipts and outlays of the Government. It is published annually in accordance with legislative mandates given to the Secretary of the Treasury.

DATA SOURCES AND INFORMATION

The Explanatory Notes section of this publication provides information concerning the flow of data into the *MTS* and sources of information relevant to the *MTS*.

Figure 1. Receipts, Outlays, and Surplus/Deficit for October 2021

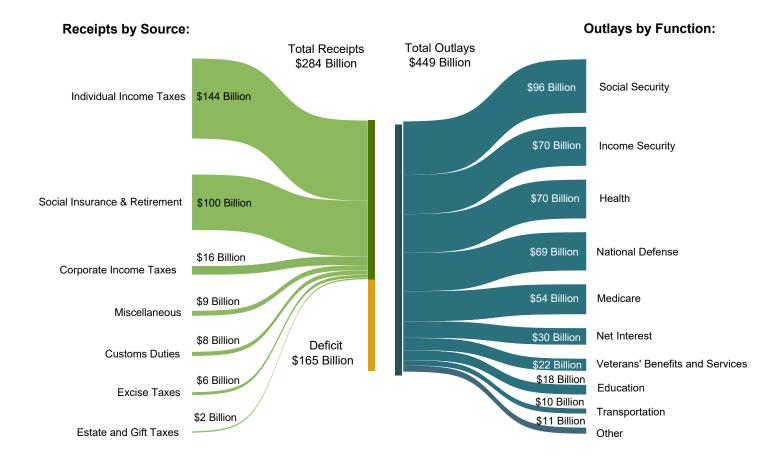


Figure 2. Cumulative Receipts, Outlays, and Surplus/Deficit through Fiscal Year 2022

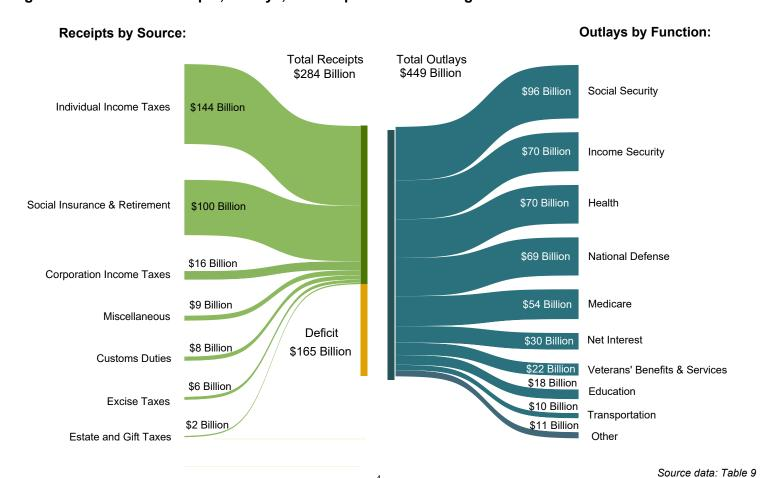


Table 1. Summary of Receipts, Outlays, and the Deficit/Surplus of the U.S. Government, Fiscal Years 2021 and 2022, by Month [\$ millions]

	įψ minionsj	[\$ minons]						
Period	Receipts	Outlays	Deficit/Surplus (-)					
FY 2021								
October	237,697	521,768	284,071					
November	219,553	364,819	145,266					
December	346,119	489,682	143,562					
January	384,651	547,483	162,832					
February	248,314	559,236	310,922					
March	267,614	927,217	659,603					
April	439,186	664,766	225,579					
May	463,745	595,698	131,953					
June	449,199	623,359	174,161					
July	262,000	564,050	302,050					
August	268,378	439,013	170,635					
September	459,523	¹521,138	61,615					
Year-to-Date	4,045,979	6,818,229	2,772,250					
FY 2022								
October	283,927	448,983	165,055					
Year-to-Date	283,927	448,983	165,055					

¹ Outlays increased by \$71 million due to additional reporting by the Department of Education.

Table 2. Summary of Budget and Off-Budget Results and Financing of the U.S. Government, October 2021 and Other Periods [\$ millions]

Classification	This Month	Current Fiscal Year to Date	Budget Estimates Full Fiscal Year ¹	Comparable Prior Period Year to Date (2021)	Budget Estimates Next Fiscal Year (2023) ¹
Total On-Budget and Off-Budget Results:					
Total Receipts	283,927	283,927	4,174,197	237,697	4,641,026
On-Budget Receipts	212,635	212,635	3,141,598	168,234	3,569,434
Off-Budget Receipts	71,292	71,292	1,032,599	69,463	1,071,592
Total Outlays	448,983	448,983	6,011,148	521,768	6,012,960
On-Budget Outlays	365,312	365,312	4,930,558	439,355	4,870,518
Off-Budget Outlays	83,671	83,671	1,080,590	82,413	1,142,442
Total Surplus (+) or Deficit (-)	-165,055	-165,055	-1,836,951	-284,071	-1,371,934
On-Budget Surplus (+) or Deficit (-)	-152,677	-152,677	-1,788,960	-271,120	-1,301,084
Off-Budget Surplus (+) or Deficit (-)	-12,379	-12,379	-47,991	-12,950	-70,850
Total On-Budget and Off-Budget Financing	165,055	165,055	1,836,951	284,071	1,371,934
Means of Financing:					
Borrowing from the Public	356,602	356,602	2,098,073	78,616	1,418,298
Reduction of Operating Cash, Increase (-)	-62,863	-62,863		182,881	
By Other Means	-128,684	-128,684	-261,122	22,574	-46,364

¹ These estimates are based on the FY 2022 Budget, released by the Office of Management and Budget on May 28, 2021.

Note: Details may not add to totals due to rounding.

... No Transactions

Figure 3. Monthly Receipts, Outlays, and Budget Deficit/Surplus of the U.S. Government, Fiscal Years 2021 and 2022

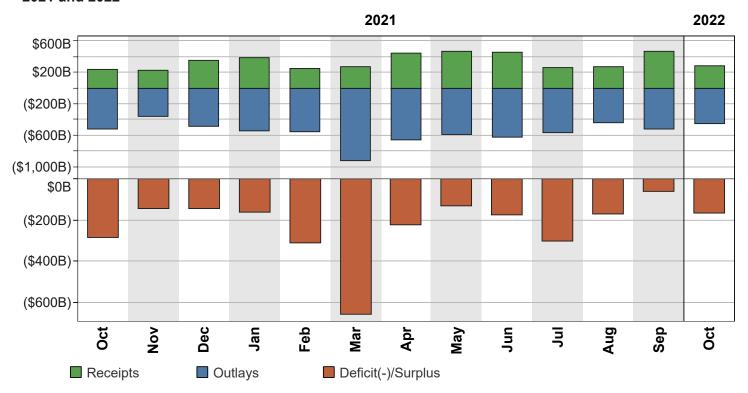


Figure 4. Monthly Receipts, Outlays, and Budget Deficit/Surplus of the U.S. Government, Cumulative, Fiscal Years 2021 and 2022

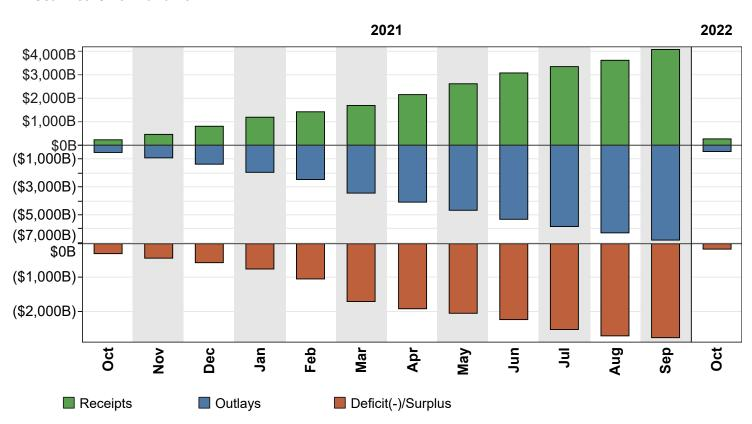


Figure 5. Receipts of the U.S. Government, by Source, Fiscal Year 2022

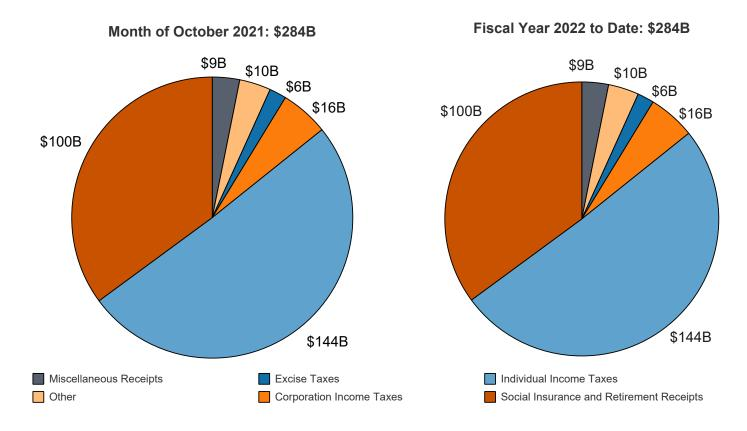
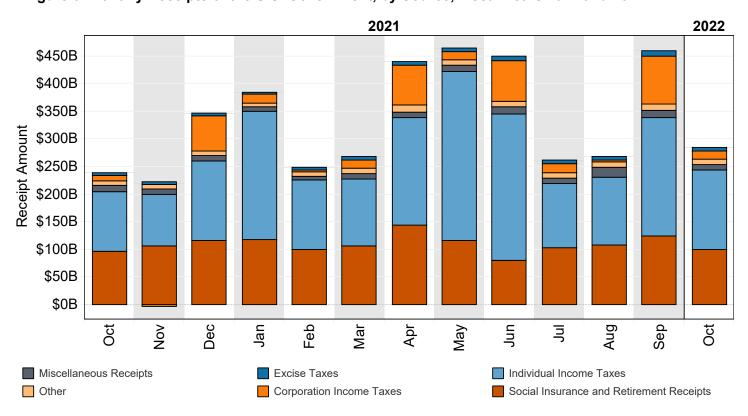


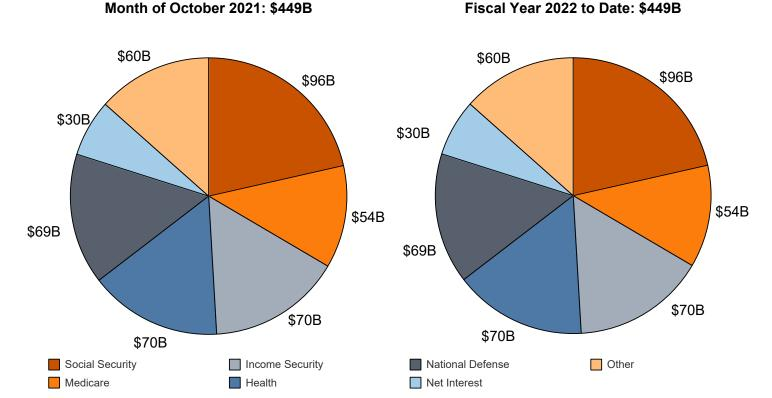
Figure 6. Monthly Receipts of the U.S. Government, by Source, Fiscal Years 2021 and 2022



[&]quot;Other" Includes: Customs Duties and Estate and Gift Taxes

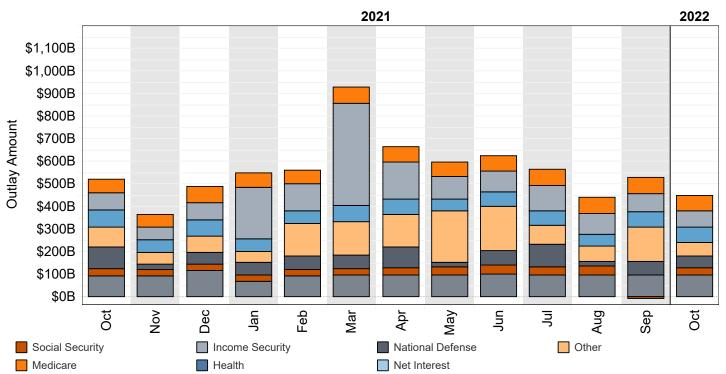
^{*}Disclaimer: Other category is subject to change due to negative balances held.

Figure 7. Outlays of the U.S. Government, by Source, Fiscal Year 2022



^{*}Disclaimer: Other category is subject to change due to negative balances held.

Figure 8. Monthly Outlays of the U.S. Government, by Source, Fiscal Years 2021 and 2022



[&]quot;Other" Includes: Administration of Justice, Agriculture, Community and Regional Development, Education, Training, Employment, and Social Services, Energy, General Government, General Science, Space, and Technology, International Affairs, Natural Resources and Environment, Transportation, Undistributed Offsetting Receipts, Veterans' Benefits and Services.

Note: Details may not add to totals due to rounding

Table 3. Summary of Receipts and Outlays of the U.S. Government, October 2021 and Other Periods [\$ millions]

[\$ millions]											
Classification	This Month	Current Fiscal Year to Date	Comparable Prior Period Year to Date	Budget Estimates Full Fiscal Year¹							
Budget Receipts											
Individual Income Taxes	143,908	143,908	108,748	2,038,575							
Corporation Income Taxes	15,707	15,707	9,152	370,985							
Social Insurance and Retirement Receipts:											
Employment and General Retirement (Off-Budget)	71,292	71,292	69,463	1,032,599							
Employment and General Retirement (On-Budget)	25,296	25,296	23,992	363,818							
Unemployment Insurance	2,433	2,433	1,891	59,451							
Other Retirement	571	571	522	6,145							
Excise Taxes	5,586	5,586	4,747	84,277							
Estate and Gift Taxes	2,458	2,458	2,149	20,781							
Customs Duties	7,770	7,770	6,156	57,383							
Miscellaneous Receipts	8,908	8,908	10,878	140,183							
Total Receipts	283,927	283,927	237,697	4,174,197							
(On-Budget)	212,635	212,635	168,234	3,141,598							
(Off-Budget)	71,292	71,292	69,463	1,032,599							
Budget Outlays		-									
Legislative Branch	508	508	505	6,130							
Judicial Branch	815	815	810	9,250							
Department of Agriculture	25,867	25,867	31,857	230,131							
Department of Commerce	801	801	1,282	26,415							
Department of DefenseMilitary Programs	65,482	65,482	76,530	729,445							
Department of Education	14,669	14,669	7,709	202,398							
Department of Energy	3,434	3,434	3,235	50,910							
Department of Health and Human Services	120,507	120,507	157,909	1,662,192							
Department of Homeland Security	6,339	6,339	13,079	76,122							
Department of Housing and Urban Development	4,689	4,689	3,876	64,950							
Department of the Interior	1,275	1,275	1,208	21,079							
Department of Justice	2,760	2,760	2,597	41,583							
Department of Labor	2,094	2,094	22,852	109,039							
Department of State	2,184	2,184	3,493	33,575							
Department of Transportation	7,644	7,644	7,943	132,207							
Department of the Treasury:											
Interest on Treasury Debt Securities (Gross)	18,939	18,939	20,076	480,403							
Other	34,430	34,430	16,213	454,701							
Department of Veterans Affairs	21,933	21,933	29,924	290,032							
Corps of Engineers	649	649	847	10,770							
Other Defense Civil Programs	6,895	6,895	11,663	72,009							
Environmental Protection Agency	786	786	813	22,219							
Executive Office of the President	48	48	44	544							
General Services Administration	-67	-67	56	2,249							
International Assistance Programs	2,088	2,088	1,036	24,267							
National Aeronautics and Space Administration	1,765	1,765	1,993	24,332							
National Science Foundation	644	644	600	10,461							
Office of Personnel Management	9,365	9,365	8,888	111,838							
Small Business Administration	2,333	2,333	2,476	9,545							
Social Security Administration	101,055	101,055	102,355	1,268,754							
Independent Agencies	6,338	6,338	4,833	42,921							
Allowances				59,061							
Undistributed Offsetting Receipts:		2 2 2 2									
Interest	9,958	9,958	11,168	-124,570							
Other Total Outlave	-27,243	-27,243	-26,101 521 768	-143,814 6 011 148							
Total Outlays	448,983	448,983	521,768	6,011,148							
(On-Budget)	365,312	365,312	439,355	4,930,558							
(Off-Budget)	83,671	83,671	82,413	1,080,590							
Surplus (+) or Deficit (-) (On-Budget)	-165,055 -152,677	-165,055 -152,677	-284,071 -271,120	-1,836,951 -1,788,960							
(Off-Budget)	-132,877	-12,379	-12,950	-47,991							
(on Dauget)	-12,313	-12,513	-12,330	- 							

¹ These estimates are based on the FY 2022 Budget, released by the Office of Management and Budget on May 28, 2021.

^{...} No Transactions

Table 4. Receipts of the U.S. Government, October 2021 and Other Periods

	[\$ millions]						T =			
		This Month		Current	Fiscal Year	to Date	Prior F	iscal Year t	o Date	
Classification	Gross Receipts	Refunds (Deduct)	Receipts	Gross Receipts	Refunds (Deduct)	Receipts	Gross Receipts	Refunds (Deduct)	Receipts	
Individual Income Taxes										
Withheld	117,897			117,897			87,725			
Presidential Election Campaign Fund	1			1			1			
Other	36,170			36,170			32,665			
Total Individual Income Taxes	154,068	10,160	143,908	154,068	10,160	143,908	120,392	11,644	108,748	
Corporation Income Taxes	20,720	5,014	15,707	20,720	5,014	15,707	14,914	5,762	9,152	
Social Insurance and Retirement Receipts:										
Employment and General Retirement:										
Federal Old-Age and Survivors Insurance Trust Fund:										
Federal Insurance Contributions Act Taxes	60,639		60,639	60,639		60,639	59,085		59,085	
Self-Employment Contributions Act Taxes	304		304	304		304	295		295	
Total Federal Old-Age and Survivors Insurance Trust Fund	60,943		60,943	60,943		60,943	59,380		59,380	
Federal Disability Insurance Trust Fund:										
Federal Insurance Contributions Act Taxes	10,297	·	10,297	10,297		10,297	10,033		10,033	
Self-Employment Contributions Act Taxes	52		52			52			-	
Total Federal Disability Insurance Trust Fund	10,349		10,349			10,349			10,083	
Federal Hospital Insurance Trust Fund:		=======================================	-,	-,		-,	-,		-,	
Federal Insurance Contributions Act Taxes	24,738		24,738	24,738		24,738	23,544		23,544	
Self-Employment Contributions Act Taxes	136		136			400			400	
Total Federal Hospital Insurance Trust Fund	24,874		24,874			24,874			23,674	
·	24,074		24,014	24,014		24,014	25,014		25,074	
Railroad Retirement:	000	/++\	000		/++\	000	400	/++\	100	
Rail Pension and Supplemental Annuity	208	٠,	208		(**)	208		` ,	166	
Social Security Equivalent Account	215		215		. ,	215		. ,		
Total Employment and General Retirement	96,588	(**)	96,588	96,588	(**)	96,588	93,455	(**)	93,455	
Unemployment Insurance:										
Deposits by States	2,183		2,183	2,183		2,183	1,706		1,706	
Federal Unemployment Taxes	217		217	217		217	184	8	176	
Railroad Unemployment Taxes	32		32	32		32	9		9	
Total Unemployment Insurance	2,433		2,433	2,433		2,433	1,899	8	1,891	
Other Retirement:										
Federal Employees' RetirementEmployee Share	569		569	569		569	519		519	
Non-Federal Employees Retirement	2		2	. 2		0	3		^	
Total Other Retirement	571		F74			F74	522		522	
Total Social Insurance and Retirement Receipts	99,591			99,591	(**)		95,876	8		
Excise Taxes:		. ,	,	/	· · · · ·	,	,-		,	
Miscellaneous Excise Taxes	4,447	93	4,354	4,447	93	4,354	3,882	131	3,751	
Airport and Airway Trust Fund	322		,			,			-, -	
Highway Trust Fund	917				15			15		
Black Lung Disability Trust Fund	7		_			_			_	
Total Excise Taxes	5,693									
Estate and Gift Taxes	2,533									
Customs Duties	8,381									
	0,301	611	7,770	0,301	011	7,770	6,851	695	0,130	
Miscellaneous Receipts:										
Deposit of Earnings, Federal Reserve System	6,851									
Universal Service Fund	707									
All Other	1,351				1					
Total Miscellaneous Receipts	8,909									
Total Receipts	299,895	15,968	283,927	299,895	15,968	283,927	256,033	18,335	237,697	
Total On-Budget	228,603	15,968	212,635	228,603	15,968	212,635	186,570	18,335	168,234	
Total Off-Budget	71,292		71,292	71,292		71,292	69,463		69,463	

Note: Details may not add to totals due to rounding.

... No Transactions

(**) Less than absolute value of \$500,000

Table 5. Outlays of the U.S. Government, October 2021 and Other Periods

[\$ millions]										
		This Month		Current	Fiscal Year	to Date	Prior I	Fiscal Year to	Date	
Classification	Gross Outlays	Applicable Receipts	Outlays	Gross Outlays	Applicable Receipts	Outlays	Gross Outlays	Applicable Receipts	Outlays	
Legislative Branch:										
Senate	102	,	101	102	()	101	94	()	94	
House of Representatives	127	. ,	127	127	. ,	127	119	. ,	119	
Joint Items	2		2			2			2	
Capitol Police	38		38	38		38	37		37	
Congressional Budget Office	5		5	5		5			4	
Architect of the Capitol	53	٠,	53	53	. ,	53	82	. ,	82	
Library of Congress Government Publishing Office	56 61		56 61	56 61		56 61	55 53	. ,	54 53	
Government Accountability Office	56		56	56		56	48		48	
United States Tax Court	50		5	5		5	5		40	
Other Legislative Branch Agencies	6		6			6	7		7	
Proprietary Receipts from the Public		. 1	-1			-1				
Intrabudgetary Transactions	-1		-1	-1		-1	-1		-1	
TotalLegislative Branch	510		508	510	2	508	507		505	
Judicial Branch:										
Supreme Court of the United States	12	·	12	12		12	13		13	
Courts of Appeals, District Courts, and Other Judicial										
Services	811		811	811		811	795		795	
Other	38		38	38		38	90		90	
Proprietary Receipts from the Public		. 12	-12		12	-12		. 71	-71	
Intrabudgetary Transactions	-33		-33	-33		-33	-16		-16	
TotalJudicial Branch	827	12	815	827	12	815	882	71	810	
Department of Agriculture:										
Agricultural Research Service	124		124	124		124	124		124	
National Institute of Food and Agriculture:										
Research and Education Activities	69		69	69		69	56		56	
Extension Activities	36		36	36		36	39		39	
Other	11		11	11		11	9		9	
Animal and Plant Health Inspection Service	111		111	111		111	96		96	
Food Safety and Inspection Service	80		80	80		80	78		78 161	
Agricultural Marketing Service Risk Management Agency:	147		147	147		147	161		10	
Administrative and Operating Expenses	5		5	5		5	5		Ę	
Federal Crop Insurance Corporation Fund	1,700		2,367	1,700		2,367	2,985		1,924	
Farm Service Agency:	1,700		2,007	1,700		2,001	2,000	1,001	1,02	
Salaries and Expenses	103	1	103	103		103	51		51	
USDA Supplemental Assistance	(**)		(**)	(**)		(**)	(**)		(**	
Agricultural Disaster Relief Fund	(**)		(**)	(**)		(**)	(**)		(**)	
Commodity Credit Corporation	4,343		4,186	4,343		4,186	8,148		7,742	
Tobacco Trust Fund	(**)		(**)	(**)		(**)				
Agricultural Credit Insurance Fund	3		1	3		1	64			
Other	7		7	7		7	7		-	
TotalFarm Service Agency	4,454	158	4,297	4,454	158	4,297	8,270	408	7,862	
Natural Resources Conservation Service:										
Conservation Operations	80		80	80		80	73		73	
Farm Security and Rural Investment Programs	213		213	213		213	483		483	
Other	18		18	18		18	49		49	
Rural Development	-26		-26	-26		-26	-29		-29	
Rural Housing Service:										
Rural Housing Insurance Fund	78		40			40				
Rental Assistance Program	112		112			112			165	
Other	16	i	16	16		16	16		16	
Rural Utilities Service:			4.0							
Rural Electrification and Telecommunications Fund	79		10			10 75				
Other						75 175				
Foreign Agricultural Service	175		175	175		1/5	121		121	
Food and Nutrition Service:	10.0=		10.00	10.00		40.00	6.00		0.00	
Supplemental Nutrition Assistance Program	13,381		13,381	13,381		13,381	8,991		8,991	
Child Nutrition Programs	3,050		3,050	3,050		3,050	1,501		1,50	
Special Supplemental Nutrition Program for Women,	445		445	4.45		445	400		404	
Infants, and Children (WIC) Other	445 129		445 129	445 129		445 129	438 121		438 121	
TotalFood and Nutrition Service	17,005		17,005	17,005		17,005	11,052		11,052	
Total Tool and Nathtion Gervice	17,000		17,005	17,005		17,005	11,032		11,032	

Table 5. Outlays of the U.S. Government, October 2021 and Other Periods - Continued
[\$ millions]

•		[\$ millio	ns]						
		This Month		Current	Fiscal Year	to Date	Prior Fiscal Year to Date		
Classification	Gross Outlays	Applicable Receipts	Outlays	Gross Outlays	Applicable Receipts	Outlays	Gross Outlays	Applicable Receipts	Outlays
Department of Agriculture: - Continued Forest Service:									
National Forest System	140)	140	140)	140	123		12
Capital Improvement and Maintenance	18		18	18		18			4
Wildland Fire Management	53	1	531	531		531	584		58
Forest Service Permanent Appropriations	11	1	11	11		11	16		1
Other	11		111	111		111	52		5
TotalForest Service	81		811	811		811	821		82
Other	248		220	248		220	8,715		-,
Proprietary Receipts from the Public	(**		-159	(**)		-159	(**)	90	
Intrabudgetary Transactions	29		29	29		29			4
TotalDepartment of Agriculture	25,582	2 -285	25,867	25,582	-285	25,867	33,485	1,628	31,85
Department of Commerce:									
Economic Development Administration	68		68	68		68			5
Bureau of the Census	152	_	152			152			66
International Trade Administration National Oceanic and Atmospheric Administration	35 452		35 449	35 452		35 449			39
National Institute of Standards and Technology	86	_	86	86		86			8
National Telecommunications and Information Administration	1:		15	15		15			1
Other			-4	1	, ,	-4		8	
Proprietary Receipts from the Public		/**\	(**)		/**\	(**)			-
Intrabudgetary Transactions	(**		(**)	(**)		(**)	(**)		(**
Offsetting Governmental Receipts		. (**)	(**)		. (**)	(**)		(**)	(**
TotalDepartment of Commerce	809	9 8	801	809	8	801	1,290	8	
Department of DefenseMilitary Programs:		:							
Military Personnel:									
Department of the Army	7,862		7,862	7,862		7,862			9,839
Department of the Navy	7,33		7,335	7,335		7,335	8,597		8,59
Department of the Air Force	4,919		4,919	4,919		4,919	6,428		6,42
Defense Agencies	10,569		10,569	10,569		10,569	9,845		9,84
TotalMilitary Personnel	30,686		30,686	30,686		30,686	34,709		34,70
Operation and Maintenance:	4.000	,	4.000	4.000		4.000	E 050		F 05
Department of the Army Department of the Navy	4,889 5,574		4,889 5,574	4,889 5,574		4,889 5,574	5,959 5,873		5,959 5,873
Department of the Navy Department of the Air Force	4,969		4,969	4,969		4,969	4,948		4,94
Defense Agencies	6,01		6,011	6,011		6,011	6,189		6,189
TotalOperation and Maintenance	21,442		21,442	21,442		21,442			22,969
International Reconstruction and Other Assistance:				,			,		
Department of the Army							(**)		(**
Procurement:							. ,		`
Department of the Army	1,595	5	1,595	1,595		1,595	1,979		1,979
Department of the Navy	4,010		4,010	4,010		4,010	4,382		4,38
Department of the Air Force	2,543		2,543	2,543		2,543	2,381		2,38
Defense Agencies	53 ⁻	1	531	531		531	587		58
TotalProcurement	8,679		8,679	8,679		8,679	9,329		9,32
Research, Development, Test, and Evaluation:									
Department of the Army	-81		-811	-811		-811	409		409
Department of the Navy	1,229		1,229	1,229		1,229			
Department of the Air Force	3,236		3,236	3,236		3,236			4,42
Defense Agencies	1,678		1,678	1,678		1,678			1,830
TotalResearch, Development, Test, and Evaluation	5,332	2	5,332	5,332		5,332	7,952		7,95
Military Construction:									
Department of the Army	337		337	337		337	384		38
Department of the Air Force	217 128		217 125	217 125		217 125			16 ⁻ 21!
Department of the Air Force Defense Agencies	150	,	150	150		150			25:
TotalMilitary Construction	829		829	829		829			1,020
Family Housing:	32.		020	020		020	1,020		1,52
Department of the Army	30)	30	30)	30	23		2
Department of the Navy	38		38			38			2
Department of the Air Force	20		23			23			2
Defense Agencies		3	8			8			1
Revolving and Management Funds:									

Table 5. Outlays of the U.S. Government, October 2021 and Other Periods - Continued [\$ millions]

		[\$ millio	ns]						
		This Month		Current	Fiscal Year	to Date	Prior I	iscal Year to	o Date
Classification	Gross Outlays	Applicable Receipts	Outlays	Gross Outlays	Applicable Receipts	Outlays	Gross Outlays	Applicable Receipts	Outlays
Department of DefenseMilitary Programs: - Continued									
Department of the Navy	10)	10	10		10	15		15
Defense Agencies:									
Working Capital Fund	-1,519	9	-1,519	-1,519		-1,519	223		223
Other	55		55	55		55	-33		0.0
Allowances							(**)		/**
Trust Funds:							,		
Department of the Army	1	1	1	1		1	(**)		(**
Department of the Navy	3	3	3	3		3			
Department of the Air Force	(**)		(**)	(**)		(**)	(**)		/**
Defense Agencies	38		38			38	19		19
Proprietary Receipts from the Public:									
Department of the Army		27	27		27	27		-300	300
Department of the Navy		. 4	-4		. 4	-4		4.0	19
Department of the Air Force		. 1	-1		. 1	-1		-10	10
Defense Agencies		. 169	-169		. 169	-169		89	-89
Intrabudgetary Transactions:									
Department of the Army	(**))	(**)	(**)		(**)	-2		-:
Department of the Navy	-12		-12			-12	-1		
Department of the Air Force	21		21	21		21	1		
Defense Agencies	-36		-36	-36		-36	1		
Offsetting Governmental Receipts:				•					
Department of the Army								(**)	(**
TotalDepartment of DefenseMilitary Programs	65,629	147	65,482	65,629	147	65,482	76,290	-240	76,530
Department of Education:		:			!				
Office of Elementary and Secondary Education:									
Accelerating Achievement and Ensuring Equity	1,403	3	1,403	1,403		1,403	1,166		1,166
Impact Aid	213		213			213	(**)		/**
Education Improvement Programs	449		449	449		449	288		288
Other	7,107	7	7,107	7,107		7,107	1,564		4.50
TotalOffice of Elementary and Secondary Education	9,173		9,173	9,173		9,173	3,018		3,018
Office of Innovation and Improvement	77	7	77	77		77	64		64
Office of English Language Acquisition	96		96	96		96	63		63
Office of Special Education and Rehabilitative Services:									
Special Education	881	1	881	881		881	1,113		1,113
Rehabilitation Services and Disability Research	285	5	285	285		285	267		00-
Special Institutions for Persons with Disabilities	21		21	21		21	9		,
Office of Vocational and Adult Education	158		158	158		158	133		400
Office of Postsecondary Education:		-							
Higher Education	191	1	191	191		191	189		189
Other	(**)		(**)	(**)		(**)	50		
TotalOffice of Postsecondary Education	191		191	191		191	239		
<u> </u>	131	()	131	131		191	200		
Office of Federal Student Aid:									
Student Financial Assistance	2,443			2,443		2,443	2,627		
Student Aid Administration	114					114	106		
Federal Direct Student Loans	2,861			2,861		2,861	934		
Federal Family Education Loans	-7		-7			-7			-9
Other	15	` '	14	15	. ,	14	9	. ,	
TotalOffice of Federal Student Aid	5,426	6 (**)	5,426	5,426	(**)	5,426	3,668	(**)	3,668
Institute of Education Sciences	27	7	27	27		27	41		4
Departmental Management	50)	50	50		50	49		49
Other	12	2	12	12	·	12	84		84
Proprietary Receipts from the Public		. 1,801	-1,801		1,801	-1,801		1,036	-1,036
Intrabudgetary Transactions	75	5	75	75		75	-4		-4
TotalDepartment of Education	16,469	1,801	14,669	16,469	1,801	14,669	8,746	1,037	7,709
Department of Energy:									
National Nuclear Security Administration:									
Naval Reactors	131			131		131	106		
Weapons Activities	1,249		1,249	1,249		1,249	1,211		1,211
Defense Nuclear Nonproliferation	177	7	177	177		177	149		149
Other	31	l	31	31		31	31		3′
Environmental and Other Defense Activities:	_								
Defense Environmental Cleanup	539	9	539	539		539	492		492

Table 5. Outlays of the U.S. Government, October 2021 and Other Periods - Continued

		[\$ millio	ns]			_				
		This Month		Curren	t Fiscal Year	to Date	Prior Fiscal Year to Date			
Classification	Gross Outlays	Applicable Receipts	Outlays	Gross Outlays	Applicable Receipts	Outlays	Gross Outlays	Applicable Receipts	Outlays	
Department of Energy: - Continued										
Other Defense Activities	77	,	77	77	·····	77	90		90	
Defense Nuclear Waste Disposal	(**)		(**)	(**))	(**)	(**)		(**	
Energy Programs:										
Science	664		664	664		664				
Energy Supply	167		167	167	•		166			
Energy Efficiency and Renewable Energy	174		174	174 57			182 56		-	
Fossil Energy Research and Development Uranium Enrichment Decontamination and Decommissioning	57		57	5/	·	57	50		56	
Fund	35	i	35	35	5	35	61		6	
Advanced Technology Vehicles Manufacturing Loan Program	(**)		(++)	(**)		/++\	(**)		/**	
Title 17 Innovative Technology Loan Guarantee Program	3		3			3				
Other	129) 1	128	129) 1	128	127	6		
TotalEnergy Programs	1,229	1	1,229	1,229	1	1,229	1,354	6	1,348	
Power Marketing Administration	480	319	161	480	319	161	324			
Departmental Administration	38		38	38			44			
Proprietary Receipts from the Public										
Intrabudgetary Transactions	-112		-112	-112		-112		:		
TotalDepartment of Energy	3,840	406	3,434	3,840	406	3,434	3,695	459	3,23	
Department of Health and Human Services:										
Food and Drug Administration	121		120	121			127			
Health Resources and Services Administration Indian Health Service	1,254 527		1,254 527	1,254 527			1,245 880		00/	
Centers for Disease Control and Prevention	1,050		1,050			1,050	801		004	
National Institutes of Health	3,309		3,309	3,309			3,015		0.047	
Substance Abuse and Mental Health Services Administration	608		608	608		608	464		10	
Agency for Healthcare Research and Quality	27		27	27	·	27	30		30	
Centers for Medicare and Medicaid Services:		<u> </u>								
Grants to States for Medicaid	43,372		43,372	43,372	2	43,372	41,626		41,626	
Payments to Health Care Trust Funds	32,576	····	32,576	32,576	····	32,576	38,428		38,428	
Children's Health Insurance Fund	1,159		1,159	1,159		1,159	1,274			
State Grants and Demonstrations	31		31	31		31	21		2′	
Federal Hospital Insurance Trust Fund:										
Benefit Payments	24,982		24,982	24,982		24,982	,			
Administrative Expenses	294		294	294			279			
TotalFederal Hospital Insurance Trust Fund	25,276			25,276		25,276	38,636		444	
Health Care Fraud and Abuse Control	140)	140	140)	140	116		116	
Federal Supplementary Medical Insurance Trust Fund:	00.000		00.000	00.000		00.000	47.000		47.00	
Benefit Payments	33,092 321		33,092 321	33,092 321		33,092 321	47,896			
Administrative Expenses Medicare Prescription Drugs:	321		321	321		321	328	•••••	328	
Benefit Payments	6,610)	6,610	6,610)	6,610	20,483		20,483	
TotalFederal Supplementary Medical Insurance Trust			-,	-,			_0,:00			
Fund	40,022	2	40,022	40,022	2	40,022	68,707		68,707	
Other	2,602		2,602	2,602	·····	2,602	2,906		2,906	
TotalCenters for Medicare and Medicaid Services	145,177		145,177	145,177		145,177	191,714		191,714	
Administration for Children and Families:									141,11	
Temporary Assistance for Needy Families	1,265	j	1,265	1,265	5	1,265	1,540		1,540	
Contingency Fund	11			11			1			
Payments to States for Child Support Enforcement and										
Family Support Programs	261		261	261		261	239		239	
Low Income Home Energy Assistance	483		483			483				
Refugee and Entrant Assistance	493			493						
Child Care Entitlement to States	213	3	213	213	3	213	231		23	
Payments to States for the Child Care and Development Block Grant	1,354	L	1,354	1,354	1	1,354	506		506	
Social Services Block Grant	1,354		1,354						^	
Children and Families Services Programs	1,109		4 400	1,109		4 400			4 40	
Payments to States for Foster Care and Adoption	1,100		.,100	1,100		.,.00	.,120		1,12	
Assistance	759		759	759		759	875		875	
Other	57		57	57			38		38	
TotalAdministration for Children and Families	6,072		6,072	6,072		6,072	5,045		5,045	
Administration for Community Living	190)	190	190)	190	243		243	

Table 5. Outlays of the U.S. Government, October 2021 and Other Periods - Continued
[\$ millions]

•		[\$ millio	ns]						
		This Month		Current	Fiscal Year	to Date	Prior Fiscal Year to Date		
Classification	Gross Outlays	Applicable Receipts	Outlays	Gross Outlays	Applicable Receipts	Outlays	Gross Outlays	Applicable Receipts	Outlays
Department of Health and Human Services: - Continued									
Departmental Management	6,206	·	6,206	6,206		6,206	4,051		4,051
Other	78	3	78	78		78	157		157
Proprietary Receipts from the Public		. 11,451	-11,451		11,451	-11,451		11,403	-11,403
Intrabudgetary Transactions:									
Payments for Health Insurance for the Aged: Federal Supplementary Medical Insurance Trust Fund	-32,570	1	-32,570	-32,570)	-32,570	-38,426		-38,426
Payments for Tax and Other Credits:	-52,570)	-32,370	-32,370		-32,370	-30,420		-50,420
Federal Hospital Insurance Trust Fund	-6	3	-6	-6	i	-6	-5		-{
Other	-84	1	-84	-84		-84	-29		-29
TotalDepartment of Health and Human Services	131,958	3 11,451	120,507	131,958	11,451	120,507	169,312	11,403	157,909
Department of Homeland Security:		:							
Departmental Management and Operations	121	l	121	121		121	120		120
Citizenship and Immigration Services	296	3	296	296		296	326		326
United States Secret Service	161		161	161		161	146		146
Transportation Security Administration	269		269			269			380
Immigration and Customs Enforcement	710		710			710	680		680
U.S. Customs and Border Protection United States Coast Guard	1,276 887		1,274 887			1,274 887	1,290 1,434		1,289 1,434
National Protection and Programs Directorate	151		151	151		151	1,434		1,434
	15		101	101		101	104		102
Federal Emergency Management Agency: State and Local Programs	(**	١	(**)	(**)		(**)	1		1
Firefighter Assistance Grants	1	•	1			1	4		4
Disaster Relief	2,778		2,778			2,778	9,144		9,144
National Flood Insurance Fund	355		287	355		287	151		45
Other	81	l	81	81		81	109		109
TotalFederal Emergency Management Agency	3,217	7 68	3,148	3,217	68	3,148	9,409	107	9,302
Science and Technology	62	2	62	62		62	52		52
Domestic Nuclear Detection Office	29	9	29	29		29	32		32
Other	42	2	42	42	·····	42	39		39
Proprietary Receipts from the Public			-109			-109			-113
Intrabudgetary Transactions	62		62			62			-133
Offsetting Governmental Receipts			-766			-766			-639
TotalDepartment of Homeland Security	7,284	1 944	6,339	7,284	944	6,339	13,938	860	13,079
Department of Housing and Urban Development:									
Public and Indian Housing Programs:	0.000	`	0.000	0.000		0.000	0.405		0.405
Tenant Based Rental Assistance	2,206	ı	2,206			2,206	2,105		2,105
Housing Certificate Fund Public Housing Capital Fund	243		243			243	9 194		194
Public Housing Operating Fund	556	•	556			556	448		448
Revitalization of Severely Distressed Public Housing	330)	330	330		330	440	•••••	770
(Hope VI)	(**))	(**)	(**)		(**)	(**)		(**)
Native American Housing Block Grant	47		47			47			48
Other	16	3	16	16		16	10		10
TotalPublic and Indian Housing Programs	3,069		3,069	3,069		3,069	2,815		2,815
Community Planning and Development:	-								
Housing Opportunities for Persons with AIDS	16	·····	16	16		16	28		28
Community Development Fund	548		548			548			481
Home Investment Partnership Program	77		77			77			64
Neighborhood Stabilization Program		2 -	2			2			2
Homeless Assistance Grants Other	305 15	-	305 15			305 15			190 22
TotalCommunity Planning and Development	963		963			963			787
Housing Programs:	300		903	300		903	101		101
Credit Accounts:									
FHA-Mutual Mortgage Insurance Fund, Program Account	10)	10	10		10	8		8
FHA-Mutual Mortgage Insurance Capital Reserve Account	-668		-668			-668			-969
FHA-Mutual Mortgage and Cooperative Housing Insurance									
Fund, Liquidating Account	(**)) 1	-1	(**)	1	-1	(**)	-3	4
FHA-General and Special Risk Fund, Liquidating Account	7		-27			-27	6		
Housing for the Elderly or Handicapped Fund,									
Liquidating Account	(**)		-15	٠,,		-15	٠,		-12
HUD Project-Based Rental Assistance	1,138	3	1,138	1,138		1,138	1,092		1,092

Table 5. Outlays of the U.S. Government, October 2021 and Other Periods - Continued

		[\$ millio	ns]							
		This Month		Current	Fiscal Year	to Date	Date Prior Fiscal Year to Date			
Classification	Gross Outlays	Applicable Receipts	Outlays	Gross Outlays	Applicable Receipts	Outlays	Gross Outlays	Applicable Receipts	Outlays	
Department of Housing and Urban Development: - Continued		_								
Housing for the Elderly	67	`	67	67		67	62		62	
Housing for Persons with Disabilities	18		18	18 4		18	17 7		1	
Other Assisted Housing Programs Other	3		1	3		1	3		:	
TotalHousing Programs	580		530	580		530	224		18	
Government National Mortgage Association:										
Guarantees of Mortgage-Backed Securities	5	5 (**)	5	5	(**)	5	-5	(**)		
Management and Administration	157		157	157	` '	157	149		14	
Other	21	1	21	21		21	13		1	
Proprietary Receipts from the Public:										
FHA-General and Special Risk Fund			-52			-52				
Other		. ,	(**)		()	(**)		(**)	(**	
Intrabudgetary Transactions Officetting Covernmental Receipts	-1	4	-1 -1	-1	4	-1 -1	3		-	
Offsetting Governmental Receipts	4 700			4.700			2.007			
TotalDepartment of Housing and Urban Development	4,793	3 104	4,689	4,793	104	4,689	3,987	111	3,87	
Department of the Interior:										
Land and Minerals Management: Bureau of Land Management:										
Management of Lands and Resources	99	9	99	99		99	78		7	
Other	24		17	24		17	20			
Bureau of Ocean Energy Management	11		11	11		11	15		1	
Office of Surface Mining Reclamation and Enforcement	40)	40	40		40	45		4	
TotalLand and Minerals Management	174	1 7	167	174	. 7	167	158	6	15	
Water and Science:										
Bureau of Reclamation:										
Water and Related Resources	95		95	95		95	95		9	
Other	31	•	26	31		26	39		-5	
Central Utah Project	1	-	1	1		1	(**)			
United States Geological Survey TotalWater and Science	115		115 237	115 242		115 237	99		14	
Fish and Wildlife and Parks:	242		231	242		231	204	09	14	
United States Fish and Wildlife Service	236	3	236	236		236	213		21	
National Park Service	269		269	269		269	265		26	
TotalFish and Wildlife and Parks	505		505	505		505	478		47	
Indian Affairs:										
Bureau of Indian Affairs and Bureau of Indian Education	200)	200	200		200	130	(**)	13	
TotalIndian Affairs	200		200	200		200	130		13	
Departmental Offices:										
Mineral Leasing and Associated Payments	352	2	352	352		352	197		19	
Other	23	3	23	23		23	22		2	
Insular Affairs	101		101	101		101	84			
Office of the Special Trustee for American Indians	6		6	6		6				
Department-Wide Programs	257		257	257		257	276			
TotalDepartmental Offices	738		738	738		738	585		58	
Other	57	000	57	57	000	57	141		14	
Proprietary Receipts from the Public Intrabudgetary Transactions	-3	_	-626 -3	-3		-626 -3	-8	415	-41: -	
TotalDepartment of the Interior	1,913	638	1,275	1,913	638	1,275	1,718	510	1,20	
Department of Justice:	0.0	,	00	00		00	00		0.	
General Administration Legal Activities and U.S. Marshals:	99	<i></i>	99	99		99	92		9:	
General Legal Activities	211	1	211	211		211	166		16	
United States Attorneys	144		144	144		144	177		17	
United States Marshals Service	113		113	113		113			10	
Assets Forfeiture Fund	46		46	46		46	52		_	
Other	154	1	154	154		154	163		16	
Federal Bureau of Investigation	785		785	785		785				
Drug Enforcement Administration	228		228	228		228	222		22	
Bureau of Alcohol, Tobacco, Firearms, and Explosives	106		106	106		106			10	
Federal Prison System	419	9 4	415	419	4	415	623	28	59	
Office of Justice Programs:	100	1	100	100		100	40		4	
State and Local Law Enforcement Assistance	109		109	109		109	12		12	

Table 5. Outlays of the U.S. Government, October 2021 and Other Periods - Continued

		[\$ millio	ns]						
		This Month		Current	Fiscal Year	to Date	Prior	Fiscal Year to	o Date
Classification	Gross Outlays	Applicable Receipts	Outlays	Gross Outlays	Applicable Receipts	Outlays	Gross Outlays	Applicable Receipts	Outlays
Department of Justice: - Continued									
Community Oriented Policing Services	16		16	16		16	3		
Crime Victims Fund	346		346	346		346	72		7.
Other	4		4	4		4	31		3
Other	40		40	40		40	33		3:
Proprietary Receipts from the Public		4	-4		4	-4			
Intrabudgetary Transactions	-4		-4	-4		-4			
Offsetting Governmental Receipts		47	-47			-47		71	
TotalDepartment of Justice	2,816	55	2,760	2,816	55	2,760	2,703	106	2,59
Department of Labor:									
Employment and Training Administration:	050		050	050		050	074		07
Training and Employment Services Office of Job Corps	252 140		252 140	252 140		252 140			40
Community Service Employment for Older Americans	27		27	27		27			2
Federal Unemployment Benefits and Allowances	16		16	16		16			1
Federal Additional Unemployment Compensation	10		10	10		10	10		
Program-Recovery Act	1,745		1,745	1,745		1,745	3,242		3,24
State Unemployment Insurance and Employment Service	.,0		.,0	.,	******	.,	0,2 .2		0,2
Operations	77		77	77		77	-120		-12
Payments to the Unemployment Trust Fund	850		850	850		850	60,766		60,76
Program Administration	7		7	7		7	6		
Unemployment Trust Fund:									
Federal-State Unemployment Insurance:									
State Unemployment Benefits	2,958		2,958	2,958		2,958	23,041		23,04
State Administrative Expenses	410		410	410		410	560		560
Federal Administrative Expenses	20		20	20		20			
Other	66		66	66		66			
TotalUnemployment Trust Fund	3,454		3,454	3,454		3,454	23,688		23,688
Other	8		8	8		8	40		40
TotalEmployment and Training Administration	6,576		6,576	6,576		6,576	88,073		88,073
Pension Benefit Guaranty Corporation	607	3,645	-3,039	607	3,645	-3,039	557	4,372	-3,81
Office of Workers' Compensation Programs:									
Special Benefits	-1,088		-1,088	-1,088		-1,088	-1,083		-1,083
Energy Employees Occupational Illness Compensation Fund	126		126	126		126	148		14
Special Benefits for Disabled Coal Miners	4		4	4		4			
Black Lung Disability Trust Fund	16		16	16		16			17
Other	24		24	24		24			
Wage and Hour Division	18		18	18		18			
Occupational Safety and Health Administration	40		40	40		40			
Mine Safety and Health Administration Bureau of Labor Statistics	23 36		23 36	23 36		23 36			2 ²
Departmental Management	94		94	94		94			0.
Other	21		21	21		21			0
Proprietary Receipts from the Public		/++\	(**)		(++)	(**)			
Intrabudgetary Transactions	-757		-757	-757		-757			00.00
TotalDepartment of Labor	5,739			5,739		2,094			
·	3,733		2,004	0,700		2,034	27,220	4,510	
Department of State:									
Administration of Foreign Affairs: Diplomatic and Consular Programs	573		573	573		573	571		57
Educational and Cultural Exchange Programs	76		76	76		76			5,
Embassy Security, Construction, and Maintenance	166		166	166		166			40
Foreign Service Retirement and Disability Fund	84		84	84		84			0
Other	372		372	372		372			07
TotalAdministration of Foreign Affairs	1,271		4.074	1,271		1,271	1,084		4.00
International Organizations and Conferences	230		230	230	-	230			14
Global Health and Child Survival	390		390	390		390			4 70
Migration and Refugee Assistance	183		183	183		183			10
International Narcotics Control and Law Enforcement	95		0.5	95		95			-
Other	49		49	49		49			4
Proprietary Receipts from the Public		404	-191			-191			
Intrabudgetary Transactions	157		157	157		157			
TotalDepartment of State	2,375	191	2,184	2,375	191	2,184	3,583		
Department of Transportation:			· · · · · · · · · · · · · · · · · · ·			· · · · · · · · · · · · · · · · · · ·			
Office of the Secretary	161		161	161		161	90		90

Table 5. Outlays of the U.S. Government, October 2021 and Other Periods - Continued

		[\$ millio	ns]							
		This Month		Current	Fiscal Year	to Date	Prior I	iscal Year to	Date	
Classification	Gross Outlays	Applicable Receipts	Outlays	Gross Outlays	Applicable Receipts	Outlays	Gross Outlays	Applicable Receipts	Outlays	
Department of Transportation: - Continued										
Federal Aviation Administration:										
Operations	-565		-565	-565		-565	-255		-255	
Airport and Airway Trust Fund:										
Grants-In-Aid for Airports	695		695	695		695			743	
Facilities and Equipment Research, Engineering, and Development	171 12		171 12	171 12		40	166 9		160	
Trust Fund Share of FAA Operations	1,350		1,350	1,350		1,350	1,003		1,003	
TotalAirport and Airway Trust Fund	2,228		2,228	2,228		2,228	1,922		1,922	
Other	68							(**)	13,994	
TotalFederal Aviation Administration	1,731			1,731			15,661	(**)	15,66	
	1,731		1,121	1,731		1,727	13,001		13,00	
Federal Highway Administration: Highway Trust Fund:	0.707		0.707	0.707		0.707	4.404		4.40	
Federal-Aid Highways	3,727		3,727	3,727			4,134		4,134	
Other Programs	(**)		(**) 310	(**) 310		. ,	1 13,754		12 75/	
TotalFederal Highway Administration	4,037		4,037	4,037		4,037	17,889		13,75 ² 17,889	
Federal Motor Carrier Safety Administration	37		37			37			36	
National Highway Traffic Safety Administration	78		78			70			80	
Federal Railroad Administration:										
Other	31		31	31		31	31		31	
TotalFederal Railroad Administration	31		31	31		31	31		31	
Federal Transit Administration:										
Formula Grants							(**)		(**	
Capital Investment Grants	100		100	100		100	58		58	
Transit Formula Grants	441		441	441		441	457		457	
Other	912		912	912		912	1,178		1,178	
TotalFederal Transit Administration	1,452		1,452	1,452		1,452	1,694		1,694	
Maritime Administration	79	. ,	79		. ,	79		. ,	42	
Other	53		46	53					24	
Proprietary Receipts from the Public	•••••	2	-2		. 2	-2		4	-4	
Intrabudgetary Transactions:							12.000		12.600	
Payment from the General Fund, Highway Trust Fund Other	(**)		(**)	(**)		/++\	-13,600 -14,000		-13,600 -14,000	
Offsetting Governmental Receipts		(**)	(**)		(++)	(**)		(**)	(**	
TotalDepartment of Transportation	7,658		7,644	7,658			7,955		7,943	
Department of the Treasury:			1,011	1,000		1,044	1,000	• •	7,0-10	
Departmental Offices:										
Exchange Stabilization Fund		1	-1		. 1	-1	1	1	(**	
Housing and Economic Recovery Programs	(**)		(**)	(**)		(**)	(**)		(**	
Troubled Asset Relief Program	21		21	21		04	46		46	
ESF - Economic Stabilization Program	1		1	1		1	41		41	
Air Carrier Worker Support	1		1	1			47		47	
Coronavirus Relief Fund	2,201		2,201	2,201						
Emergency Capital Investment Program	30		30							
Emergency Rental Assistance	1,473 683		1,473 683	1,473 683		1,473 683				
Transportation Services Other	163		163			400			170	
Bureau of the Fiscal Service:			100	100		100	170		170	
Payment to the Resolution Funding Corporation	244		244	244		244	479		479	
Financial Agent Services	86		86			00			87	
Claims, Judgements, and Relief Acts	196		196	196		400			5,521	
Other	57		57	57		57			61	
TotalBureau of the Fiscal Service	584		584	584		584	6,148		6,148	
Federal Financing Bank Alcohol and Tobacco Tax and Trade Bureau:	-77		-77	-77			-73		-73	
Salaries and Expenses	11		11	11		11	9		ç	
Internal Revenue Collections for Puerto Rico	40		40			40			4	
Bureau of Engraving and Printing	-19		-19			4.0			-4	
United States Mint	202	484	-282	202	484	-282	353	474	-121	
Internal Revenue Service:										
Taxpayer Services Enforcement	220 395		220 395			220	155 494		155 494	

Table 5. Outlays of the U.S. Government, October 2021 and Other Periods - Continued [\$ millions]

		[\$ millio	ns]						
		This Month		Current	Fiscal Year	to Date	Prior I	Fiscal Year to	Date
Classification	Gross Outlays	Applicable Receipts	Outlays	Gross Outlays	Applicable Receipts	Outlays	Gross Outlays	Applicable Receipts	Outlays
Department of the Treasury: - Continued									
Operations Support	393		393	393		393	370		370
Build America Bond Payments, Recovery Act	384		384	384		384	143		143
Refundable Premium Tax Credits and Cost Sharing Reductions	6 160		6 160	6 160		6 162	3,620		2 620
Payment Where Earned Income Credit Exceeds Liability for	6,162		6,162	6,162		6,162	,		3,620
Tax Payment Where Child Tax Credit Exceeds Liability for Tax	779 15,937		779 15,937	779 15,937		45.007	809 426		809 426
Payment Where American Opportunity Tax Credit Exceeds									
Liability for Tax	83 230		83 230	83 230		000	52 342		52
Refunding Internal Revenue Collections, Interest Other	¹ 5,16		5,161	¹ 5,161		5,161	3,389		342 3,389
TotalInternal Revenue Service	29,745		29,745	29,745		29,745	9,801		9,80
Comptroller of the Currency	101			· · · · · · · · · · · · · · · · · · ·					
Interest on the Public Debt:	101			101	====				
Interest on Treasury Debt Securities (Gross):									
Public Issues (Accrual Basis)	29,167		29,167	29,167		29,167	31,701		31,701
Special Issues (Cash Basis)	-10,228		-10,228	-10,228		40.000	-11,625		-11,625
TotalInterest on Treasury Debt Securities (Gross)	18,939		18,939	18,939		18,939	20,076		20,076
TotalInterest on the Public Debt	18,939		18,939	18,939		18,939	20,076		20,076
Other	12		12	12		12	12		12
Proprietary Receipts from the Public			-64						
Intrabudgetary Transactions	-183		-183	-183		-183	-434		-434
TotalDepartment of the Treasury	53,927	558	53,369	53,927	558	53,369	36,322	34	36,288
Department of Veterans Affairs:					:	:			
Joint DOD-VA Medical Facility Demonstration Fund	46		46	46		46	34		34
Veterans Health Administration:									
Veterans Choice Fund, Veterans Health Administration	(**)		(**)	(**)		(**)	1		1
Medical Services	8,046		8,046	8,046		•	7,514		7,514
Medical Support and Compliance	855		855	855			847		
Medical Facilities Other	607 122			607 122			569 117		
	122		90	122		90	117		91
Benefits Programs:									
Public Enterprise Funds: Housing Accounts	(**)	(**)	(**)	(**)	(**)	(**)	(**)	1	-1
Other	66		-15	66		-15	15		
Compensation and Pensions	9,836		9,836	9,836					4= 004
Readjustment Benefits	1,242		1,242	1,242		4.040	1,921		4.004
Insurance Funds:	,		<u> </u>	,		,	,-		-
National Service Life	40		40	40		40	45		45
Veterans Special Life	14	1	13	14	1	13	16	1	15
Other	21		21	21			9		g
TotalBenefits Programs	11,218	82	11,137	11,218	82	11,137	19,836	70	19,766
Departmental Administration:									
Construction	129		129	129			112		112
Information Technology Systems	505		505	505					
General Operating Expenses	481	. ,	481	481	٠,		509		509
Other	363		363	363		363	306		306
Proprietary Receipts from the Public: National Service Life		. 2	-2		. 2	-2		2	-2
Other	•••••	207			007			000	
Intrabudgetary Transactions	-33		00	-33		00	(**)		/++1
TotalDepartment of Veterans Affairs	22,340			22,340			30,414		
-	22,340	707	21,000	22,340	701	21,333	30,714	730	23,324
Corps of Engineers: Construction	142		142	142	·	142	306		306
Operation and Maintenance	304		304	304		004			316
Flood Control and Coastal Emergencies	74		74	74		7.4			95
Rivers and Harbors Contributed Funds	28		28	28		00			37
Other	140		140	140					4.40
Proprietary Receipts from the Public		20			20			40	
Intrabudgetary Transactions	(**)		(**)	(**)		(**)	(**)		(**
TotalCorps of Engineers	688	39	649	688	39	649	893	46	
Other Defense Civil Programs:									
A Pilling Don't a second and a second a second and a second a second and a second a second and a									

Military Retirement:

Table 5. Outlays of the U.S. Government, October 2021 and Other Periods - Continued

		[\$ millio	ns]						
		This Month		Current	Fiscal Year	to Date	Prior I	iscal Year to	o Date
Classification	Gross Outlays	Applicable Receipts	Outlays	Gross Outlays	Applicable Receipts	Outlays	Gross Outlays	Applicable Receipts	Outlays
Other Defense Civil Programs: - Continued									
Payment to Military Retirement Fund	114,463	3	114,463	114,463		114,463	98,106		98,106
Military Retirement Fund	5,284		5,284	5,284		5,284	9,979		9,97
Retiree Health Care:									
Payment to Department of Defense Medicare-Eligible									
Retiree Health Care Fund	7,503	3	7,503	7,503		7,503	6,983		6,983
Department of Defense Medicare-Eligible Retiree Health	4.00		4.004	4.004		4.004	4 404		4.40
Care Fund Educational Benefits	1,384		1,384	1,384		1,384	1,481		1,48
Other	16		16 30	16		16 30	17 28		
Proprietary Receipts from the Public		40	-10			-10		_	
Intrabudgetary Transactions	-121,775		-121,775	-121,775		-121,775	-104,928		-104,92
TotalOther Defense Civil Programs	6,905		6,895	6,905		6,895	11,666		
Environmental Protection Agency:			-,	-,,,,,		-,	,		
Science and Technology	75	j	75	75	i	75	65		6
Environmental Programs and Management	269		269	269		269	294		294
State and Tribal Assistance Grants	336		336	336		336	377		37
Payment to the Hazardous Substance Superfund	202		202	202		202			
Hazardous Substance Superfund	139		139	139		139	133		40
Other	-37	2	-39	-37	2	-39	-50	2	-5
Proprietary Receipts from the Public		. 28	-28		. 28	-28		21	-2
Intrabudgetary Transactions	-167	·	-167	-167	·	-167	19		19
Offsetting Governmental Receipts		. 1	-1		. 1	-1			
TotalEnvironmental Protection Agency	817	31	786	817	31	786	838	25	813
Executive Office of the President:									
The White House	8	3	8	8		8	6		6
Office of Management and Budget	14		14	14		14	12		
Unanticipated Needs	3		3			3			
Other	23		23	23		23	24		
Proprietary Receipts from the Public			(**)			(**)			
Intrabudgetary Transactions			(**)	(**)		(**)	-1		
TotalExecutive Office of the President	48	3 (**)	48	48	(**)	48	44	(**)	44
General Services Administration:									
Real Property Activities	-49		-49	-49		-49			4:
Supply and Technology Activities	-30		-30	-30		-30	6 34		
General Activities Proprietary Receipts from the Public	32	00	32 -23			32 -23			
Intrabudgetary Transactions			-23	2		-23	 -1		-20
TotalGeneral Services Administration	-44		-67	-44		-67	81		
International Assistance Programs:				•					
Millennium Challenge Corporation	37	,	37	37	,	37	49		49
							70		
International Security Assistance: Foreign Military Financing Program	1 120	.	1 120	1 120	1	1 120	101		10:
Economic Support Fund	1,139 217		1,139 217	1,139 217		1,139 217	101 159		10 ⁻
Other	95		95	95		95	52		
TotalInternational Security Assistance	1,452		1,452			1,452			
Multilateral Assistance:	1,102		1,102	1,102		1,102	0.2		0
Other	7	,	7	7	•	7	25		25
TotalMultilateral Assistance			7			7	25		
Agency for International Development:						<u> </u>			
Development Assistance Program	182)	182	182)	182	144		144
Assistance for Europe, Eurasia and Central Asia	56		56			56			41
International Disaster Assistance	188		188			188			00
Operating Expenses	99		99			99			81
Other	41		41	41		41	-29		0
Proprietary Receipts from the Public		0			•	-3			
Intrabudgetary Transactions	2		2			2			/++
TotalAgency for International Development	567	3	563	567	3	563			
Overseas Private Investment Corporation:									
Overseas Private Investment Corporation Accounts	1		1	1		1	(**)		
TotalOverseas Private Investment Corporation	1		1	1		1	(**)		/++
Peace Corps	22	2 (**)	22	22	! (**)	22	23	(**)	
Proprietary Receipts		/**\	(**)		(++)	(**)		(44)	
					. ,	. ,		. ,	•

Table 5. Outlays of the U.S. Government, October 2021 and Other Periods - Continued

		[\$ millio	ns]						
.		This Month			Fiscal Year	to Date	Prior I	Fiscal Year to	o Date
Classification	Gross Outlays	Applicable Receipts	Outlays	Gross Outlays	Applicable Receipts	Outlays	Gross Outlays	Applicable Receipts	Outlays
International Assistance Programs: - Continued									
Military Sales Program:									
Foreign Military Sales Trust Fund	1,998		1,998	1,998		1,998	2,501		2,501
Other Proprietary Receipts from the Public	g	0.000	-2,003			-2 -2,003		0.010	-2 ² -2,313
Other	27			27		12	35		
TotalInternational Assistance Programs	4,119		2,088	4,119		2,088	3,406		1,036
National Aeronautics and Space Administration:			<u> </u>	<u> </u>		<u> </u>	<u> </u>		
Science	558	3	558	558		558	594		594
Aeronautics	72	2	72			72			69
Exploration	397		397	397		397	549		549
Cross Agency Support	248		248	248		248	327		327
Space Operations Other	354 136		354 136	354 136		354 136	335 119		335 119
Proprietary Receipts from the Public		(**)	(**)		(++)	(**)			(**
Intrabudgetary Transactions	(**)		(**)	(**)		(**)	(**)		(**
TotalNational Aeronautics and Space Administration	1,765	(**)	1,765	1,765	(**)	1,765	1,993	(**)	1,993
National Science Foundation:									
Research and Related Activities	518		518	518		518			450
Education and Human Resources	84	,	84	84		84			70
Other Proprietary Receipts from the Public	47	1		47	4	47 -4	79 		79
TotalNational Science Foundation	648			648		644	600		600
Office of Personnel Management:									
Government Payment for Annuitants, Employees Health and									
Life Insurance Benefits	1,149		1,149	1,149		1,149	1,124		1,124
Postal Service Retiree Health Benefits Fund	340		340	340		340	329		329
Civil Service Retirement and Disability Fund	7,936		7,936	7,936		7,936	7,830		7,830
Employees Life Insurance Fund Employees and Retired Employees Health Benefits Fund	326 5,225			326 5,225		-33 -161	306 4,833		-48 -399
Other	137		137	137		137	4 ,055		-555
Proprietary Receipts from the Public		/++\	(**)		(++)	(**)		(44)	(**)
Intrabudgetary Transactions:									
Postal Service Contributions	(**)		(**)	(**)		(**)	-3		-3
Civil Service Retirement and Disability Fund: Other		,	2			2	,		_
TotalOffice of Personnel Management	-3 15,109		-3 9,365	-3 15,109		-3 9,365			-3 8,888
Small Business Administration:		-, -	-,	-,	-, -	-,		-,	-,
Salaries and Expenses	-394		-394	-394		-394	166		166
Business Loans Program	-62		-79	-62		-79	2,059	` ,	2,059
Disaster Loans Program	1,691			1,691		1,691	230		
Other	1,115			1,115		1,113			
Proprietary Receipts from the Public Intrabudgetary Transactions	-7		-		,	8			(**)
TotalSmall Business Administration	2,344			2,344		-7 2,333	. ,		
Social Security Administration:			_,,,,,	_,0		_,,,,,	_,		_,
Payments to Social Security Trust Funds	12,949)	12,949	12,949		12,949	10,142		10,142
Supplemental Security Income Program	4,746		4 740			4,746	9,427		9,427
Federal Old-Age and Survivors Insurance Trust Fund (Off-Budget):									
Benefit Payments	84,017			84,017		84,017	80,454		
Administrative Expenses TotalFederal Old-Age and Survivors Insurance Trust	434		434			434			
Fund (Off-Budget)	84,450		84,450	84,450		84,450	80,821		80,821
Federal Disability Insurance Trust Fund (Off-Budget): Benefit Payments	11,628		11,628	11,628		11,628	11,854		11,854
Administrative Expenses	11,628		0.40			11,628			11,854
TotalFederal Disability Insurance Trust Fund									
(Off-Budget)	11,871		11,871	11,871		11,871	12,131		12,131
Other	8	3	8	8		8	19		19
Proprietary Receipts from the Public:									
On-Budget					_	-19			
Off-Budget		. 2	-2		. 2	-2		. 6	-6
Intrabudgetary Transactions: Off-Budget ²	-12,949)	-12,949	-12,949		-12,949	-10,142		-10,142
TotalSocial Security Administration	101,076			101,076		·			
	131,070	- 20	101,000	101,010	- 20	101,000	102,001	72	102,000

Table 5. Outlays of the U.S. Government, October 2021 and Other Periods - Continued

		This Month		Current Fiscal Year to Date			Prior	Date	
Classification	Gross Outlays	Applicable Receipts	Outlays	Gross Outlays	Applicable Receipts	Outlays	Gross Outlays	Applicable Receipts	Outlays
dependent Agencies									
Broadcasting Board of Governors	49		50	49		50			
Bureau of Consumer Financial Protection	52	. ,	52	52	. ,	52	42		
Corporation for National and Community Service	99		99	99		99	84		
Corporation for Public Broadcasting	465	i	465	465		465	445		
District of Columbia:									
Courts	33	3	33	33		33	28		
General and Special Payments	66	3 21	45	66	21	45	68	18	
Equal Employment Opportunity Commission	43	3 (**)	43	43	(**)	43	42	! (**)	
Export-Import Bank of the United States	10)	10	10		10	-5		
Federal Communications Commission:									
Universal Service Fund	742		742	742		742	739		
Other	305	5 2	303	305	2	303	131	2	
Federal Deposit Insurance Corporation:		:							
Deposit Insurance Fund	309)	309	309		309	629		
FSLIC Resolution Fund	(**)		(**)	(**)		(**)	(**)		
TotalFederal Deposit Insurance Corporation	309		309	309		309			
Federal Drug Control Programs	20	+	20	20		20			
Federal Housing Finance Agency	33		33	33		33			
Institute of Museum and Library Services	34		34	34		34			
Intelligence Community Management Account	31		31	31	()	31	33		
Legal Services Corporation	-1		-1	-1		-1	87		
National Archives and Records Administration	50			50					
National Credit Union Administration	37			37				. ,	-1,
National Endowment for the Arts	23			23				,	• • • • • • • • • • • • • • • • • • • •
National Endowment for the Humanities	19		40	19		19			
National Labor Relations Board	34		34	34		34			
Nuclear Regulatory Commission	90			90				, ,	
Postal Service:			v		- 00	Ū			
Off-Budget:									
Public Enterprise Funds	8,598	6,672	1,926	8,598	6,672	1,926	8,319	7,157	1,
Other	47		47	47		47			•
Railroad Retirement Board:									
Federal Windfall Subsidy	1		1	1		1	1		
Federal Payments to the Railroad Retirement Accounts	205		205	205		205			
Railroad Unemployment Insurance Trust Fund:							.,,		
Benefit Payments	10)	10	10		10	19		
Transfer To Administrative Funds	1		1	1		1			
Other	(**)		(**)	(**)		(**)	(**)		
Rail Industry Pension Fund:	()	,	()	()		()			
Benefit Payments	466	·	466	466		466	466		
OASDI Certifications	(**)		(**)	(**)		(**)	(**)		
Transfer to Administrative Funds	7		7			7			
Other	(**)		(**)	(**)		(**)			
National Railroad Retirement Investment Trust:	,		()	()		()	\		
Administrative Expenses	7		7	7		7	6		
Transfers to the Railroad Retirement Trust Funds from									
the National Railroad Retirement Investment Trust							382	·	
Railroad Social Security Equivalent Benefit Account:									
Benefit Payments	625	i	625	625		625	626		
Transfer To Administrative Funds	2		2			2			
Other	5		-	5		-			
Proprietary Receipts from the Public		505			505			400	
Intrabudgetary Transactions:									
Other	-204		-204	-204		-204	-558		-
TotalRailroad Retirement Board	1,126			1,126		1,711	1,132		1,
Securities and Exchange Commission	259		259	259		259			
Smithsonian Institution	89		89	89		89		,	
Tennessee Valley Authority	3,353		396	3,353		396			
Other	508			508					
	16,522			16,522					4,
TotalIndependent Agencies									

22

Table 5. Outlays of the U.S. Government, October 2021 and Other Periods - Continued [\$ millions]

		[\$ millio	nsj	•	-		B.1.	F'	- B - 4 -
Classification	<u> </u>	This Month			Fiscal Year	to Date		Fiscal Year to	o Date
Classification	Gross Outlays	Applicable Receipts	Outlays	Gross Outlays	Applicable Receipts	Outlays	Gross Outlays	Applicable Receipts	Outlays
Undistributed Offsetting Receipts: - Continued	I				I			I	
Employer Share, Employee Retirement:									
Department of Health and Human Services:									
Federal Hospital Insurance Trust Fund:									
Federal Employer Contributions	-377		-377	-377		377	-358	3	-358
Postal Service Employer Contributions	-49		-49	-49		49	-5	5	-55
Department of State:									
Foreign Service Retirement and Disability Fund	-30		-30	-30		30	-29	9	-29
Other Defense Civil Programs:									
Military Retirement Fund	-11,442		-11,442	-11,442		11,442	-11,799	9	-11,799
Department of Defense Medicare-Eligible Retiree Health									
Care Fund	-9,609		-9,609	-9,609		9,609	-8,62	2	-8,622
Office of Personnel Management:			4 000					_	
Civil Service Retirement and Disability Fund	-4,063		-4,063	-4,063		-4,063	-3,66	<i>/</i>	-3,667
Social Security Administration:									
Federal Old-Age and Survivors Insurance Trust Fund:	4 070		4.070	4.070		4 070	4.00	2	4 000
Federal Employer Contributions	-1,373		-1,373	-1,373		1,373	-1,30	3	-1,303
Federal Disability Insurance Trust Fund:	000		222	222		222	20.	1	204
Federal Employer Contributions Other	-233 (**)		-233						-221
TotalEmployer Share, Employee Retirement	-27,176		(**) -27,176			07.470		·	-26,054
	-21,170		-21,110	-27,170		-27,170	-20,03	+	-20,03-
Interest Received by Trust Funds:									
Judicial Branch:			4	4		4		4	
Judicial Survivors Annuity Fund	-1		-1	-1		1		1	-1
Department of Health and Human Services:	-29		-29	-29		29	-18	0	-18
Federal Hospital Insurance Trust Fund Federal Supplementary Medical Insurance Trust Fund	-29 -21		-29 -21					^	4.0
Department of Homeland Security:	-21		-21	-21		-21	-10	B	-10
Oil Spill Liability Trust Fund	(**)		(**)	(**)		. (**)		1	-1
Other	(**)		(**)			(++)			/++
Department of Labor:	()		()	()		. ()	,	,	\ .
Unemployment Trust Fund	-5		-5	-5		5	-1	7	-17
Department of State:			, and the second				•		
Foreign Service Retirement and Disability Fund	(**)		(**)	(**)		. (**)	(**)	(**
Department of Transportation:	()		()	()		,	\	,	· · ·
Airport and Airway Trust Fund	-17		-17	-17		17		1	-1
Department of Veterans Affairs:									
National Service Life Insurance Fund	(**)		(**)	(**)		. (**)		1	-1
United States Government Life Insurance Fund	(**)		(**)			/**\			(**
Corps of Engineers	6		6						-
Other Defense Civil Programs:									
Military Retirement Fund	10,133		10,133	10,133		. 10,133	11,29	â	11,296
Educational Benefits Fund	-1		-1	-1		1	-2	2	-2
Armed Forces Retirement Home	(**)		(**)	(**)		. (**)	(**)	(**
Environmental Protection Agency	(**)		(**)	(**)		. (**)	(**)	(**
Office of Personnel Management:									
Civil Service Retirement and Disability Fund	-26		-26	-26		26	-1	5	-15
Social Security Administration:									
Federal Old-Age and Survivors Insurance Trust Fund	-56		-56						
Federal Disability Insurance Trust Fund	-11		-11	-11		11	;	3	-3
Independent Agencies:									
Railroad Retirement Board	-9		-9						-6
Other	(**)		(**)					1	1
Other	-5		-5					2	
TotalInterest Received by Trust Funds	9,958		9,958						11,168
Rents and Royalties on the Outer Continental Shelf Lands		67	-67		67	-67		47	
TotalUndistributed Offsetting Receipts	-17,218	67	-17,285	-17,218	67	-17,285	-14,880	6 47	-14,933
Total Outlays	487,248	38,265	448,983	487,248	38,265	448,983	563,49	6 41,728	521,768
Total On-Budget	396,903	31,591	365,312	396,903	31,591	365,312	473,920	34,565	439,355
Total Off-Budget	90,344		83,671	90,344			89,570		
Total Surplus (+) or Deficit (-)		-,	-165,055		-,	-165,055		-,	-284,071
Total On-Budget			-152,677			-152,677			-271,120
Total Off-Budget			-12,379			-12,379			-12,950

Table 5. Outlays of the U.S. Government, October 2021 and Other Periods - Continued [\$ millions]

MEMORANDUM

Receipts Offset Against Outlays (In Millions)

	Current Fiscal Year to Date	Comparable Period Prior Fiscal Year
Proprietary Receipts	16,620	15,244
Intrabudgetary Transactions	185,432	258,163
Governmental Receipts	921	833
Total Receipts Offset Against Outlays	202,973	274,241

¹ ncludes \$3 billion for Economic Impact Payments to individuals and families.

Note: Details may not add to totals due to rounding.

² Includes FICA and SECA tax credits, non-contributory military service credits, special benefits for the aged and credit for the unnegotiated OASI benefit checks.

^{...} No Transactions

^(**) Less than absolute value of \$500,000

Table 6. Means of Financing the Deficit or Disposition of Surplus by the U.S. Government, October 2021 and Other Periods [\$ millions]

Access and Link Water		Net Transactions es net reduction o	of either	Account Balances					
Assets and Liabilities Directly Related to		ity or asset accou	nts	Current Fiscal Year					
Budget Off-Budget Activity	This Month	Fiscal Yea This Year	r to Date Prior Year	Beginn This Year	ing of This Month	Close of This Month			
	l l	11110 1001	11101 1041	11110 1041	11110 111011111				
Liability Accounts: Borrowing from the Public:									
Treasury Securities, Issued Under General Financing Authorities:									
Debt Held by the Public	354,189	354,189	78,023	22,282,899	22,282,899	22,637,089			
Intragovernmental Holdings	125,657	125,657	112,063	6,146,018	6,146,018	6,271,676			
Total Treasury Securities Outstanding	479,847	479,847	190,086	28,428,919	28,428,919	28,908,76			
Plus Premium on Treasury Securities	1,241	1,241	908	64,875	64,875	66,110			
Less Discount on Treasury Securities	457	457	461	128,837	128,837	129,29			
Total Treasury Securities Net of Premium and Discount	480,630	480,630	190,533	28,364,956	28,364,956	28,845,58			
Agency Securities, Issued Under Special Financing Authorities (See									
Schedule B; for Other Agency Borrowing, See Schedule C)	396	396	-57	19,502	19,502	19,89			
Total Federal Securities	481,027	481,027	190,476	28,384,458	28,384,458	28,865,48			
Deduct:		<u></u>	<u>:</u>	 :	·				
Federal Securities Held as Investments of Government Accounts									
(See Schedule D)	124,359	124,359	111,753	6,123,040	6,123,040	6,247,39			
Less Discount on Federal Securities Held as Investments of									
Government Accounts	-65	-65	-108	25,601	25,601	25,53			
Net Federal Securities Held as Investments of Government									
Accounts	124,424	124,424	111,860	6,097,438	6,097,438	6,221,86			
Total Borrowing from the Public	356,602	356,602	78,616	22,287,019	22,287,019	22,643,622			
Accrued Interest Payable to the Public	21,926	21,926	22,053	69,214	69,214	91,14			
Allocations of Special Drawing Rights	748	748	144	161,825	161,825	162,57			
Uninvested Balances, Deposit Funds	-99,909	-99,909	2,753	263,940	263,940	164,03			
Miscellaneous Liability Accounts (Includes Checks Outstanding Etc.)	2,393	2,393	3,747	29,964	29,964	32,35			
Total Liability Accounts	281,760	281,760	107,313	22,811,963	22,811,963	23,093,72			
Asset Accounts (Deduct)				:					
Cash and Monetary Assets:									
U.S. Treasury Operating Cash:									
Federal Reserve Account ¹	62,863	62,863	-182,881	215,160	215,160	278,02			
Balance	62,863	62,863	-182,881	215,160	215,160	278,02			
Special Drawing Rights:									
Total Holdings	757	757	150	163,874	163,874	164,63			
SDR Certificates Issued to Federal Reserve Banks				-5,200	-5,200	-5,20			
Balance	757	757	150	158,674	158,674	159,43			
Reserve Position on the U.S. Quota in the IMF:									
U.S. Subscription to International Monetary Fund:									
Direct Quota Payments				111,629	111,629	111,62			
Maintenance of Value Adjustments	540	540	337	5,299	5,299	5,83			
Letter of Credit Issued to IMF	1,435	1,435	265	-85,286	-85,286	-83,85			
Dollar Deposits with the IMF	22	22	10	-375	-375	-35			
Receivable/Payable (-) for Interim Maintenance of Value	207	207	246	1 176	1 176	1.00			
Adjustments	-387	-387	-246	1,476	1,476	1,08			
Balance	1,610	1,610	367	32,743	32,743	34,35			
Loans to International Monetary Fund	-12	-12		933	933	92			
Other Cash and Monetary Assets	300	300	250	26,272	26,272	26,57			
Total Cash and Monetary Assets	65,518	65,518	-182,114	433,782	433,782	499,30			
Non-Federal Securities of the National Railroad Retirement Investment Trust	-549	-549	-789	28,087	28,087	27,53			
Net Activity, Guaranteed Loan Financing (See Schedule E)	40,604	40,604	91	-156,439	-156,439	-115,83			
Net Activity, Direct Loan Financing (See Schedule E)	10,474	10,474	5,465	1,595,079	1,595,079	1,605,55			
Miscellaneous Asset Accounts	811	811	680	-590	-590	220			
Total Asset Accounts	116,857	116,857	-176,667	1,899,918	1,899,918	2,016,77			
Excess of Liabilities (+) or Assets (-)	164,903	164,903	283,979	20,912,045	20,912,045	21,076,94			
Transactions Not Applied to Current Year's Surplus or Deficit (See Schedule A for Details)	152	152	92			153			
Total Budget and Off-Budget Federal Entities (Financing of Deficit (+)			:	00.040.045	00.040.015				
or Disposition of Surplus (-))	165,055	165,055	284,071	20,912,045	20,912,045	21,077,100			

¹ Major sources of information used to determine Treasury's operating cash balance include Federal Reserve Banks, Treasury Regional Finance Centers, Internal Revenue Service Centers, various electronic systems, and information on the Public Debt. Information is presented on a modified cash basis. Deposits are

 $\ensuremath{\mathsf{reflected}}$ as received and withdrawals are $\ensuremath{\mathsf{reflected}}$ as processed.

Note: Details may not add to totals due to rounding.

^{...} No Transactions

Table 6. Schedule A-Analysis of Change in Excess of Liabilities of the U.S. Government, October 2021 and Other Periods [\$ millions]

Oleanification	This Manth	Fiscal Yea	r to Date
Classification	20,912,045 20,912,045 20,912,045 165,055 165,055 152,677 12,379 -152 -152	This Year	Prior Year
Excess of Liabilities Beginning of Period:			
Based on Composition of Unified Budget in Preceding Period	20,912,045	20,912,045	18,057,271
Adjustments During Current Fiscal Year for Changes in Composition of Unified Budget:			
Revisions by Federal Agencies to the Prior Budget Results			82,592
Excess of Liabilities Beginning of Period (Current Basis)	20,912,045	20,912,045	18,139,863
Budget Surplus (-) or Deficit:			
Based on Composition of Unified Budget in Prior Fiscal Year	165,055	165,055	284,071
Total Surplus (-) or Deficit (Table 2)	165,055	165,055	284,071
Total-On-Budget (Table 2)	152,677	152,677	271,120
Total-Off-Budget (Table 2)	12,379	12,379	12,950
Transactions Not Applied to Current Year's Surplus or Deficit:			
Other	-152	-152	-92
Total-Transactions Not Applied to Current Year's Surplus or Deficit	-152	-152	-92
Excess of Liabilities Close of Period	21,076,948	21,076,948	18,423,842

... No Transactions

Table 6. Schedule B-Securities Issued by Federal Agencies Under Special Financing Authorities, October 2021 and Other Periods [\$ millions]

Classification	(-) de	Net Transactions notes net reduction liability accounts	on of	Account Balances Current Fiscal Year				
	This Month	Fiscal Yea	ar to Date	Begini	ning of	Close of		
	THIS WOULD	This Year	Prior Year	This Year	This Month	This Month		

Agency Securities, Issued Under Special Financing Authorities:

Agency Securities, issued order Special Financing Authorities.						
Obligations Guaranteed by the United States, Issued By:						
Department of Housing and Urban Development:						
Federal Housing Administration				19	19	19
Obligations Not Guaranteed by the United States, Issued By:						
Legislative Branch:						
Architect of the Capitol	(**)	(**)	(**)	45	45	45
Independent Agencies:						
Federal Communications Commission				(**)	(**)	(**)
National Archives and Records Administration				(**)	(**)	(**)
Tennessee Valley Authority	396	396	-57	19,438	19,438	19,834
Total Agency Securities	396	396	-57	19,502	19,502	19,898

Note: Details may not add to totals due to rounding.

... No Transactions

(**) Less than absolute value of \$500,000

Table 6. Schedule C (Memorandum)-Federal Agency Borrowing Financed Through the Issue of Treasury Securities, October 2021 and Other Periods

	[\$ millio	onsj						
		Transactions		Account Balances Current Fiscal Year				
Classification	This Month	Fiscal Year		Beginniı		Close of		
	This Month	This Year	Prior Year	This Year	This Month	This Month		
Borrowing from the US Treasury:								
Department of Agriculture:								
Farm Service Agency:								
Commodity Credit Corporation	7,946	7,946	-15,920	13,594	13,594	21,53		
Agricultural Credit Insurance Fund	214	214	220	16,538	16,538	16,75		
Farm Storage Facility Loans	234	234	243	1,460	1,460	1,69		
Apple Loans Fund				(**)	(**)	(*		
Emergency Boll Weevil Loan Fund			-3	(**)	(**)	(*		
Rural Housing Service:								
Rural Housing Insurance	73	73	55	17,957	17,957	18,03		
Rural Community Facility Loans Fund	80	80	129	11,796	11,796	11,87		
Multifamily Housing Revitalization Loan Account	(**)	(**)	(**)	533	533	53		
Rural Business - Cooperative Service:				88	88	C		
Rural Business and Industry Loans Rural Development Loan Fund	1			291	291	29		
Rural Economic Development Loan Fund	2	2	3	231	231	23		
Renewable Energy Guaranteed Loan Account				231	231	20		
Rural Microenterprise Investment Loans	(**)	(**)	(**)	42	42			
Biorefinery Assistance Loan Account				5	5			
Rural Utilities Service:								
Rural Water and Waste Disposal Fund	138	138	81	14,510	14,510	14,64		
Rural Electrification and Telecommunications Fund	18	18	27	6,100	6,100	6,11		
Rural Telephone Bank				72	72	7		
Distance Learning and Telemedicine Program	12	12	1	514	514	52		
Foreign Agricultural Service				317	317	31		
Department of Commerce:								
National Oceanic and Atmospheric Administration:								
Fisheries Finance	49	49	44	387	387	43		
Department of DefenseMilitary Programs:								
Family Housing Improvement Loans			24	1,600	1,600	1,60		
Department of Education:								
College Housing and Academic Facilities Loans	-7	-7		9	9			
Historically Black College and University Capital Financing Fund				257	257	25		
Federal Direct Student Loans	37,087	37,087	42,561	1,155,827	1,155,827	1,192,91		
Teach Grant Loans	23	23	22	637	637	66		
Temporary Student Loan Purchase Authority				29,914	29,914	29,91		
Federal Family Education Loans				34,737	34,737	34,73		
Department of Energy:								
Bonneville Power Administration Fund	-8	-8		5,629	5,629	5,62		
Western Area Power Administration - Recovery Act				76	76	7		
Advanced Technology Vehicles Manufacturing Loans				582	582	58		
Title 17 Innovative Technology Loans			9	681	681	68		
Department of Health and Human Services:								
Consumer Operated and Oriented Plan				369	369	36		
Consumer Operated and Oriented Plan Program Contingency Fund				100	100	10		
Department of Homeland Security:				00.505	00 505	00.50		
National Flood Insurance Fund		·····		20,525	20,525	20,52		
Disaster Assistance Loan Fund	(**)	(**)	6	93	93	9		
Department of Housing and Urban Development:								
Public and Indian Housing Programs: Low-Rent Public Housing - Loans and Other Expenses				/**\	/**\	(*		
Native Hawaiian Housing Loans	(**)	(**)	(**)	(**)	(**) (**)	(*		
Housing Programs:		()	()	()		(
Emergency Homeowners' Relief Fund				2	2			
Federal Housing Administration				66,271	66,271	66,27		
Home Ownership Preservation Equity Fund				6	6	00,27		
Green Retrofit Program for Multifamily Housing-Recovery Act				10	10	,		
Department of the Interior:				.0	10			
Bureau of Indian Affairs and Bureau of Indian Education				1	1			
Bureau of Reclamation Loan Fund				27	27	2		
					-			

Table 6. Schedule C (Memorandum)-Federal Agency Borrowing Financed Through the Issue of Treasury Securities, October 2021 and Other Periods - Continued

	[\$ millio	nisj	Account Palanece				
Classification		Transactions	- to Boto	С	account Balances urrent Fiscal Year		
Ciassilication	This Month	Fiscal Year This Year	r to Date Prior Year	Beginn This Year	ing of This Month	Close of This Month	
		inis rear	Prior rear	inis rear	This Worth	THIS WORLD	
Borrowing from the US Treasury: - Continued							
Assistance to American Samoa Loan Fund			(**)	7	7	-	
Department of Labor:							
Black Lung Disability Trust Fund				4,621	4,621	4,62	
Department of State:	4	4	/**\	4	4		
Repatriation Loans Department of Transportation:	1	1	(**)	4	4		
Federal Highway Administration:							
Transportation Infrastructure Finance and Innovation Fund	47	47	95	13,904	13,904	13,95	
Federal Railroad Administration:	7/	7/	33	10,504	10,004	10,00	
Railroad Rehabilitation and Improvement Loan Fund				749	749	74	
Other				(**)	(**)	(**	
Maritime Administration:					· · · · · · · · · · · · · · · · · · ·		
Maritime Guaranteed Loan (Title XI) Fund				101	101	10	
Department of the Treasury:							
Departmental Offices:							
Community Development Financial Institutions Fund	(**)	(**)	(**)	100	100	100	
Temporary Credit and Liquidity Program				1,331	1,331	1,33	
Troubled Asset Relief Program				17	17	1	
Small Business Lending Financing Fund				34	34	3-	
ESF - Economic Stabilization Program			176	23,998	23,998	23,99	
Federal Financing Bank Revolving Fund	168	168	601	70,500	70,500	70,66	
Department of Veterans Affairs:							
Veterans Housing Benefit Program Fund			613	471	471	47	
Native American Veteran Housing Fund			6	87	87	87	
Vocational Rehabilitation Loan Fund			2	1	1	•	
Environmental Protection Agency:			_		_,_		
Water Infrastructure Finance and Innovation Loan Program	89	89	1	747	747	836	
International Assistance Programs:							
International Security Assistance:				1 612	1 612	1 611	
Foreign Military Loan Program		•••••		1,613	1,613	1,61:	
Military Debt Reduction United States International Development Finance Corporation	395	395	360	7,724	7,724	8,11	
Small Business Administration:	535	393	300	1,124	1,124	0,11.	
Business Loan Fund	15	15		2,457	2,457	2,47	
Disaster Loan Fund	12,599	12,599		260,198	260,198	272,79	
Independent Agencies:	,,,,,	,,,,,				, -	
Export-Import Bank of the United States	(**)	(**)	1	14,531	14,531	14,532	
Presidio Trust				62	62	62	
Railroad Retirement Board:							
Social Security Equivalent Benefit Account	426	426	467	4,567	4,567	4,99	
Smithsonian Institution:							
John F. Kennedy Center Parking Facilities				20	20	20	
Other:							
Borrowing from the US Treasury - Other			(**)	(**)	(**)	(**	
Total Borrowing from the US Treasury	59,604	59,604	29,829	1,809,674	1,809,674	1,869,279	
Borrowing from the Federal Financing Bank:							
Department of Agriculture:							
Rural Utilities Service:							
Rural Electrification and Telecommunications Fund	93	93	188	48,742	48,742	48,83	
Department of Education:							
Historically Black College and University Capital Financing							
Fund	14	14	25	160	160	17	
Department of Energy:							
Advanced Technology Vehicles Manufacturing Loans				437	437	43	
Title 17 Innovative Technology Loans	-44	-44	382	15,175	15,175	15,13	
Department of Health and Human Services:				(**)	/##\	12.3	
Health Maintenance Organization Loan and Loan Guarantee Fund				(**)	(**)	(**	
Department of Housing and Urban Development:							
Housing Programs:	2	2		0.620	2.620	2.60	
Federal Housing Administration	3	3	-1	2,630	2,630	2,633	
Department of Transportation:							

Table 6. Schedule C (Memorandum)-Federal Agency Borrowing Financed Through the Issue of Treasury Securities, October 2021 and Other Periods - Continued

		Transactions		Account Balances Current Fiscal Year			
Classification		Fiscal Yea	r to Date	Beginn	Close of		
	This Month	This Year	Prior Year	This Year	This Month	This Month	
Borrowing from the Federal Financing Bank: - Continued							
Maritime Administration:							
Maritime Guaranteed Loan (Title XI) FFB Financing Account	-4	-4	-4	312	312	308	
Department of the Treasury:							
Departmental Offices:							
Community Development Financial Institutions Fund	2	2	9	1,208	1,208	1,209	
Department of Veterans Affairs:							
Guaranteed Transitional Housing Loans for Homeless Veterans				4	4	4	
Independent Agencies:							
Postal Service				11,000	11,000	11,000	
Total Borrowing from the Federal Financing Bank	64	64	599	79,667	79,667	79,731	

Note: Details may not add to totals due to rounding.

Note: This table includes lending by the Federal Financing Bank accomplished by the purchase of agency financial assets, by the acquisition of agency debt securities, and by direct loans on behalf of an agency. The Federal Financing Bank borrows from Treasury and issues its own securities and in turn may loan

these funds to agencies in lieu of agencies borrowing directly through Treasury or issuing their own securities.

... No Transactions

^(**) Less than absolute value of \$500,000

Table 6. Schedule D-Investments of Federal Government Accounts in Federal Securities, October 2021 and Other Periods
[\$ millions]

	[\$ milli	ions]				
Classification	Net	Purchases or Sale	s (-)		ies Held as Invest urrent Fiscal Yea	
Glassification	This Month	Fiscal Yea		Beginn		Close of
		This Year	Prior Year	This Year	This Month	This Month
Federal Funds:				050	252	05/
Department of Agriculture	2	2		250	250	250
Department of Commerce Department of DefenseMilitary Programs:	2	2	2			
Defense Cooperation Account				8	8	8
Department of Energy	1,435	1,435	26	55,662	55,662	57,098
Department of Health and Human Services	19,181	19,181	15,968			19,18
Department of Homeland Security			2	1,342	1,342	1,342
Department of Housing and Urban Development:				,-	,-	,-
Housing Programs:						
Federal Housing Administration Fund	830	830	626	94,132	94,132	94,962
Government National Mortgage Association:						
Guarantees of Mortgage-Backed Securities	1	1	2,321	14,294	14,294	14,294
Department of the Interior	1,691	1,691	38	12,806	12,806	14,497
Department of Justice	(**)	(**)	(**)	168	168	168
Department of Labor	3,449	3,449	4,356	50,341	50,341	53,790
Department of State:						
Foreign Service Retirement and Disability Fund	1	1	1	44	44	46
Other				12	12	12
Department of Transportation	98	98		2,249	2,249	2,347
Department of the Treasury	-49	-49	152	24,742	24,742	24,693
Department of Veterans Affairs:						
Veterans Reopened Insurance Fund	-1	-1	-1	49	49	49
Servicemen'S Group Life Insurance Fund			52	2,523	2,523	2,523
Other Defense Civil Programs:						
Uniformed Services Retiree Health Care Fund	15,455	15,455	13,949	289,738	289,738	305,193
International Assistance Programs				6,128	6,128	6,128
Office of Personnel Management:	204	004	200	22.242	00.040	00.04
Postal Service Contributions	-601	-601	-326	38,849	38,849	38,247
Independent Agencies:						
Federal Deposit Insurance Corporation:	-295	-295	-627	115,527	115,527	115,232
Deposit Insurance Fund FSLIC Resolution Fund				882	882	115,232
Federal Housing Finance Agency	(**) 112	(**)	(**) 149	130	130	242
National Credit Union Administration	1,003	1,003	1,146	19,804	19,804	20,807
Postal Service	-2,096	-2,096	-1,314	24,655	24,655	20,807
Other	-2,090	-2,030	-1,514	24,000	24,000	22,000
Treasury Securities	-845	-845	-147	11,120	11,120	10,275
Other	232	232	199	2,135	2,135	2,367
Total Treasury Securities	39,604	39,604	36,572	767,591	767,591	807,195
Total Federal Funds	39,604	39,604	36,572	767,591	767,591	807,195
	39,004	39,004	30,372	767,391	707,391	007,190
Trust Funds:						
Legislative Branch:	/++\	/++\	/++\	22	00	0.5
Library of Congress	(**)	(**)	(**)	36	36	
United States Tax Court	(**)	(**)	(**)	13	13	13
Other	1	1	1	35	35	36
Judicial Branch: Judicial Retirement Funds	(**)	(**)	51	1,610	1,610	1,610
Department of Agriculture				1,010	1,010	
Department of Agriculture Department of Commerce				12,159	12,159	
Department of DefenseMilitary Programs:				12,109	12,100	12,100
Voluntary Separation Incentive Fund	6	6	9	62	62	68
Other	-35	-35	-53	1,807	1,807	1,77
Department of Health and Human Services:	55	00	33	1,007	1,007	1,77
Federal Supplementary Medical Insurance Trust Fund	504	504	-16,441	170,677	170,677	171,18
Other	143	143	-14,209	140,251	140,251	140,394
Department of Homeland Security	129	129	84	10,059	10,059	10,189
Department of the Interior	-23	-23	(**)	96	96	
Department of Labor:						
Unemployment Trust Fund	-871	-871	7,192	53,135	53,135	52,264
Other	10	10	13	46	46	
Department of State:						
Foreign Service Retirement and Disability Fund	-51	-51	-52	20,347	20,347	20,297

Table 6. Schedule D-Investments of Federal Government Accounts in Federal Securities, October 2021 and Other Periods - Continued
[\$ millions]

	[\$ milli	ons]				
Classification	Net F	Purchases or Sales	s (-)		es Held as Invest urrent Fiscal Yea	
	This Manth	Fiscal Yea	r to Date	Beginn	Close of This Month	
	This Month	This Year	Prior Year	This Year This Month		
Trust Funds: - Continued						
Other	4	4	1	46	46	50
Department of Transportation:						
Airport and Airway Trust Fund	-3,024	-3,024	12,652	15,902	15,902	12,878
Highway Trust Fund	2,033	2,033	12,495	12,043	12,043	14,076
Department of the Treasury	-87	-87	-92	3,995	3,995	3,908
Department of Veterans Affairs:						
General Post Fund, National Homes				90	90	90
National Service Life Insurance	-29	-29	-40	1,476	1,476	1,447
United States Government Life Insurance Fund	(**)	(**)	(**)	2	2	2
Veterans Special Life Insurance Fund	-12	-12	-14	1,064	1,064	1,052
Corps of Engineers	132	132	140	9,451	9,451	9,583
Other Defense Civil Programs:						
Military Retirement Fund	110,500	110,500	88,191	1,032,000	1,032,000	1,142,500
Other	-9	-9	-8	1,104	1,104	1,094
Environmental Protection Agency	142	142	-62	6,085	6,085	6,227
National Aeronautics and Space Administration				15	15	15
Office of Personnel Management:						
Civil Service Retirement and Disability Fund						
Treasury Securities	-14,570	-14.570	-3.626	925,846	925.846	911,276
Employees Life Insurance Fund	33	33	48	50,151	50,151	50,184
Employees and Retired Employees Health Benefits Fund	186	186	399	27,978	27,978	28,164
Social Security Administration:				,	,	-, -
Federal Old-Age and Survivors Insurance Trust Fund	-9,394	-9,394	-10,346	2,755,785	2,755,785	2,746,390
Federal Disability Insurance Trust Fund	-801	-801	-1,408	98,032	98,032	97,23
Independent Agencies:			,			
Harry S Truman Scholarship Foundation				20	20	20
Japan-United States Friendship Commission				36	36	36
Railroad Retirement Board						•
Treasury Securities	-97	-97	211	2,589	2,589	2,492
Agency Securities	(**)	(**)		1	1	2, 102
Other	()	()		·	•	
Treasury Securities	-62	-62	44	1,399	1,399	1,337
Total Treasury Securities	84,756	84,756	75.181	5,355,447	5.355.447	5,440,203
Total Agency Securities	(**)	(**)		0,000,447	0,000,447	5,110,200
Total Trust Funds	84,756	84,756	75,181	5,355,448	5,355,448	5,440,204
Grand Total	124,359	124,359	111,753	6,123,040	6,123,040	6,247,399
Granu Total	124,359	124,359	111,/53	0,123,040	ნ,1∠ა,040	0,247,39

Note: Investments are in Treasury securities unless otherwise noted.

... No Transactions

^(**) Less than absolute value of \$500,000

Table 6. Schedule E-Net Activity, Guaranteed and Direct Loan Financing, October 2021 and Other Periods
[\$ millions]

Classification

Net Transactions (-) denotes net reduction of

asset accounts

Account Balances Current Fiscal Year

			_				
	This Month	Fiscal Yea		Beginr		Close of This Month	
		This Year	Prior Year	This Year	This Month	THIS WICHTH	
Guaranteed Loan Financing Activity:							
Department of Agriculture:							
Farm Service Agency:	/**\	/**\	4	4.47	4.47	4.4-	
Commodity Credit Corporation Export Fund	(**)	(**)	-1	147	147	147	
Agricultural Credit Insurance Fund	-1	-1	4	-143	-143	-144	
Natural Resources Conservation Service:				(**)	/**\	/**	
Agricultural Resource Conservation Demonstration Program				(**)	(**)	(**	
Rural Housing Service:	(++)	(++)	/++\	40	40	4.6	
Rural Community Facility Loans	(**)	(**)	(**)	-18	-18	-18	
Rural Housing Insurance Fund	-30	-30	-35	220	220	189	
Rural Business - Cooperative Service:		•	•	404	404	400	
Rural Business and Industry Loans	-2	-2	-9	-134	-134	-136	
Renewable Energy Guaranteed Loan Account	(**)	(**)	(**)	-27	-27	-27	
Biorefinery Assistance Loan Account				-76	-76	-76	
Rural Utilities Service:	(++)	/++\		05	0.5	0.5	
Rural Water and Waste Disposal Fund	(**)	(**)		-25	-25	-25	
Department of Commerce:							
General Administration:							
Emergency Oil, Gas, and Steel Account				5	5		
Department of DefenseMilitary Programs				-45	-45	-45	
Department of Education:							
Office of Student Financial Assistance:							
Federal Family Education Loans	-318	-318	-314	15,256	15,256	14,938	
Department of Energy:							
Title 17 Innovative Technology Loans			(**)	-121	-121	-121	
Department of Health and Human Services:							
Health Resources and Services Administration:							
Health Center Loans				-1	-1	-1	
Health Education Assitance Loans				-70	-70	-70	
Department of Housing and Urban Development:							
Public and Indian Housing Programs:							
Indian Housing Loans	-2	-2	-2	-141	-141	-143	
Native Hawaiian Housing Loans	(**)	(**)	(**)	-1	-1		
Community Planning and Development:							
Community Development Loans				-7	-7	-7	
Housing Programs:							
FHA-Mutual Mortgage Insurance Loans	22	22	286	52,649	52,649	52,67	
FHA-General and Special Risk Fund	24	24	206	4,354	4,354	4,378	
Home Ownership Preservation Entity Fund	(**)	(**)	(**)	1	1	•	
Government National Mortgage Association:							
Guarantees of Mortgage-Backed Securities	-155	-155	-151	5,955	5,955	5,800	
Department of the Interior:							
Bureau of Indian Affairs and Bureau of Indian Education	(**)	(**)	(**)	-78	-78	-78	
Department of Transportation:							
Office of the Secretary:							
Minority Business Resource Center Fund				(**)	(**)	(**	
Federal Highway Administration:							
Transportation Infrastructure Finance and Innovation Fund				(**)	(**)	(**	
Maritime Administration:				. ,	. ,	•	
Maritime Guaranteed Loan (Title XI) Fund	(**)	(**)	(**)	-51	-51	-51	
Department of the Treasury:	()	()	()				
Departmental Offices:							
Air Transportation Stabilization Fund				(**)	(**)	(**	
Troubled Assets Insurance Financing Fund				(**)	(**)	(**	
Troubled Asset Relief Program				-1	-1	-1	
Department of Veterans Affairs:				-1	-1		
Veterans Benefits Administration:							
Veterans Housing Benefit Program Fund	-220	-220	-159	-8,214	-8,214	-8,434	
	-220	-220	-109	0,214	-0,214	-0,43	
International Assistance Programs:							

Table 6. Schedule E-Net Activity, Guaranteed and Direct Loan Financing, October 2021 and Other Periods - Continued [\$ millions]

Classification	(-) de	Net Transactions notes net reduction asset accounts	on of	Account Balances Current Fiscal Year			
		Fiscal Yea	r to Date	Beginr	ning of	Close of	
	This Month	This Year	Prior Year	This Year	This Month	This Month	
Guaranteed Loan Financing Activity: - Continued				267	267	26	
Ukraine Export Credit Insurance Fund Loan Guarantees to Israel				-267 -1,034	-267 -1,034	-267 -1,034	
Urban and Environmental Credit Guaranteed Loans				-1,034	-1,034	-1,03	
Microenterprise and Small Enterprise Development				(**)	(**)	(**	
Development Credit Authority Loan Fund				-99	-99	-99	
Tunisia Loan Fund				-1,074	-1,074	-1,074	
Overseas Private Investment Corporation				278	278	278	
United States International Development Finance Corporation	141	141	-8	-7	-7	135	
Microenterprise and Small Enterprise Development				(**)	(**)	(**	
Urban and Environmental Credit	1	1	(**)	10	10	10	
Small Business Administration:							
Business Loan Fund	40,678	40,678	157	-224,092	-224,092	-183,414	
Independent Agencies:							
Export-Import Bank of the United States	-111	-111	69	-44	-44	-15	
Net Activity, Guaranteed Loan Financing	40,027	40,027	43	-156,935	-156,935	-116,907	
Direct Loan Financing Activity:							
Department of Agriculture:							
Farm Service Agency:							
Agricultural Credit Insurance Fund	50	50	16	14,015	14,015	14,066	
Farm Storage Facility Loans	10	10	2	1,032	1,032	1,043	
Apple Loans Fund				(**)	(**)	(**	
Emergency Boll Weevil Loan Fund			-2	(**)	(**)	(**	
Rural Housing Service:	10	10	64	10.070	10.070	10.000	
Rural Community Facility Loans Fund Rural Housing Insurance Fund	-117	-117	-100	10,970 15,370	10,970 15,370	10,980 15,254	
Multifamily Housing Revitalization Loan Account	-117	-117	1	524	524	523	
Rural Business - Cooperative Service:				52 4	024	020	
Rural Business and Industry Loan Fund	(**)	(**)	(**)	-1	-1		
Rural Development Loan Fund	-4	-4	-3	260	260	256	
Rural Economic Development Loan Fund	-1	-1	(**)	184	184	183	
Rural Microenterprise Investment Loans	(**)	(**)	(**)	39	39	38	
Rural Utilities Service:	. ,						
Rural Water and Waste Disposal Loans	8	8	-50	12,788	12,788	12,796	
Rural Electrification and Telecommunications Fund	46	46	168	50,771	50,771	50,816	
Rural Telephone Bank	(**)	(**)	-1	62	62	6	
Distance Learning and Telemedicine Program	7	7	-6	478	478	485	
Rural Development Insurance Fund				1,065	1,065	1,06	
Foreign Agricultural Service:							
P.L. 480 Direct Loan Fund	-4	-4	-7	290	290	28	
International Debt Reduction			(**)	-84	-84	-84	
Department of Commerce:							
National Oceanic and Atmospheric Administration:			_	050	050	22	
Fisheries Finance	-7	-7	3	359	359	36°	
Department of DefenseMilitary Programs Department of Education:	-/	-/	18	1,597	1,597	1,590	
Office of Postsecondary Education:							
College Housing and Academic Facilities Loans			(**)	2	2	2	
Historically Black College and University Capital Financing			()			4	
Fund	14	14	70	130	130	144	
Office of Student Financial Assistance:				.00			
Federal Direct Student Loans	2,177	2,177	3,752	1,119,566	1,119,566	1,121,743	
Teach Grant Loans	-10	-10	-4	596	596	586	
Temporary Student Loan Purchase Authority	-120	-120	-175	43,452	43,452	43,33	
Department of Energy:							
Advanced Technology Vehicles Manufacturing Loans				1,005	1,005	1,005	
Title 17 Innovative Technology Loans	-44	-44	392	15,015	15,015	14,97	
Department of Health and Human Services:							
Consumer Operated and Oriented Plan			-13	61	61	6	
Consumer Operated and Oriented Plan Program Contingency Fund			-1	49	49	49	

Table 6. Schedule E-Net Activity, Guaranteed and Direct Loan Financing, October 2021 and Other Periods - Continued [\$ millions]

Classification		Net Transactions notes net reduction asset accounts	on of	A Co		
		Fiscal Yea	ar to Date	Beginn	ing of	Close of
	This Month	This Year	Prior Year	This Year	This Month	This Month
Direct Loan Financing Activity: - Continued						
Disaster Assistance Loan Fund	-2	-2	5	56	56	54
Department of Housing and Urban Development:						
Housing Programs:						
Emergency Homeowners' Relief Fund	(**)	(**)	(**)	1	1	
FHA-Mutual Mortgage Insurance Loans				(**)	(**)	(**
FHA-General and Special Risk Fund	2	2	-1	2,526	2,526	2,528
Green Retrofit Program for Multifamily Housing Fund	-1	-1	(**)	10	10	,
Department of the Interior:						
Bureau of Reclamation	(**)	(**)		28	28	28
Bureau of Indian Affairs and Bureau of Indian Education	(**)	(**)	(**)	1	1	•
Assistance to American Samoa Loan Fund				7	7	7
Department of State:						
Administration of Foreign Affairs:						
Repatriation Loans	-1	-1	(**)	-1	-1	-:
Department of Transportation:						
Federal Highway Administration:						
Transportation Infrastructure Finance and Innovation Fund	-533	-533	-152	12,385	12,385	11,85
Tiger Tifia Loan Fund				62	62	6
Federal Railroad Administration:						
Railroad Rehabilitation and Improvement Loan Fund	-1	-1	-1	541	541	54
Maritime Administration:						
Maritime Guaranteed Loan (Title XI) FFB Financing Account	-4	-4	-4	300	300	29
Department of the Treasury:						
Departmental Offices:						
Community Development Financial Institutions Fund	2	2	9	1,306	1,306	1,30
GSE Mortgage-Backed Securities Purchase Program				4,613	4,613	4,61
Temporary Credit and Liquidity Program	-85	-85	-383	1,257	1,257	1,17
Troubled Asset Relief Program				13	13	1:
Small Business Lending Program	-1	-1	-1	31	31	3
ESF - Economic Stabilization Program	-3	-3	175	23,468	23,468	23,46
Bureau of the Fiscal Service				(**)	(**)	(**
Department of Veterans Affairs:						
Veterans Benefits Administration:						
Veterans Housing Benefit Program Fund	-7	-7	-4	395	395	38
Native American Veteran Housing Fund	(**)	(**)	(**)	60	60	
Transitional Housing Loans	(**)	(**)	(**)	-1	-1	=
Vocational Rehabilitation Loan Fund	(**)	(**)	(**)	(**)	(**)	(**
Environmental Protection Agency:						
Water Infrastructure Finance and Innovation Loan Program	89	89	1	716	716	80
International Assistance Programs:						
International Security Assistance:						
Foreign Military Loan Program				1,558	1,558	1,55
Military Debt Reduction				39	39	3
Agency for International Development:						
International Debt Reduction				-172	-172	
Overseas Private Investment Corporation				2,902	2,902	
International Monetary Programs				-278	-278	
United States International Development Finance Corporation	172	172	305	3,291	3,291	3,46
International Debt Reduction				-19	-19	-1
Small Business Administration:						
Business Loan Fund	1	1	(**)	183	183	
Disaster Loan Fund	8,389	8,389	1,323	239,986	239,986	248,37
Independent Agencies:						
Export-Import Bank of the United States	-41	-41	-39	8,831	8,831	8,79
Federal Communications Commission:				,		
Spectrum Auction Loan Fund	(**)	(**)		(**)	(**)	(**
Net Activity, Direct Loan Financing	9,992	9,992	5,355	1,593,687	1,593,687	1,603,679

Note: Federal credit programs provide benefits to the public in the form of direct loans and loan guarantees. This table reflects cash transactions and balances of the nonbudgetary financing fund accounts that result from the disbursement of loans, collection of fees, repayment of principle, sale of collateral, interest, and subsidy received from the credit program accounts at

net present value in accordance with the Credit Reform Act of 1990. Unreimbursed costs such as administrative expenses and subsidy payments are reported on a cash basis and included within each program's budgetary totals in Table 5.

^{...} No Transactions

^(**) Less than absolute value of \$500,000

Table 7. Receipts and Outlays of the U.S. Government by Month, Fiscal Year 2022

Legislative Branch 508 Judicial Branch 815 Department of Agricultures: 175 Commodity Credit Corporation 4,186 Foreign Agricultural Service 175 Other 21,506 Department of Commerce 801 Department of Defense-Military Programs: Military Personnel Military Personnel 30,686 Operation and Maintenance 21,442 International Reconstruction and Other 8.679 Assistance Procurement 8.679 Research, Development, Test, and Evaluation 5.332 Military Construction 829 Family Housing 99 Revolving and Management Funds -1,454 Other -131 Total Department of Defense-Military Programs 65,482 Department of Education 14,669 Department of Health and Human Services: National Institutes of Health Satisfact Size for Medicair and Medicaid Services: 43,372 Federal Hospital Insurance 71 Trust Fund 40,022<	Sept.	Fiso Yea Dat	ar to	Com- parable Period Prior F.Y
Social Insurance and Retirement Peccepts: 9.588 Unemployment Insurance (Employment Insurance) 2,433 Other Retirement 5.71 Existe and Cill Taxes 2,458 Customs Duties 7,770 Miscellaneaus Recepts 8,008 Total-Receipts This Year 283,927 (OH-Budget) 71,282 (OH-Budget) 78,282 (OH-Budget) 768,234 (OH-Budget) 68,483 Volume Fill Value Franch 500 Judicial Parameter 815 Department of Agriculture: 815 Commodity Credit Croporation 4,186 Foreign Apricultural Service 175 Other 21,506 Department of Lorentee 801 Department of Defense-Millary Programs: Military Personnel Military Personnel 30,688 Operation and Maintenance 21,482 International Reconstruction and Other Assistance 8,679 Research, Development, Test, and Evaluation 8,679 Research, Development, Test, and Evaluation 3,342 <td></td> <td>143</td> <td>13,908</td> <td>108,74</td>		143	13,908	108,74
Employment Insurance		15	5,707	9,15
Denimplayment Insurance 1571 Excise Taxese 5,586 Estate and Gif Taxes 2,488 Customs Duties 7,770 Miscoelianeous Receipts 8,908 Total-Receipts This Year 283,927 GOH-Budget) 71,265 GOH-Budget) 71,265 GOH-Budget) 71,265 GOH-Budget) 71,260 GOH-Budget) 71,260 GOH-Budget) 71,260 GOH-Budget) 71,260 GOH-Budget) 71,260 GOH-Budget) 70,260 GOH-Budget) 70,260				
Other Returnent 5.71 Estake may G.H.T axes 2.458 Custams Duties 7.770 Miscollanous Receipts 8.908 Total-Receipts This Year 283.927 (On-Budget) 771.202 (On-Budget) 768.224 (On-Budget) 768.224 (On-Budget) 608.224 (On-Budget) 608.224 (On-Budget) 768.224 (On-Budget) 768.224 Collegative Branch 815 Logistic Branch 815 Logistic Branch 815 Logistic Corporation 4.186 Foreign Agricultural Service 175 Collinary 21.506 Department of Commostry Oreatt Corporation 4.186 Foreign Agricultural Service 21.506 Orbard Orbard Markmanne 21.506 Department of DefenseMilitary Programs 801 Military Construction and Other 8.679 Research, Development, Test, and Evaluation 6.329 Military Construction 829 Reavoling an			6,588	93,45
Existe and Gift Taxes		2	2,433	1,89
Estate and Gift Taxes 2,458 Customes Duties 7,770 Miscollaneous Receipts 8,908 Total-Receipts This Year 232,635 (On-Budget) 71,292 (On-Budget) 688,234 (On-Budget) 688,234 (On-Budget) 508 Outlays:			571	52
Gustoms Duties 7,770 Missollaneous Receipts This Year 283,927 Yorla-Receipts This Year 27,263 (On-Budget) 71,292 Total-Receipts Prior Year 237,697 (On-Budget) 682,244 (Off-Budget) 68,243 Outlays: Class Standard Stranch Suppartment of Agriculture: 815 Commodity Credit Corporation 4,186 Forcing Agricultural Service 175 Other 21,506 Department of Commerce 801 Department of Defense-Military Programs: Military Personal Military Personal 8,679 Research, Development, Test, and Evaluation 5,332 Military Carsonal and Maintenance 21,442 International Reconstruction and Other 4,835 Assistance 7 Frouverment 8,679 Research, Development, Test, and Evaluation 5,332 Military Crancial and Human Services: 1,454 Other 1,544 Other 65,842 Department of Energy <td></td> <td></td> <td>5,586</td> <td>4,74</td>			5,586	4,74
Miscalaneous Receipts 8,908 Total-Receipts This Year 212,635 (Ort-Budget) 71,292 Total-Receipts Prior Year 237,607 (Ort-Budget) 686,234 (Ort-Budget) 696,240 Outlays: Legislative Branch Legislative Branch 508 Department of Agriculture: Commodity Credit Corporation Commodity Credit Corporation 4,186 Foreign Agricultural Service 175 Other 21,506 Department of Defense-Millitary Programs: International Reconstruction and Other Admissionance Assistance 8,679 Research, Development, Test, and Evaluation 5,332 Milliary Construction 809 Parally Housing 99 Reveloving and Management Funds -1,54 Other -1,511 Department of Defense-Milliary Programs 85,482 Department of Education 14,669 Other 3,334 Department of Education 4,669 Department of Health and Human Services: -1,311			2,458 7,770	2,14 6,15
Total-Receipts This Year 283,927 (On-Budget) 71,292 Total-Receipts Prior Year 237,697 (On-Budget) 68,234 (Off-Budget) 69,463 Outlays: Classibilities Branch 508 Judicial Branch 815 Department of Agriculture: Commodity Credit Corporation 4,186 Commodity Credit Corporation 4,186 Other 21,506 Department of Defense-Military Programs: Military Personnel Military Personnel 30,686 Operation and Maintenance 21,442 International Reconstruction and Other 8,679 Research, Development, Test, and Evaluation 8,679 Research, Development, Test, and Evaluation 8,679 Research, Development Tends 1,454 Other 14,680 Revolving and Management Funds 1,454 Other 3,349 Department of Education 43,681 Department of Education 43,681 Department of Medicare and Medicard Services: 5,276 Federa			8,908	10,87
(On-Budget) 71,292 Total-Receips Prior Year 237,607 Con-Budgeth 688,234 COR-Budgeth 688,234 COR-Budgeth 508 Judicial Branch 508 Undicial Branch 315 Department of Agricultural 670 (eph Agricultural Service) 175 Other 21,506 Department of Commerce 801 Department of Defense-Military Programs: Military Personnel Military Personnel 30,860 Operation and Maintenance 21,442 International Reconstruction and Other A332 Assistance 223 Procurement 8,679 Research, Development, Test, and Evaluation 5,332 Military Construction 823 Farnity Housing 93 Revolving and Maragement Funds 1,454 Other 14,560 Other 15,452 Other 14,669 Department of Defense-Military Programs 55,482 Department of Health and Human Services: 3,434	_		3,927	10,07
Coff-Budget)	=		2,635	
Total—Receipts Prior Year 237.697 (On-Budget) 168.234 (Or-Budget) 69.463 Outlays:	=			
(On-Budget) 68,234 (Orl-Budget) 69,435 Outlays: 69,435 Legislative Branch 508 Judicial Branch 815 Department of Agricultural Service 175 Commodity Credit Corporation 4,186 Foreign Agricultural Service 175 Other 21,506 Department of Commerce 801 Department of Commerce 801 Department of Defense-Military Programs: International Reconstruction and Other Assistance 14,424 Procurement 8,679 Research, Development, Test, and Evaluation 5,332 Military Construction 829 Revolving and Management Funds -1,454 Other -131 Total Department of Education 65,482 Department of Education 65,482 Department of Health and Human Services: 3,339 National Institutes of Health 3,309 Centers for Medicare and Medicaid Services: 43,372 Federal Mospital Insurance Trust Fund 40,022	=		1,292	
Outlays: 508 Judical Branch 508 Judical Branch 815 Department of Agriculture: 67 Commodity Credit Corporation 4,188 Foreign Agricultural Service 175 Other 21,508 Department of DefenseMilitary Programs: 801 Military Personnel 30,686 Operation and Maintenance 21,442 International Reconstruction and Other Assistance Assistance				237,69
Outlays: 508 Legislative Branch 508 Judicial Branch 815 Department of Agriculture: 175 Commodity Credit Corporation 4,186 Foreign Agricultural Service 175 Other 21,506 Department of DefenseMilitary Programs: Military Personnel Military Personnel 30,686 Operation and Maintenance 21,442 International Reconstruction and Other Assistance Assistance 679 Procurement 6,679 Research, Development, Test, and Evaluation 5,332 Military Construction 829 Family Housing 99 Revolving and Management Funds 1,454 Other 131 Total Department of Defense-Military Programs 65,482 Department of Education 14,669 Department of Health and Human Services: Naisonal Institutes of Health National Institutes of Health 3,392 Centers for Medicare and Medicaid Services: Naisonal Institutes of Health Grants to States for Medica	_			168,23
Legislative Branch 508 Judicial Branch 815 Department of Agricultures 175 Commodity Gredit Corporation 4,186 Foreign Agricultural Service 175 Other 21,506 Department of Defense-Military Programs Military Personnel Military Personnel 30,686 Operation and Maintenance 21,442 International Reconstruction and Other Assistance Assistance Procurement 8,679 Research, Development, Test, and Evaluation 63,322 Military Construction 829 Family Housing 99 Revolving and Management Funds -1,454 Other -131 Total Department of Defense-Military Programs 66,482 Department of Education 14,669 Department of Energy 3,434 Department of Health and Human Services: National Institutes of Health Grants to States for Medicain 43,372 Federal Hospital Insurance Trust Fund 5,072 Federal Hospital Insurance Trus	=			69,46
Legislative Branch 508 Judicial Branch 815 Department of Agriculture: 4,186 Commodity Great Corporation 4,186 Foreign Agricultural Service 175 Other 21,506 Department of Defense-Military Programs: Military Personnel Military Personnel 30,686 Operation and Maintenance 21,442 International Reconstruction and Other Assistance Assistance Procurement 8,679 Research, Development, Test, and Evaluation 63,322 Military Construction 829 Family Housing 99 Revolving and Management Funds -1,454 Other 14,669 Department of Education 14,669 Department of Energy 3,434 Department of Health and Human Services: National Institutes of Health Sational Institutes of Health 3,399 Centers for Medicare and Medicald Services: 6,362 Grants to States for Medicain 43,572 Federal Hospital Insurance Trust Fund<	=		-	
Judical Branch 815			508	50
Department of Agriculture: 4,186 Commotity Credit Corporation 4,186 Foreign Agricultural Service 175 Other 21,506 Department of Commerce 801 Department of DefenseMilitary Programs: Miliary Personnel Military Personnel 30,686 Operation and Maintenance 21,442 International Reconstruction and Other Assistance Procurement 8,679 Research, Development, Test, and Evaluation 8,232 Milliary Construction 829 Family Housing 99 Revolving and Management Funds 1,454 Other 1311 Total Department of Energy 3,434 Department of Energy 3,434 Department of Health and Human Services: 1,466 National Institutes of Health 3,309 Centers for Medicare and Medicaid Services: 6,506 Grants to States for Medicaid Services: 6,506 Trust Fund 40,022 Other -34,051 Department of Howeland Security 6,339			815	81
Coting				
Other 21,506 Department of Commerce 801 Department of Defense-Military Programs: Image: Commerce of Defense-Military Programs: Military Personnel 30,886 Operation and Maintenance 21,422 International Reconstruction and Other Assistance		4	4,186	7,74
Department of Defenses—Military Programs: Military Personnel 30.686 Operation and Maintenance 21,442 International Reconstruction and Other Assistance Procurement Assistance 8.679 Research, Development, Test, and Evaluation 5.332 Military Construction 829 Family Housing 99 Revolving and Management Funds -1,454 Other -131 Total Department of Defense—Military Programs 65,482 Department of Energy 3,434 Department of Health and Human Services: 43,372 Rederal Hospital Insurance Trust Fund 25,276 Federal Hospital Insurance Trust Fund 40,022 Other 36,506 Administration for Children and Families 6,072 Other -34,051 Department of Housing and Urban Development 4,689 Department of Housing and Urban Development 4,689 Department of Usbor: 2,760 Department of Usbor: 2,760 Department of State 2,184 Department of Trans			175	12
Department of Defense-Military Programs: Military Personnel 30,686		2	21,506	23,99
Military Personnel 30,686 Operation and Maintenance 21,442 International Reconstruction and Other Assistance Procurement 8,679 Research, Development, Test, and Evaluation 5,332 Military Construction 829 Family Housing 99 Revolving and Management Funds -1,454 Other -131 Total Department of DefenseMilitary Programs 65,482 Department of Energy 3,434 Department of Health and Human Services: 3,309 Centers for Medicare and Medicaid Services: 66,822 Grants to States for Medicaid 43,372 Federal Hospital Insurance Trust Fund 25,276 Federal Supplementary Medicail Insurance 40,022 Other 36,506 Administration for Children and Families 6,072 Other 34,051 Department of Housing and Urban Development 4,889 Department of Housing and Urban Development 1,275 Department of Labor: 2,760 Department of Labor: 2,184 <t< td=""><td></td><td></td><td>801</td><td>1,28</td></t<>			801	1,28
Operation and Maintenance 21,442 International Reconstruction and Other Assistance Procurement 8,679 Research, Development, Test, and Evaluation 5,332 Military Construction 829 Family Housing 99 Revolving and Management Funds -1,454 Other -131 Total Department of DefenseMilitary Programs 65,482 Department of Education 14,669 Department of Education 3,434 Department of Health and Human Services: 3,309 National Institutes of Health 3,309 Centers for Medicare and Medicaid Services: Grants to States for Medicaid 43,372 Federal Hospital Insurance Trust Fund 25,276 Federal Supplementary Medical Insurance Trust Fund 40,022 Other -34,051 Department of Homeland Security 6,372 Other -34,051 Department of Homeland Security 6,339 Department of Usuitice 2,760 Department of Usuitice 2,760	=			
International Reconstruction and Other Assistance		30	80,686	34,70
Assistance Procurement Research, Development, Test, and Evaluation Ristary Construction Revolving and Management Funds Other Clare Human Services: Department of Education National Institutes of Health and Human Services: Grants to States for Medicare and Medicaid Services: Grants to States for Medicare and Medicaid Services Grants to States for Medicare Trust Fund Federal Supplementary Medical Insurance Trust Fund Other Other Other Other Other 36,506 Administration for Children and Families Department of Housing and Urban Development Heaptment of Housing and Urban Development Unemployment Trust Fund Other 1,276 Department of Housing and Urban Development Unemployment Trust Fund Other 3,454 Other 3,727 Other 3,918		2	21,442	22,96
Procurement 8,679 Research, Development, Test, and Evaluation 5,332 Military Construction 829 Family Housing 99 Revolving and Management Funds -1,454 Other -131 Total Department of DefenseMilitary Programs 55,482 Department of Energy 3,434 Department of Health and Human Services:				
Research, Development, Test, and Evaluation 5,332 Military Construction 829 Family Housing 99 Revolving and Management Funds -1,454 Other -131 Total Department of Defense-Military Programs Department of Education 14,669 Department of Education 14,669 Department of Health and Human Services: National Institutes of Health 3,309 Centers for Medicare and Medicaid Services: Grants to States for Medicaid 25,276 Federal Hospital Insurance Trust Fund 25,276 Federal Supplementary Medical Insurance Trust Fund 40,022 Other 36,506 Administration for Children and Families 6,072 Other 34,051 Department of Homeland Security 6,339 Department of Housing and Urban Development 4,689 Department of Housing and Urban Development 1,275 Department of Justice 2,760 Department of Justice 2,760 Department of Justice 2,760 Department of State 2,184 Department of State 2,184 Department of Transportation: Highway Trust Fund 3,727 Other 3,3918				(**
Military Construction 829 Family Housing 99 Revolving and Management Funds -1,454 Other -131 Total Department of DefenseMilitary Programs 65,482 Department of Education 14,669 Department of Health and Human Services: National Institutes of Health National Institutes of Health 3,309 Centers for Medicare and Medicaid Services: Grants to States for Medicaid Grants to States for Medicaid Insurance 43,372 Federal Hospital Insurance Trust Fund 25,276 Federal Supplementary Medical Insurance Trust Fund Other 36,506 Administration for Children and Families 6,072 Other -34,051 Department of Homeland Security 6,339 Department of Housing and Urban Development 4,689 Department of Justice 2,760 Department of Justice 2,760 Department of State 2,184 Department of State 2,184 Department of Transportation: 1,360 Highway Trust Fund 3,727		8	8,679	9,32
Revolving and Management Funds -1,454 Other -1-311 Total Department of Defenser-Military Programs 65,482 Department of Education 14,669 Department of Health and Human Services: National Institutes of Health and Human Services: Grants to States for Medicare and Medicaid Services: Grants to States for Medicaid 43,372 Federal Hospital Insurance Trust Fund 25,276 Federal Supplementary Medical Insurance Trust Fund 40,022 Other 36,506 Administration for Children and Families 6,072 Other -34,051 Department of Housing and Urban Development 4,689 Department of Housing and Urban Development 1,275 Department of Justice 2,760 Department of Justice 2,760 Department of Labor: Unemployment Trust Fund 3,454 Other -1,360 Department of State 2,184 Department of Transportation: Highway Trust Fund 3,727 Other 3,918			5,332	7,95
Revolving and Management Funds Other -131 Total Department of Defense-Military Programs Department of Education 14,669 Department of Energy 3,434 Department of Health and Human Services: National Institutes of Health Centers for Medicaire and Medicaid Services: Grants to States for Medicaid Federal Hospital Insurance Trust Fund Federal Hospital Insurance Trust Fund Federal Supplementary Medical Insurance Trust Fund Other 36,506 Administration for Children and Families Other -34,051 Department of Homeland Security Department of Housing and Urban Development Department of the Interior Department of Justice Department of Justice Unemployment Trust Fund Other -1,360 Department of State Department of Transportation: Highway Trust Fund Other 3,918			829	1,02
Other -131 Total Department of DefenseMilitary Programs 65,482 Department of Education 14,669 Department of Health and Human Services: National Institutes of Health 3,309 Centers for Medicare and Medicaid Services: Grants to States for Medicaid A3,372 Federal Hospital Insurance Trust Fund 25,276 Federal Supplementary Medical Insurance Trust Fund 40,022 Other 36,506 Administration for Children and Families 6,072 Other -34,051 Department of Housing and Urban Development 4,689 Department of Housing and Urban Development 1,275 Department of Housing and Urban Development 4,689 Department of Justice 2,760 Department of Lustice 2,760 Department of Lustice 2,760 Department of State 2,184 Department of State 2,184 Department of State 3,918			99	8
Total Department of DefenseMilitary Programs Department of Education Department of Education Department of Energy 3,434 Department of Health and Human Services: National Institutes of Health 3,309 Centers for Medicare and Medicaid Services: Grants to States for Medicaid Federal Hospital Insurance Trust Fund Federal Supplementary Medical Insurance Trust Fund Other 36,506 Administration for Children and Families Other Other -34,051 Department of Homeland Security 6,339 Department of Housing and Urban Development Department of Housing and Urban Development Department of Labor: Unemployment Trust Fund Other -1,360 Department of State Department of State Department of State Other -1,360 Department of Transportation: Highway Trust Fund Other 3,918		-	-1,454	204
Department of Education 14,669 Department of Energy 3,434 Department of Health and Human Services: National Institutes of Health 3,309 Centers for Medicare and Medicaid Services: Grants to States for Medicaid 43,372 Federal Hospital Insurance Trust Fund 25,276 Federal Hospital Insurance Trust Fund 40,022 Other 36,506 Administration for Children and Families 6,072 Other 34,051 Department of Homeland Security 6,339 Department of Homeland Security 6,339 Department of Housing and Urban Development 4,689 Department of Housing and Urban Development 0,2760 Department of Labor: Unemployment Trust Fund 3,454 Other -1,360 Department of State 2,184 Department of State 2,184 Department of Transportation: Highway Trust Fund 3,727 Other 3,918		L.,	-131	26
Department of Energy 3,434 Department of Health and Human Services: National Institutes of Health 3,309 Centers for Medicare and Medicaid Services: Grants to States for Medicaid 43,372 Federal Hospital Insurance Trust Fund 25,276 Federal Supplementary Medical Insurance Trust Fund 40,022 Other 36,506 Administration for Children and Families 6,072 Other -34,051 Department of Homeland Security 6,339 Department of Housing and Urban Development 4,689 Department of Holusing and Urban Development of Justice 2,760 Department of Justice 2,760 Department of Labor: Unemployment Trust Fund 3,454 Other -1,360 Department of State 2,184 Department of Transportation: Highway Trust Fund 3,727 Other 3,918	_		5,482	76,53
Department of Health and Human Services: National Institutes of Health 3,309 Centers for Medicare and Medicaid Services: Grants to States for Medicaid 43,372 Federal Hospital Insurance Trust Fund 25,276 Federal Supplementary Medical Insurance Trust Fund 40,022 Other 36,506 Administration for Children and Families 6,072 Other -34,051 Department of Homeland Security 6,339 Department of Housing and Urban Development 4,689 Department of Housing and Urban Development 1,275 Department of Justice 2,760 Department of Labor: Unemployment Trust Fund 3,454 Other -1,360 Department of State 2,184 Department of State 2,184 Department of Transportation: Highway Trust Fund 3,727 Other 3,918			4,669	7,70
National Institutes of Health 3,309 Centers for Medicare and Medicaid Services: Grants to States for Medicaid 43,372 Federal Hospital Insurance Trust Fund 25,276 Federal Supplementary Medical Insurance Trust Fund 40,022 Other 36,506 Administration for Children and Families 6,072 Other -34,051 Department of Homeland Security 6,339 Department of Housing and Urban Development Department of the Interior 1,275 Department of Justice 2,760 Department of Justice 2,760 Department of Labor: Unemployment Trust Fund 3,454 Other -1,360 Department of State Department of State Department of Transportation: Highway Trust Fund 3,727 Other 3,918			3,434	3,23
Centers for Medicare and Medicaid Services: Grants to States for Medicaid 43,372 Federal Hospital Insurance Trust Fund 25,276 Federal Supplementary Medical Insurance Trust Fund 40,022 Other 36,506 Administration for Children and Families 6,072 Other -34,051 Department of Homeland Security 6,339 Department of Housing and Urban Development 4,689 Department of the Interior 1,275 Department of Justice 2,760 Department of Justice 2,760 Department of Labor: Unemployment Trust Fund 3,454 Other -1,360 Department of State 2,184 Department of Transportation: Highway Trust Fund 3,727 Other 3,918				
Grants to States for Medicaid 43,372 Federal Hospital Insurance Trust Fund 25,276 Federal Supplementary Medical Insurance Trust Fund 40,022 Other 36,506 Administration for Children and Families 6,072 Other -34,051 Department of Homeland Security 6,339 Department of Housing and Urban Development 4,689 Department of Housing and Urban Development 1,275 Department of Justice 2,760 Department of Justice 2,760 Department of Labor: Unemployment Trust Fund 3,454 Other -1,360 Department of State 2,184 Department of State 3,727 Other 3,918		:	3,309	3,01
Federal Hospital Insurance Trust Fund 25,276 Federal Supplementary Medical Insurance Trust Fund 40,022 Other 36,506 Administration for Children and Families 6,072 Other -34,051 Department of Homeland Security 6,339 Department of Housing and Urban Development 4,689 Department of He Interior 1,275 Department of Justice 2,760 Department of Labor: Unemployment Trust Fund 3,454 Other -1,360 Department of State 2,184 Department of Transportation: Highway Trust Fund 3,727 Other 3,918			10.0=5	44.0=
Federal Supplementary Medical Insurance Trust Fund 40,022 Other 36,506 Administration for Children and Families 6,072 Other -34,051 Department of Homeland Security 6,339 Department of Housing and Urban Development 4,689 Department of the Interior 1,275 Department of Justice 2,760 Department of Labor: Unemployment Trust Fund 3,454 Other -1,360 Department of State 2,184 Department of Transportation: Highway Trust Fund 3,727 Other 3,918			13,372	41,62
Trust Fund 40,022 Other 36,506 Administration for Children and Families 6,072 Other -34,051 Department of Homeland Security 6,339 Department of Housing and Urban Development 4,689 Department of the Interior 1,275 Department of Justice 2,760 Department of Labor: Unemployment Trust Fund 3,454 Other -1,360 Department of State 2,184 Department of Transportation: Highway Trust Fund 3,727 Other 3,918		25	25,276	38,63
Other 36,506 Administration for Children and Families 6,072 Other -34,051 Department of Homeland Security 6,339 Department of Housing and Urban Development 4,689 Department of the Interior 1,275 Department of Justice 2,760 Department of Labor: Unemployment Trust Fund 3,454 Other -1,360 Department of State 2,184 Department of Transportation: Highway Trust Fund 3,727 Other 3,918			10.000	60.70
Administration for Children and Families 6,072 Other -34,051 Department of Homeland Security 6,339 Department of Housing and Urban Development 4,689 Department of the Interior 1,275 Department of Justice 2,760 Department of Labor: Unemployment Trust Fund 3,454 Other -1,360 Department of State 2,184 Department of Transportation: Highway Trust Fund 3,727 Other 3,918			10,022	68,70
Other -34,051 Department of Homeland Security 6,339 Department of Housing and Urban Development 4,689 Department of the Interior 1,275 Department of Justice 2,760 Department of Labor: Unemployment Trust Fund 3,454 Other -1,360 Department of State 2,184 Department of Transportation: Highway Trust Fund 3,727 Other 3,918			6,506 6,072	42,74 5,04
Department of Homeland Security 6,339 Department of Housing and Urban Development 4,689 Department of the Interior 1,275 Department of Justice 2,760 Department of Labor: Unemployment Trust Fund 3,454 Other -1,360 Department of State 2,184 Department of Transportation: Highway Trust Fund 3,727 Other 3,918			84,051	-41,86
Department of Housing and Urban Development 4,689 Department of the Interior 1,275 Department of Justice 2,760 Department of Labor: Unemployment Trust Fund 3,454 Other -1,360 Department of State 2,184 Department of Transportation: Highway Trust Fund 3,727 Other 3,918			6,339	13,07
Department of the Interior 1,275 Department of Justice 2,760 Department of Labor:			4,689	3,87
Department of Justice 2,760 Department of Labor:			1,275	1,20
Department of Labor: Unemployment Trust Fund 3,454 Other -1,360 Department of State 2,184 Department of Transportation: Highway Trust Fund 3,727 Other 3,918			2,760	2,59
Unemployment Trust Fund 3,454 Other -1,360 Department of State 2,184 Department of Transportation: -1,360 Highway Trust Fund 3,727 Other 3,918			,	.,
Other -1,360 Department of State 2,184 Department of Transportation: Highway Trust Fund 3,727 Other 3,918			3,454	23,68
Department of State 2,184 Department of Transportation: Highway Trust Fund 3,727 Other 3,918			-1,360	-83
Department of Transportation: Highway Trust Fund 3,727 Other 3,918			2,184	3,49
Highway Trust Fund 3,727 Other 3,918				
·		:	3,727	4,13
		:	3,918	3,80
Department of the Treasury:				
Interest on Treasury Debt Securities (Gross) 18,939		18	8,939	20,07

Table 7. Receipts and Outlays of the U.S. Government by Month, Fiscal Year 2022 - Continued

Classification	Oct.	Nov.	Dec.	Jan.	Feb.	March	April	Мау	June	July	Aug.	Sept.	Fiscal Year to Date	Com- parable Period Prior F.Y.
Outlays: - Continued			-			-		-	•		-	-		
Other	34,430												34,430	16,21
Department of Veterans Affairs:														
Compensation and Pensions	9,836												9,836	17,83
National Service Life	38												38	4:
Other	12,059												12,059	12,05
Corps of Engineers	649												649	84
Other Defense Civil Programs	6,895												6,895	11,66
Environmental Protection Agency	786												786	81:
Executive Office of the President	48												48	4
General Services Administration	-67												-67	5
International Assistance Programs:														
International Security Assistance	1,452												1,452	31:
Multilateral Assistance	7												7	2
Agency for International Development	563												563	47
Other	66												66	22
National Aeronautics and Space Administration	1,765												1,765	1,99
National Science Foundation	644												644	60
Office of Personnel Management	9,365												9,365	8,88
Small Business Administration	2,333												2,333	2,47
Social Security Administration:														
Federal Old-Age and Survivors Insurance Trust Fund (Off-Budget)	84,450												84,450	80,82
Federal Disability Insurance Trust Fund														
(Off-Budget)	11,871												11,871	
Other	4,734												4,734	
Deposit Insurance Fund	309												309	
FSLIC Resolution Fund	(**)												(**)	(**
Postal Service:														
Off-Budget:														
Public Enterprise Funds	1,926												1,926	
Other	47												47	
Tennessee Valley Authority	396												396	
Other	3,659												3,659	3,09
Undistributed Offsetting Receipts:	07.470													
Employer Share, Employee Retirement	-27,176												-27,176	
Interest Received by Trust Funds	9,958												9,958	11,16
Rents and Royalties on the Outer Continental	07												07	. 4
Shelf Lands	-67												-67	-4
Totals This Year:														
Total Outlays	448,983												448,983	
(On-Budget)	365,312												365,312	
(Off-Budget)	83,671												83,671	
Total-Surplus (+) or Deficit (-)	-165,055												-165,055	
(On-Budget)	-152,677												-152,677	
· · · · · · · · · · · · · · · · · · ·														
(Off-Budget)	-12,379												-12,379	
Total Borrowing from the Public	356,602												356,602	78,61
Total-Outlays Prior Year	521,768													521,76
(On-Budget)	439,355													439,35
(Off-Budget)	82,413													00.44
, ,														
Total-Surplus (+) or Deficit (-) Prior Year	-284,071													
(On-Budget)	-271,120													-271,12
(Off-Budget)	-12,950													-12,95

... No Transactions

(**) Less than absolute value of \$500,000

Table 8. Trust Fund Impact on Budget Results and Investment Holdings as of October 31, 2021 [\$ millions]

Classification		This Month		Fis	cal Year to D	ate		s Held as Inversel \	
- Classification			_		2	_	Beginn	ning of	Close of
	Receipts	Outlays	Excess	Receipts	Outlays	Excess	This Year	This Month	This Month
Trust Receipts, Outlays, and Investments Held:									
Airport and Airway	340	2,239	-1,899	340	2,239	-1,899	15,902	15,902	12,878
Black Lung Disability	8	16	-8	8	16	-8			
Federal Disability Insurance	11,000	11,871	-871	11,000	11,871	-871	98,032	98,032	97,231
Federal Employees Life and Health		-193	193		-193	193	78,130	78,130	78,348
Federal Employees Retirement	4,696	8,034	-3,338	4,696	8,034	-3,338	947,816	947,816	933,196
Federal Hospital Insurance	25,840	25,416	425	25,840	25,416	425			
Federal Old-Age and Survivors Insurance	74,916	84,450	-9,534	74,916	84,450	-9,534	2,755,785	2,755,785	2,746,390
Federal Supplementary Medical Insurance	43,791	40,022	3,768	43,791	40,022	3,768	170,677	170,677	171,181
Hazardous Substance Superfund	226	139	88	226	139	88	5,048	5,048	5,163
Highways	902	4,265	-3,362	902	4,265	-3,362	12,043	12,043	14,076
Military Advances	2,003	1,998	5	2,003	1,998	5			
Military Retirement	115,773	5,284	110,489	115,773	5,284	110,489	1,032,000	1,032,000	1,142,500
Railroad Retirement	50	1,113	-1,062	50	1,113	-1,062	2,590	2,590	2,493
Unemployment	3,194	3,465	-272	3,194	3,465	-272	53,135	53,135	52,264
Veterans Life Insurance	2	52	-51	2	52	-51	2,541	2,541	2,500
All Other Trust	15	-133	148	15	-133	148	181,749	181,749	181,984
Total Trust Fund Receipts and Outlays and Investments		·	·			·			
Held from Table 6-D	282,756	188,038	94,718	282,756	188,038	94,718	5,355,448	5,355,448	5,440,204
Less: Interfund Transactions	181,464	181,464		181,464	181,464				
Trust Fund Receipts and Outlays on the Basis of									
Tables 4 & 5	101,292	6,575	94,718	101,292	6,575	94,718			
Total Federal Fund Receipts and Outlays	182,635	442,408	-259,773	182,635	442,408	-259,773			
Less: Interfund Transactions	(**)	(**)		(**)	(**)				
Federal Fund Receipts and Outlays on the Basis of									
Table 4 & 5	182,635	442,408	-259,773	182,635	442,408	-259,773			
Net Budget Receipts & Outlays	283,927	448,983	-165,055	283,927	448,983	-165,055			

Note: Interfund receipts and outlays are transactions between Federal funds and trust funds such as Federal payments and contributions, and interest and profits on investments in Federal securities. They have no net effect on overall budget receipts and outlays since the receipt side of such transactions is offset

against budget outlays. In this table, Interfund receipts are shown as an adjustment to arrive at total receipts and outlays of trust funds respectively.

^{...} No Transactions

^(**) Less than absolute value of \$500,000

Table 9. Summary of Receipts by Source, and Outlays by Function of the U.S. Government, October 2021 and Other Periods
[\$ millions]

	[\$ millions]		
Classification	This Month	Fiscal Year to Date	Comparable Period Prior Fiscal Year
Receipts			
Individual Income Taxes	143,908	143,908	108,748
Corporation Income Taxes	15,707	15,707	9,152
Social Insurance and Retirement Receipts:			
Employment and General Retirement	96,588	96,588	93,455
Unemployment Insurance	2,433	2,433	1,891
Other Retirement	571	571	522
Excise Taxes	5,586	5,586	4,747
Estate and Gift Taxes	2,458	2,458	2,149
Customs Duties	7,770	7,770	6,156
Miscellaneous Receipts	8,908	8,908	10,878
Total	283,927	283,927	237,697
Net Outlays			
National Defense	68,722	68,722	79,686
International Affairs	4,256	4,256	4,590
General Science, Space, and Technology	3,001	3,001	3,283
Energy	1,073	1,073	435
Natural Resources and Environment	3,537	3,537	4,167
Agriculture	7,240	7,240	18,827
Commerce and Housing Credit	3,544	3,544	6,062
Transportation	9,514	9,514	9,858
Community and Regional Development	5,866	5,866	10,400
Education, Training, Employment, and Social Services	17,683	17,683	10,625
Health	69,601	69,601	63,082
Medicare	53,914	53,914	96,270
Income Security	70,179	70,179	72,744
Social Security	96,320	96,320	92,946
Veterans Benefits and Services	22,012	22,012	29,914
Administration of Justice	5,308	5,308	5,380
General Government	4,539	4,539	7,160
Net Interest	29,916	29,916	32,439
Undistributed Offsetting Receipts	-27,243	-27,243	-26,101
Total	448,983	448,983	521,768

Explanatory Notes

1. Flow of Data into Monthly Treasury Statement

The Monthly Treasury Statement (MTS) is assembled from data in the central accounting system. The major sources of data include monthly accounting reports by Federal entities and disbursing officers, and daily reports from the Federal Reserve banks. These reports detail accounting transactions affecting receipts and outlays of the Federal Government and off-budget Federal entities, and their related effect on the assets and liabilities of the U.S. Government. Information is presented in the MTS on a modified cash basis.

2. Notes on Receipts

Receipts included in the report are classified into the following major categories: (1) budget receipts and (2) offsetting collections (also called applicable receipts). Budget receipts are collections from the public that result from the exercise of the Government's sovereign or governmental powers, excluding receipts offset against outlays. These collections, also called governmental receipts, consist mainly of tax receipts (including social insurance taxes), receipts from court fines, certain licenses, and deposits of earnings by the Federal Reserve System. Refunds of receipts are treated as deductions from gross receipts.

Offsetting collections are from other Government accounts or the public that are of a business-type or market-oriented nature. They are classified into two major categories: (1) offsetting collections credited to appropriations or fund accounts, and (2) offsetting receipts (i.e., amounts deposited in receipt accounts). Collections credited to appropriation or fund accounts normally can be used without appropriation action by Congress. These occur in two instances: (1) when authorized by law, amounts collected for materials or services are treated as reimbursements to appropriations and (2) in the three types of revolving funds (public enterprise, intra governmental, and trust); collections are netted against spending, and outlays are reported as the net amount.

Offsetting receipts in receipt accounts cannot be used without being appropriated. They are subdivided into two categories: (1) proprietary receipts - these collections are from the public and they are offset against outlays by agency and by function, and (2) intra governmental funds - these are payments into receipt accounts from Governmental appropriation or fund accounts. The transactions may be intrabudgetary when the payment and receipt both occur within the budget or from receipts from off-budget Federal entities in those cases where payment is made by a Federal entity whose budget authority and outlays are excluded from the budget totals.

Intrabudgetary transactions are subdivided into three categories: (1) interfund transactions, where the payments are from one fund group (either Federal funds or trust funds) to a receipt account in the other fund group; (2) Federal intrafund transactions, where the payments and receipts both occur within the Federal fund group; and (3) trust intrafund transactions, where the payments and receipts both occur within the trust fund group.

Offsetting receipts are generally deducted from budget authority and outlays by function, by subfunction, or by agency. There are four types of receipts, however, that are deducted from budget totals as undistributed offsetting receipts. They are: (1) agencies' payments (including payments by off-budget Federal entities) as employers into employees retirement funds, (2) interest received by trust funds, (3) rents and royalties on the Outer Continental Shelf lands, and (4) other interest (i.e., interest collected on Outer Continental Shelf money in deposit funds when such money is transferred into the budget).

3. Notes on Outlays

Outlays are generally accounted for on the basis of checks issued, electronic funds transferred, or cash payments made. Certain outlays do not require issuance of cash or checks. An example is charges made against appropriations for that part of employees' salaries withheld for taxes or savings bond allotments - these are counted as payments to the employee and credits for whatever purpose the money was withheld. Outlays are stated net of offsetting collections (including receipts of revolving and management funds) and of refunds. Interest on the public debt (public issues) is recognized on the accrual basis. Federal credit programs subject to the Federal Credit Reform Act of 1990 use the cash

basis of accounting and are divided into two components. The portion of the credit activities that involve a cost to the Government (mainly subsidies) is included within the budget program accounts. The remaining portion of the credit activities are in non-budget financing accounts. Outlays of off-budget Federal entities are excluded by law from budget totals. However, they are shown separately and combined with the on-budget outlays to display total Federal outlays.

4. Processing

The data on payments and collections are reported by account symbol into the central accounting system. In turn, the data are extracted from this system for use in the preparation of the MTS.

There are two major checks which are conducted to assure consistency of the data reported:

- 1. Verification of payment data. The monthly payment activity reported by Federal entities on the Statements of Transactions is compared to the payment activity of Federal entities as reported by disbursing officers.
- 2. Verification of collection data. Reported collections appearing on Statements of Transactions are compared to deposits as reported by Federal Reserve Banks.

5. Other Sources of Information About Federal Government Financial Activities

- A Glossary of Terms Used in the Federal Budget Process, 2005 (Available from the U.S. Government Accountability Office, at calling 202-512-6000. This glossary provides a basic reference document of standardized definitions of terms used by the Federal Government in the budget making process).
- Daily Treasury Statement (Available on the internet at http://www.fms.treas.gov/dts/). The Daily Treasury Statement is published each working day of the Federal Government and provides data on the cash and debt operations of the Treasury.
- Monthly Statement of the Public Debt of the United States (Available
 on the internet at http://www.treasurydirect.gov/govt/reports/pd/
 mspd/mspd.htm). This publication provides detailed information
 concerning the public debt.
- Treasury Bulletin (Available from GPO, Washington, D.C. 20401 on a subscription or single copy and on the internet at https://fiscal.treasury.gov/reports-statements/treasury-bulletin/).
 Quarterly, contains a mix of narrative, tables, and charts on Treasury issues, Federal financial operations, international statistics, and special reports.
- Budget of the United States Government, Fiscal Year 20_ (Available from GPO, Washington, D.C. 20401 on a subscription basis only and on the internet at http://www.access.gpo.gov/usbudget). This publication is a single volume which provides budget information and contains:
 - Appendix, The Budget of the United States Government, FY
 - The United States Budget in Brief, FY 20___
 - Analytical Perspectives
 - Historical Tables
- Combined Statement of Receipts, Outlays, and Balances of the United States Government (Available from Bureau of the Fiscal Service, U.S. Department of Treasury, Washington, D.C. 20227 and on the internet at http://www.fiscal.treasury.gov/fsreports/ rpt/combStmt/combStmt_home.htm). This report includes budgetary results at the summary level and presents individual receipt and appropriation accounts at the detail level.

Scheduled Release

The release date for the November 2021 Statement will be 2:00 p.m. EST December 10, 2021.

Internet service subscribers can access the current issue of the Monthly Treasury Statement through the Bureau of the Fiscal Service's website:

 $http://www.fiscal.treasury.gov/fsreports/rpt/mthTreasStmt/mthTreasStmt_home.htm$