Monthly Treasury Statement



of Receipts and Outlays of the United States Government

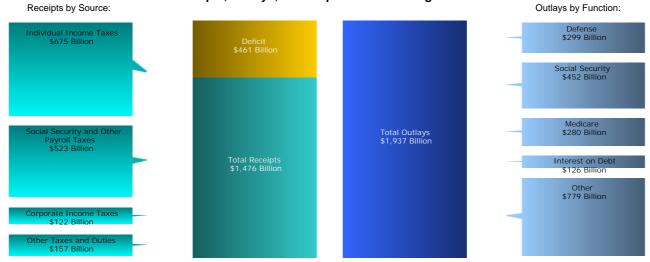
For Fiscal Year 2016 Through March 31, 2016, and Other Periods

Highlight

The detailed line items in this month's publication have been aligned to the FY 2017 Budget, released by the Office of Management and Budget on February 9, 2016.

Receipts, Outlays, and Surplus/Deficit for March 2016 Receipts by Source: Outlays by Function: Defense \$54 Billion Social Security and Other Payroll Taxes \$95 Billion Total Receipts \$33 Billion Other Taxes and Duttes \$23 Billion

Cumulative Receipts, Outlays, and Surplus/Deficit through Fiscal Year 2016



Compiled and Published by

Department of the Treasury

Bureau of the Fiscal Service

| | Con | tents | |
|--|--------|--|---------|
| Summary | Page 2 | Receipts/Outlays by Month | Page 31 |
| Receipts | Page 6 | Federal Trust Funds/Securities | Page 33 |
| Outlays | Page 7 | Receipts by Source/Outlays by Function | Page 34 |
| Receipts Page 6 Federal Trust Funds/Securities | | Page 35 | |

Introduction

The Monthly Treasury Statement of Receipts and Outlays of the United States Government (MTS) is prepared by the Bureau of the Fiscal Service, Department of the Treasury and, after approval by the Fiscal Assistant Secretary of the Treasury, is normally released on the 8th workday of the month following the reporting month. The publication is based on data provided by Federal entities, disbursing officers, and Federal Reserve banks.

AUDIENCE

The *MTS* is published to meet the needs of those responsible for or interested in the cash position of the Treasury, those who are responsible or interested in the Government's budget results; and individuals and businesses whose operations depend upon or are related to the Government's financial operations.

DISCLOSURE STATEMENT

This statement summarizes the financial activities of the Federal Government and off-budget Federal entities conducted in accordance with the Budget of the U.S. Government, i.e., receipts and outlays of funds, the surplus or deficit, and the means of financing the deficit or disposing of the surplus. Information is presented on a modified cash basis; receipts are accounted for on the basis of collections; refunds of receipts are treated as deductions from gross receipts; revolving and

management fund receipts, reimbursements and refunds of monies previously expended are treated as deductions from gross outlays; and interest on the public debt (public issues) is recognized on the accrual basis. Major information sources include accounting data reported by Federal entities, disbursing officers, and Federal Reserve banks.

TRIAD OF PUBLICATIONS

The MTS is part of a triad of Treasury financial reports. The Daily Treasury Statement is published each working day of the Federal Government. It provides data on the cash and debt operations of the Treasury based upon reporting of the Treasury account balances by Federal Reserve banks. The MTS is a report of Government receipts and outlays, based on agency reporting. The Combined Statement of Receipts, Outlays, and Balances of the United States Government is the official publication of the detailed receipts and outlays of the Government. It is published annually in accordance with legislative mandates given to the Secretary of the Treasury.

DATA SOURCES AND INFORMATION

The Explanatory Notes section of this publication provides information concerning the flow of data into the *MTS* and sources of information relevant to the *MTS*.

Table 1. Summary of Receipts, Outlays, and the Deficit/Surplus of the U.S. Government, Fiscal Years 2015 and 2016, by Month

| | [\$ millions] | · | |
|--------------|---------------|-----------|---------------------|
| Period | Receipts | Outlays | Deficit/Surplus (-) |
| FY 2015 | | | |
| October | 212,719 | 334,432 | 121,713 |
| November | 191,436 | 248,254 | 56,818 |
| December | 335,327 | 333,463 | -1,864 |
| January | 306,742 | 324,289 | 17,546 |
| February | 139,388 | 331,738 | 192,350 |
| March | 234,187 | 287,105 | 52,918 |
| April | 471,801 | 315,092 | -156,709 |
| May | 212,386 | 296,454 | 84,068 |
| June | 342,933 | 292,447 | -50,487 |
| July | 225,493 | 374,680 | 149,187 |
| August | 210,837 | 275,248 | 64,412 |
| September | 365,450 | ¹274,579 | -90,872 |
| Year-to-Date | 3,248,701 | 3,687,780 | 439,079 |
| FY 2016 | | | |
| October | 211,046 | 347,604 | 136,558 |
| November | 204,968 | 269,520 | 64,552 |
| December | 349,631 | 364,075 | 14,444 |
| January | 313,579 | 258,416 | -55,163 |
| February | 169,147 | ²361,757 | 192,610 |
| March | 227,848 | 335,891 | 108,043 |
| Year-to-Date | 1,476,218 | 1,937,262 | 461,044 |

¹ Outlays were increased by \$1 million due to additional reporting by the Agency for International Development.

Department of the Treasury.

Note: Details may not add to totals due to rounding.

² Outlays were decreased by \$4 million due to additional reporting by the

Table 2. Summary of Budget and Off-Budget Results and Financing of the U.S. Government, March 2016 and Other Periods

[\$ millions]

| Classification | This Month | Current Fiscal Year to Date | Budget Estimates Full Fiscal Year ¹ | Comparable Prior Period Year to Date (2015) | Budget Estimates Next Fiscal Year (2017) 1 |
|---|---------------|-----------------------------------|--|--|---|
| Total On-Budget and Off-Budget Results: | | | | | |
| Total Receipts | 227,848 | 1,476,218 | 3,335,502 | 1,419,800 | 3,643,742 |
| On-Budget Receipts | 154,634 | 1,093,523 | 2,537,845 | 1,047,920 | 2,816,874 |
| Off-Budget Receipts | 73,213 | 382,695 | 797,657 | 371,880 | 826,868 |
| Total Outlays | 335,891 | 1,937,262 | 3,951,307 | 1,859,280 | 4,147,224 |
| On-Budget Outlays | 262,546 | 1,552,774 | 3,161,649 | 1,493,816 | 3,318,636 |
| Off-Budget Outlays | 73,345 | 384,488 | 789,658 | 365,465 | 828,588 |
| Total Surplus (+) or Deficit (-) | -108,043 | -461,044 | -615,805 | -439,480 | -503,482 |
| On-Budget Surplus (+) or Deficit (-) | -107,912 | -459,250 | -623,804 | -445,896 | -501,762 |
| Off-Budget Surplus (+) or Deficit (-) | -131 | -1,793 | +7,999 | +6,415 | -1,720 |
| Total On-Budget and Off-Budget Financing | 108,043 | 461,044 | 615,805 | 439,480 | 503,482 |
| Means of Financing: | | | | | |
| Borrowing from the Public | 138,698 | 803,209 | 1,012,046 | 307,271 | 634,458 |
| Reduction of Operating Cash, Increase (-) | -41,476 | -115,119 | -76,284 | 58,218 | |
| By Other Means | 10,820 | -227,047 | -319,957 | 73,992 | -130,976 |

¹ These estimates are based on the FY 2017 Budget, released by the Office of Management and Budget on February 09, 2016.

Note: Details may not add to totals due to rounding.

... No Transactions

Figure 1. Monthly Receipts, Outlays, and Budget Deficit/Surplus of the U.S. Government, Fiscal Years 2015 and 2016 [\$ billions]

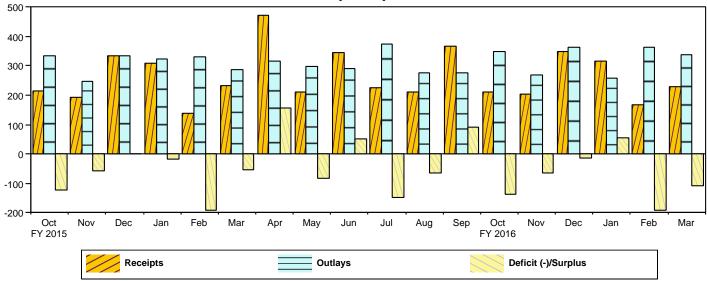


Figure 2. Monthly Receipts, Outlays, and Budget Deficit/Surplus of the U.S. Government, Cumulative, Fiscal Years 2015 and 2016 [\$ billions]

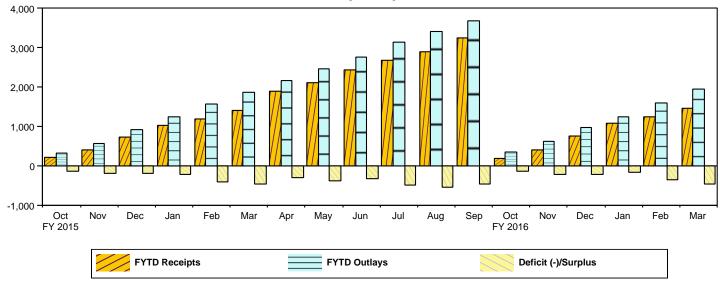


Figure 3. Monthly Receipts of the U.S. Government, by Source, Fiscal Years 2015 and 2016 [\$ billions]

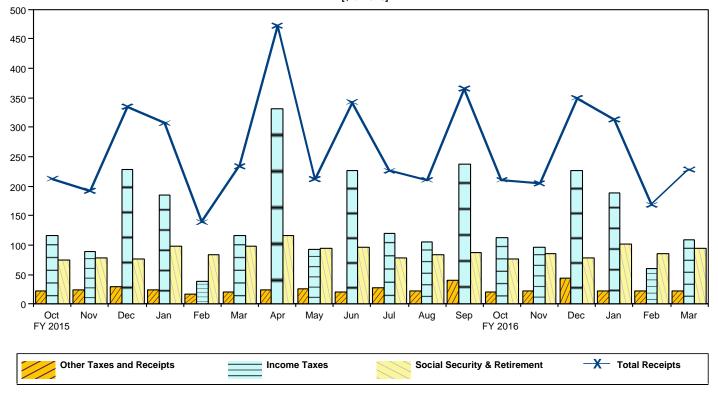


Figure 4. Monthly Outlays of the U.S. Government, by Function, Fiscal Years 2015 and 2016 [\$ billions]

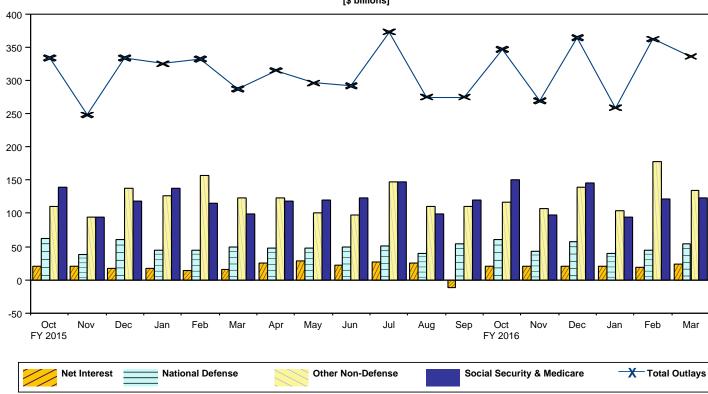


Table 3. Summary of Receipts and Outlays of the U.S. Government, March 2016 and Other Periods [\$ millions] Budget Current Comparable This **Estimates** Classification Month **Full Fiscal** to Date Year to Date Year 1 **Budget Receipts** Individual Income Taxes 77,144 674,668 641,434 1,627,834 Corporation Income Taxes 33,271 121,907 132,114 292,561 Social Insurance and Retirement Receipts: Employment and General Retirement (Off-Budget) 73,213 382,695 371,880 797,657 Employment and General Retirement (On-Budget) 20,724 121,987 118,007 249,449 Unemployment Insurance 467 16,280 16.975 49,874 Other Retirement 333 1,938 1,804 3,816 Excise Taxes 6,600 39,252 39,412 96,821 Estate and Gift Taxes 1,601 10,224 8,911 21,094 **Customs Duties** 2,873 17,416 17,674 36,721 Miscellaneous Receipts 11,622 89,596 71,847 159,675 Total Receipts 227,848 1,476,218 1,419,800 3,335,502 2,537,845 (On-Budget) 154,634 1,093,523 1,047,920 371,880 797,657 (Off-Budget) 73,213 382,695 **Budget Outlays** Legislative Branch 344 2,193 2,189 4,728 Judicial Branch 644 3,534 7,729 3,713 Department of Agriculture 10.916 80.703 79.335 153.773 Department of Commerce 4,409 695 4,511 10,527 Department of Defense--Military Programs 51,039 284,199 284,652 576,328 5,640 79,098 Department of Education 37,356 35,459 Department of Energy 2,485 12,325 12,382 27,416 Department of Health and Human Services 96,298 530,202 502,283 ,110,428 Department of Homeland Security 3,545 22,071 21,973 51,769 Department of Housing and Urban Development 3.578 20.238 18.287 28,691 Department of the Interior 1,364 5,814 5,902 14,022 Department of Justice 2,630 13,825 12,604 39,115 Department of Labor 5.047 19.653 22,289 43.546 Department of State 1,427 11,785 12,727 30,911 Department of Transportation 6,101 34,605 33,444 77,832 Department of the Treasury: Interest on Treasury Debt Securities (Gross) 25.135 189.090 160.736 447.293 15,699 ²97,241 85,218 93,083 Department of Veterans Affairs 14,228 83,154 78,505 177,612 2,988 6,705 Corps of Engineers 611 3.339 Other Defense Civil Programs 5,283 32,593 36,089 63,679 **Environmental Protection Agency** 626 4,587 3,277 8,340 Executive Office of the President 33 196 400 195 -404 -467 -719 General Services Administration 113 International Assistance Programs 3,551 11,303 15,331 16,042 National Aeronautics and Space Administration 1,478 9,300 9,101 19,153 National Science Foundation 552 3,187 2,971 6,895 Office of Personnel Management 7,758 45,492 45,685 93,883 Small Business Administration -1,303 -946 -1,208 -378 80,412 480,490 464,552 991,558 Social Security Administration Independent Agencies -3,035 9,979 9,633 22,624 Surface Transportation Board 13 Allowances 1,875 Undistributed Offsetting Receipts: Interest -824 -64,860 -56,134 -151,495 Other -6,185-49,336 49,010 -101,156 Total Outlays 335.891 1,937,262 1,859,280 3,951,307 262.546 1.552.774 1,493,816 3,161,649 (On-Budget)

(Off-Budget)

(On-Budget)

(Off-Budget)

Surplus (+) or Deficit (-)

of February 2016.

73,345

-108,043

-107,912

-131

Note: Details may not add to totals due to rounding.

384.488

-461,044

-459,250

-1,793

365.465

-439,480

-445,896

+6,415

789,658

-615,805

-623,804

+7,999

¹ These estimates are based on the FY 2017 Budget, released by the Office of Management and Budget on February 09, 2016.

² Outlays were decreased by \$4 million due to additional reporting for the month

^{...} No Transactions

Table 4. Receipts of the U.S. Government, March 2016 and Other Periods

[\$ millions]

| | | [\$ millio | nsj | _ | | | | | |
|--|----------------------|---------------------|----------------------|-------------------|---------------------|-----------|-------------------|---------------------|-----------|
| A. 157 | <u> </u> | This Month | | Current | Fiscal Year | to Date | Prior F | iscal Year to | Date |
| Classification | Gross Receipts | Refunds (Deduct) | Receipts | Gross Receipts | Refunds (Deduct) | Receipts | Gross Receipts | Refunds (Deduct) | Receipts |
| Individual Income Taxes | | | | | | | | | |
| Withheld | ¹124,470 |) | | 674,393 | | | 648,781 | | |
| Presidential Election Campaign Fund | 6 | | | 13 | | | 13 | | |
| Other | ¹15,615 | <u> </u> | | 154,348 | | | 139,509 | | |
| Total Individual Income Taxes | 140,092 | 62,948 | 77,144 | 828,753 | 154,085 | 674,668 | 788,303 | 146,869 | 641,434 |
| Corporation Income Taxes | 38,892 | 5,622 | 33,271 | 150,163 | 28,256 | 121,907 | 163,668 | 31,554 | 132,114 |
| Social Insurance and Retirement Receipts: | : | | | | <u> </u> | | : | <u> </u> | |
| Employment and General Retirement: | | | | | | | | | |
| Federal Old-Age and Survivors Insurance Trust Fund: | | | | | | | | | |
| Federal Insurance Contributions Act Taxes | ¹54,164 | | 54,164 | 311,103 | | 311,103 | | | 305,558 |
| Self-Employment Contributions Act Taxes | ¹673 | | 673 | | | 8,539 | 8,864 | | 8,864 |
| Adjustments Attributable to Prior Years | 14,662 | | 4,662 | | | -808 | 3,477 | | 3,477 |
| Total Federal Old-Age and Survivors Insurance Trust Fund | 59,499 | | 59,499 | 318,834 | | 318,834 | 317,899 | | 317,899 |
| Federal Disability Insurance Trust Fund: | | | | | | | | | |
| Federal Insurance Contributions Act Taxes | ¹12,799 | | 12,799 | 62,538 | | 62,538 | 51,887 | | 51,887 |
| Self-Employment Contributions Act Taxes | ¹124 | | 124 | 1,462 | | 1,462 | 1,506 | | 1,506 |
| Adjustments Attributable to Prior Years | 1792 | | 792 | | | -139 | 588 | | 588 |
| Total Federal Disability Insurance Trust Fund | 13,715 | | 13,715 | 63,861 | | 63,861 | 53,981 | | 53,981 |
| Federal Hospital Insurance Trust Fund: | | | | | | | | | |
| Federal Insurance Contributions Act Taxes | ¹18,215 | | 18,215 | 115,550 | | 115,550 | 109,724 | | 109,724 |
| Self-Employment Contributions Act Taxes | ¹ 447 | | 447 | 3,955 | | 3,955 | 4,155 | | 4,155 |
| Adjustments Attributable to Prior Years | ¹1,535 | | 1,535 | -519 | | -519 | 874 | | 874 |
| Total Federal Hospital Insurance Trust Fund | 20,197 | | 20,197 | 118,986 | | 118,986 | 114,753 | | 114,753 |
| Railroad Retirement: | | | | | | | | | |
| Rail Pension and Supplemental Annuity | 305 | (**) | 305 | 1,532 | (**) | 1,532 | 1,639 | (**) | 1,639 |
| Social Security Equivalent Account | 222 | (**) | 222 | 1,469 | (**) | 1,469 | 1,615 | (**) | 1,615 |
| Total Employment and General Retirement | 93,938 | (**) | 93,938 | 504,682 | (**) | 504,682 | 489,888 | 1 | 489,887 |
| Unemployment Insurance: | | | | | | | | | |
| Deposits by States | 425 | | 425 | 12,164 | | 12,164 | 12,213 | | 12,213 |
| Federal Unemployment Taxes | 81 | 39 | 42 | 4,112 | 53 | 4,059 | 4,787 | 42 | 4,745 |
| Railroad Unemployment Taxes | (**) | | (**) | 56 | | 56 | 17 | | 17 |
| Total Unemployment Insurance | 506 | 39 | 467 | 16,333 | 53 | 16,280 | 17,017 | 42 | 16,975 |
| Other Retirement: | | | | | : | | | · | |
| Federal Employees' RetirementEmployee Share | 331 | | 331 | 1,927 | | 1,927 | 1,792 | | 1,792 |
| Non-Federal Employees Retirement | 2 | | 2 | 11 | | 11 | 12 | | 12 |
| Total Other Retirement | 333 | | 333 | 1,938 | | 1,938 | 1,804 | | 1,804 |
| Total Social Insurance and Retirement Receipts | 94,777 | 39 | 94,738 | 522,953 | 53 | 522,899 | 508,709 | 43 | 508,666 |
| Excise Taxes: | | | | | | | • | | |
| Miscellaneous Excise Taxes | 2,326 | 199 | 2,128 | 15,308 | 1,438 | 13,870 | 15,646 | 896 | 14,750 |
| Airport and Airway Trust Fund | 1,177 | | 1,177 | 6,377 | , | | | | 6,280 |
| Highway Trust Fund | 3,249 | | 3,249 | | | 18,760 | | | 18,119 |
| Black Lung Disability Trust Fund | 46 | | 46 | | | 253 | | | 264 |
| Total Excise Taxes | 6,798 | 199 | 6,600 | 40,697 | | 39,252 | 40,318 | 905 | 39,412 |
| Estate and Gift Taxes | 1,674 | 73 | 1,601 | 10,721 | 498 | 10,224 | 9,327 | 417 | 8,911 |
| Customs Duties | 3,015 | | • | | | 17,674 | | | 17,416 |
| Miscellaneous Receipts: | 5,515 | 1-72- | 2,070 | 10,010 | | .,,,,,, | .0,2-10 | | ,-10 |
| Deposit of Earnings, Federal Reserve System | 9,557 | | 9,557 | 67,700 | | 67,700 | 43,459 | | 43,459 |
| Universal Service Fund | 9,55 <i>1</i> 871 | | 9,55 <i>1</i> 871 | 4,917 | | 4,917 | | | 43,459 |
| All Other | 1,196 | | | | | | 23,692 | | 23,685 |
| Total Miscellaneous Receipts | 11,625 | | | | | | | | 71,847 |
| Total Receipts | 296,873 | | | | | 1,476,218 | | | |
| | | · | 227,848 | | | | | | 1,419,800 |
| Total On-Budget | 223,660 | | 154,634 | | | 1,093,523 | | | 1,047,920 |
| Total Off-Budget | 73,213 | | 73,213 | 382,695 | | 382,695 | 371,880 | | 371,880 |

¹ In accordance with the Social Security Act as amended: Individual Income Taxes, Withheld have been decreased and Federal Insurance Contribution Act Taxes increased by \$4,798 million to correct estimates for the quarter ended December 2014. Individual Income Taxes, Other have been decreased and Self-Employment Contribution Act Taxes increased by \$2,191 million to correct estimates for

calendar year 2013 and prior.

Note: Details may not add to totals due to rounding.

^{...} No Transactions

^(**) Less than absolute value of \$500,000

| | | [\$ millio | ns] | | | | | | |
|--|------------------|------------------------|--------------|------------------|------------------------|----------------|------------------|------------------------|-----------------|
| Olitttt | | This Month | | | Fiscal Year | to Date | | iscal Year to | Date |
| Classification | Gross Outlays | Applicable Receipts | Outlays | Gross Outlays | Applicable Receipts | Outlays | Gross Outlays | Applicable Receipts | Outlays |
| Legislative Branch: | | | | | | | | | |
| Senate | 70 | ٠, | 70 | 442 | | 440 | 425 | | 424 |
| House of Representatives | 105 | . , | 105 | 657 | | 656 | 641 | 1 | 640 |
| Joint Items | 1 | | 1 | 9 | | 9 | 8 | | 47. |
| Capitol Police | 29 | | 29 4 | 174 23 | | 174 23 | 171 23 | | 17 ² |
| Congressional Budget Office Architect of the Capitol | 49 | | 48 | 277 | | 276 | 25 267 | 2 | 265 |
| Library of Congress | 42 | | 41 | 291 | 5 | 286 | 296 | | 29 |
| Government Printing Office | -4 | | | 31 | | 31 | 77 | | 77 |
| Government Accountability Office | 43 | 3 | 43 | 262 | | 262 | 255 | | 25 |
| United States Tax Court | 4 | 1 | 4 | 25 | | 25 | 26 | | 26 |
| Other Legislative Branch Agencies | 5 | | 5 | 25 | | 25 | 22 | | 22 |
| Proprietary Receipts from the Public | | | | | | -8 | | 7 | -7 |
| Intrabudgetary Transactions | (**) | | (**) | -6 | | -6 | -6 | | -(|
| Offsetting Governmental Receipts TotalLegislative Branch | 348 | | 344 | 2,209 | 17 | 2,193 | 2,204 | (**) 15 | 2,189 |
| - | | , , | 344 | 2,203 | - 17 | 2,193 | 2,204 | 13 | 2,103 |
| Judicial Branch: Supreme Court of the United States | 7 | 7 | 7 | 44 | | 44 | 41 | | 41 |
| Courts of Appeals, District Courts, and Other Judicial | | | | | ••••• | 44 | 41 | | 41 |
| Services | 617 | , | 617 | 3,974 | | 3,974 | 3,780 | | 3,780 |
| Other | 25 | | 25 | 312 | | 312 | 294 | | 294 |
| Proprietary Receipts from the Public | | . 3 | -3 | | 72 | -72 | | 74 | -74 |
| Intrabudgetary Transactions | 1 | | -1 | -545 | | -545 | -508 | | -508 |
| TotalJudicial Branch | 647 | 7 3 | 644 | 3,785 | 72 | 3,713 | 3,607 | 74 | 3,534 |
| Department of Agriculture: | | | | | | | | | |
| Agricultural Research Service | 98 | 3 | 98 | 562 | | 562 | 554 | | 554 |
| National Institute of Food and Agriculture: | 0.0 | ` | 00 | 0.44 | | 0.14 | 000 | | 000 |
| Research and Education Activities | 66 37 | | 66 37 | 341 197 | | 341 197 | 322 217 | | 322 217 |
| Extension Activities Other | 31 | | 9 | 48 | | 48 | 44 | | 44 |
| Animal and Plant Health Inspection Service | 133 | | 133 | 803 | | 803 | 562 | | 562 |
| Food Safety and Inspection Service | 93 | | 93 | 522 | | 522 | 506 | | 506 |
| Agricultural Marketing Service | 157 | | 157 | 737 | | 737 | 647 | | 647 |
| Risk Management Agency: | | | | | | | | | |
| Administrative and Operating Expenses | 6 | | 6 | 42 | | 42 | 35 | | 35 |
| Federal Crop Insurance Corporation Fund | 496 | 5 150 | 346 | 6,574 | 385 | 6,189 | 8,284 | 19 | 8,265 |
| Farm Service Agency: | | | | | | | | | |
| Salaries and Expenses | 67 | | 67 | 693 | | 693 | 670 | | 670 |
| USDA Supplemental Assistance | (** | | (**) | (**) | | (**) | (**) | | (**) |
| Agricultural Disaster Relief Fund Commodity Credit Corporation | (**) | | (**) -450 | (**) 13,717 | 2,091 | (**) 11,626 | 1 10,821 | 2,817 | 8,004 |
| Tobacco Trust Fund | 702 | | _ | | | 7 7 | | 2,017 | 41 |
| Agricultural Credit Insurance Fund | 75 | | | 101 | | 53 | 118 | | 56 |
| Other | 10 |) | 10 | 21 | | 21 | 43 | | 43 |
| TotalFarm Service Agency | 460 | 758 | -298 | 14,539 | 2,138 | 12,401 | 11,693 | 2,878 | 8,815 |
| Natural Resources Conservation Service: | | | | | | | | | |
| Conservation Operations | 58 | 3 | 58 | 359 | | 359 | 367 | | 367 |
| Farm Security and Rural Investment Programs | 174 | | | 1,798 | | 1,798 | 1,820 | | 1,820 |
| Other | 9 | | 040 | 74 | , , | 74 | 63 | | 63 |
| Rural Development | -216 | | -216 | -116 | | -116 | -119 | | -119 |
| Rural Housing Service: Rural Housing Insurance Fund | 264 | 1 65 | 200 | 472 | 288 | 183 | 466 | 268 | 198 |
| Rental Assistance Program | 101 | | 101 | 615 | | 615 | 592 | | 592 |
| Other | 12 | | 40 | 60 | | 60 | 64 | | 64 |
| Rural Utilities Service: | | | | | | | | | |
| Rural Electrification and Telecommunications Fund | 74 | -118 | 193 | 121 | 627 | -506 | 164 | 399 | -235 |
| Other | 50 | | | 294 | | 219 | 466 | | 392 |
| Foreign Agricultural Service | 136 | | 136 | 768 | | 768 | 657 | | 657 |
| Food and Nutrition Service: | | | | | | | | | |
| Supplemental Nutrition Assistance Program | 6,179 | | | 37,123 | | 37,123 | 38,274 | | 38,274 |
| Child Nutrition Programs | 2,227 | ······ | 2,227 | 12,370 | | 12,370 | 11,834 | | 11,834 |
| Special Supplemental Nutrition Program for Women, | 400 | 1 | 400 | 2.000 | | 2.000 | 2 400 | | 2.40 |
| Infants, and Children (WIC) Other | 499 | , | 499 39 | 2,988 214 | | 2,988 214 | 3,120 220 | | 3,120 220 |
| TotalFood and Nutrition Service | 8,943 | | 0.010 | 52,695 | | 52,695 | 53,448 | | 53,448 |
| Total1 OOG and Matritton Oct VICE | 0,943 | 3 | 0,943 | 52,095 | | 5∠,095 | 55,440 | | JJ,440 |

| | | This Month | | | Fiscal Year | to Date | Prior F | iscal Year to | o Date | | |
|--|------------------|------------------------|------------|------------------|------------------------|-----------|------------------|------------------------|---------|--|--|
| Classification | Gross Outlays | Applicable Receipts | Outlays | Gross Outlays | Applicable Receipts | Outlays | Gross Outlays | Applicable Receipts | Outlays | | |
| Department of Agriculture: - Continued | | | • | | • | • | | • | | | |
| Forest Service: | | | | | | | | | | | |
| National Forest System | 150 | | 150 | 778 | | 778 | 770 | | 77 | | |
| Capital Improvement and Maintenance | 32 | | 32 | 160 | | 160 | 169 | | 16 | | |
| Wildland Fire Management | 222 | | 222 | 1,395 | | 1,395 | 889 | | 88 | | |
| Forest Service Permanent Appropriations | 261 | | 261 | 313 | | 313 | 153 | | 15 | | |
| Other | 14 | | 14 | 350 | | 350 | 378 | | 37 | | |
| TotalForest Service | 680 | | 680 | 2,996 | | 2,996 | 2,359 | | 2,3 | | |
| Other | 28 | | 23 | 508 | 31 | 476 | 309 | 34 | 27 | | |
| Proprietary Receipts from the Public | | 67 | -67 | | 760 | -760 | | 556 | -58 | | |
| Intrabudgetary Transactions | -18 | | -18 | -2 | | -2 | 45 | | | | |
| TotalDepartment of Agriculture | 11,852 | 936 | 10,916 | 85,008 | 4,305 | 80,703 | 83,563 | 4,229 | 79,33 | | |
| Department of Commerce: | | | | | | | | | | | |
| Economic Development Administration | 25 | ` ' | 25 | 145 | (**) | 145 | 144 | 5 | 13 | | |
| Bureau of the Census | 63 | | 63 | 637 | | 637 | 573 | | 57 | | |
| International Trade Administration | 87 | | 87 | 253 | | 253 | 204 | | 20 | | |
| National Oceanic and Atmospheric Administration | 481 | | 476 | 2,789 | 38 | 2,751 | 2,771 | 43 | 2,72 | | |
| National Institute of Standards and Technology | 78 | | 78 14 | 488 | | 488 | 454 | | 45 | | |
| National Telecommunications and Information Administration Other | -14 -3 | ` ' | -14 -17 | 33 324 | (**) 97 | 33 227 | 115 256 | 75 | 11 | | |
| Proprietary Receipts from the Public | | (**) | (**) | | 10 | -10 | | -2 | 10 | | |
| Intrabudgetary Transactions | -3 | | -3 | -9 | | -9 | | | | | |
| Offsetting Governmental Receipts | | (++) | (**) | | 2 | -2 | | 1 | | | |
| TotalDepartment of Commerce | 715 | | 695 | 4,658 | | 4,511 | 4,530 | 122 | 4,40 | | |
| Department of DefenseMilitary Programs: | | | | -,,,,,, | | | ., | | -, -, | | |
| Military Personnel: | | | | | | | | | | | |
| Department of the Army | 3,892 | | 3,892 | 29,084 | | 29,084 | 30,554 | | 30,55 | | |
| Department of the Navy | 3,621 | | 3,621 | 23,575 | | 23,575 | 23,646 | | 23,64 | | |
| Department of the Air Force | 2,723 | | 2,723 | 17,433 | | 17,433 | 17,824 | | 17,82 | | |
| Defense Agencies | | | | 6,870 | | 6,870 | 6,197 | | 6,19 | | |
| TotalMilitary Personnel | 10,236 | | 10,236 | 76,962 | | 76,962 | 78,222 | | 78,22 | | |
| Operation and Maintenance: | | | | | | | | | | | |
| Department of the Army | 6,837 | | 6,837 | 30,786 | | 30,786 | 32,828 | | 32,82 | | |
| Department of the Navy | 4,992 | | 4,992 | 27,008 | | 27,008 | 26,634 | | 26,63 | | |
| Department of the Air Force | 4,944 | | 4,944 | 26,050 | | 26,050 | 26,610 | | 26,6 | | |
| Defense Agencies | 6,699 | | 6,699 | 33,829 | | 33,829 | 33,638 | | 33,63 | | |
| TotalOperation and Maintenance | 23,472 | | 23,472 | 117,672 | | 117,672 | 119,710 | | 119,7° | | |
| International Reconstruction and Other Assistance: | | | | | | | | | | | |
| Department of the Army | (**) | | (**) | (**) | | (**) | (**) | | (, | | |
| Procurement: | | | | | : | | | | | | |
| Department of the Army | 1,404 | | 1,404 | 7,984 | | 7,984 | 9,608 | | 9,60 | | |
| Department of the Navy | 3,638 | | 3,638 | 21,245 | | 21,245 | 19,894 | | 19,89 | | |
| Department of the Air Force | 3,555 | | 3,555 | 20,434 | | 20,434 | 19,095 | | 19,09 | | |
| Defense Agencies | 656 | | 656 | 3,122 | | 3,122 | 3,261 | | 3,26 | | |
| TotalProcurement | 9,254 | | 9,254 | 52,786 | | 52,786 | 51,858 | | 51,8 | | |
| Research, Development, Test, and Evaluation: | | | | | | | | | | | |
| Department of the Army | 775 | | 775 | 3,877 | | 3,877 | 3,520 | | 3,52 | | |
| Department of the Navy | 1,664 | | 1,664 | 7,729 | | 7,729 | 7,817 | | 7,8 | | |
| Department of the Air Force | 3,296 | | 3,296 | 11,696 | | 11,696 | 11,587 | | 11,58 | | |
| Defense Agencies | 1,681 | | 1,681 | 8,654 | | 8,654 | 8,501 | | 8,50 | | |
| TotalResearch, Development, Test, and Evaluation | 7,416 | | 7,416 | 31,956 | | 31,956 | 31,425 | | 31,42 | | |
| Military Construction: | | | | | | | | | | | |
| Department of the Army | 171 | | 171 | 1,111 | | 1,111 | 1,239 | | 1,23 | | |
| Department of the Navy | 145 | | 145 | 728 | | 728 | 886 | | 88 | | |
| Department of the Air Force | 70 | | 70 | 509 | | 509 | 403 | | 40 | | |
| Defense Agencies | 247 | | 247 | 1,302 | | 1,302 | 1,616 | | 1,6 | | |
| TotalMilitary Construction | 633 | | 633 | 3,650 | | 3,650 | 4,144 | | 4,14 | | |
| Family Housing: | | | | | | | | | | | |
| Department of the Army | 28 | | 28 | 179 | | 179 | 209 | | 20 | | |
| Department of the Navy | 42 | | 42 | 185 | | 185 | 160 | | 16 | | |
| Department of the Air Force | 10 | | 10 | 126 | | 126 | 150 | | 15 | | |
| Defense Agencies | 13 | (**) | 13 | 195 | 1 | 194 | 42 | 12 | | | |

| | | [\$ million This Month | | Current | Fiscal Year | to Date | Prior F | iscal Year to Date | | |
|--|------------------|---------------------------|-------------|------------------|------------------------|-------------|------------------|------------------------|-----------|--|
| Classification | Gross Outlays | Applicable Receipts | Outlays | Gross Outlays | Applicable Receipts | Outlays | Gross Outlays | Applicable Receipts | Outlays | |
| Department of DefenseMilitary Programs: - Continued | | | | | | | | | | |
| Department of the Navy | 22 | | 22 | 402 | | 402 | 277 | | 27 | |
| Defense Agencies: | | | | | | | | | | |
| Working Capital Fund | -315 | | -315 | -725 | | -725 | -506 | | -50 | |
| Other | 40 | | 40 | 176 | | 176 | 12 | | 1 | |
| Allowances | -47 | | -47 | -50 | | -50 | 1 | | | |
| Trust Funds: | /++\ | | (++) | - | | - | | | | |
| Department of the Army | (**) | | (**) | 7 | | 7 | 2 | | 4 | |
| Department of the Navy | 3 | | 3 | 12 | | 12 | 12 | | 1 | |
| Department of the Air Force | (**) | | (**) | 11 | | 11 | 24 | ` ' | 2 | |
| Defense Agencies | 37 | | 37 | 277 | | 277 | 105 | | 10 | |
| Proprietary Receipts from the Public: | | 01 | 01 | | 402 | 402 | | 166 | -16 | |
| Department of the Army Department of the Navy | | 81 28 | -81 -28 | | 0 | 402 | | 166 62 | -16 -6 | |
| Department of the Navy Department of the Air Force | | -43 | 43 | | _ | -9 | | _ | -0 | |
| Defense Agencies | | 33 | -33 | | 240 | -310 | | 580 | -58 | |
| Intrabudgetary Transactions: | ••••• | 33 | 00 | | 310 | 010 | ••••• | 300 | 50 | |
| Department of the Army | 153 | | 153 | 169 | | 169 | -116 | | -11 | |
| Department of the Navy | 26 | | 26 | -43 | | -43 | 8 | | • • • | |
| Department of the Air Force | -217 | | -217 | -66 | | -66 | -16 | | -1 | |
| Defense Agencies | 334 | | 334 | 234 | | 234 | -245 | | -24 | |
| Offsetting Governmental Receipts: | | | | | | | | | | |
| Department of the Army | | (**) | (**) | | (**) | (**) | | (**) | (** | |
| TotalDepartment of DefenseMilitary Programs | 51,139 | | 51,039 | 284,115 | | 284,199 | 285,477 | | 284,65 | |
| Department of Education: | | | | | | | | | | |
| Office of Elementary and Secondary Education: | | | | | | | | | | |
| Accelerating Achievement and Ensuring Equity | 1,198 | | 1,198 | 7,962 | | 7,962 | 7,440 | | 7,44 | |
| Impact Aid | 247 | | 247 | 1,088 | | 1,088 | 1,152 | | 1,15 | |
| Education Improvement Programs | 333 | | 333 | 2,161 | | 2,161 | 2,127 | | 2,12 | |
| State Fiscal Stabilization Fund, Recovery Act | | | | 2,101 | | | 450 | | 45 | |
| Other | 27 | | 27 | 175 | | 175 | 175 | | 17 | |
| TotalOffice of Elementary and Secondary Education | 1,805 | | 1,805 | 11,386 | | 11,386 | 11,344 | | 11,34 | |
| Office of Innovation and Improvement | 127 | | 127 | 717 | | 717 | 671 | | 67 | |
| Office of English Language Acquisition | 73 | | 73 | 385 | | 385 | 370 | | 37 | |
| Office of Special Education and Rehabilitative Services: | 73 | | 73 | 303 | | 303 | 370 | | 31 | |
| Special Education | 1,068 | | 1,068 | 6,016 | | 6,016 | 6,108 | | 6,10 | |
| Rehabilitation Services and Disability Research | 283 | | 283 | 1,573 | | 1,573 | 1,771 | | 1,77 | |
| Special Institutions for Persons with Disabilities | 21 | | 21 | 1,573 | | 1,575 | 107 | | 10 | |
| Office of Vocational and Adult Education | 124 | | 124 | 799 | | 799 | 792 | | 79 | |
| Office of Postsecondary Education: | | | | | | | | | | |
| Higher Education | 174 | | 174 | 1,017 | | 1,017 | 991 | | 99 | |
| Other | (**) | (**) | (**) | 1,017 | | 99 | 109 | | | |
| TotalOffice of Postsecondary Education | 174 | | 173 | 1,120 | | 1,116 | 1,100 | | | |
| · | | | 170 | 1,120 | | 1,110 | 1,100 | | 1,00 | |
| Office of Federal Student Aid: Student Financial Assistance | 2.224 | | 2.224 | 47.000 | | 47.000 | 40.075 | | 40.07 | |
| Student Aid Administration | 2,324 | | 2,324 | 17,289 | | 17,289 | 18,275 | | 18,27 | |
| Federal Student Loan Reserve Fund | 126 -276 | | 126 -276 | 741 -276 | | 741 -276 | 637 16 | | 63 1 | |
| Federal Family Education Loans | -48 | | -48 | -270 | | -270 | -178 | | -17 | |
| Other | (**) | | -1 | 7 | | 3 | 9 | | | |
| TotalOffice of Federal Student Aid | 2,125 | | 2,125 | 17,524 | | 17,520 | 18,759 | | | |
| Institute of Education Sciences | | | | | | | | | 31 | |
| Departmental Management | 63 62 | | 63 62 | 276 285 | | 276 285 | 317 282 | | 28 | |
| Other | | (++) | (**) | | /++\ | (**) | (**) | | | |
| Proprietary Receipts from the Public | | 281 | -281 | | 0.077 | -2,877 | | 6,074 | -6,07 | |
| Intrabudgetary Transactions | -3 | | -201 | 38 | | -2,677 | -80 | | -6,07 | |
| | | | | | | | 41,542 | | 35,45 | |
| TotalDepartment of Education | 5,923 | 282 | 5,640 | 40,241 | 2,885 | 37,356 | 41,542 | 6,083 | 35,45 | |
| Department of Energy: | | | | | | | | | | |
| National Nuclear Security Administration: | | | | | | | | | | |
| Naval Reactors | 112 | | 112 | 544 | | 544 | 463 | | 46 | |
| Weapons Activities | 876 | | 876 | 4,001 | | 4,001 | 3,693 | | 3,69 | |
| | 220 | | 220 | 000 | | ററാ | OFF | | 95 | |
| Defense Nuclear Nonproliferation Other | 338 48 | | 338 48 | 998 195 | | 998 195 | 955 176 | | 17 | |

| | | This Month | | Current | Fiscal Year | to Date Prior Fiscal Year to | | | Date | |
|---|------------------|------------------------|--------------|------------------|------------------------|------------------------------|------------------|------------------------|--------------|--|
| Classification | Gross Outlays | Applicable Receipts | Outlays | Gross Outlays | Applicable Receipts | Outlays | Gross Outlays | Applicable Receipts | Outlays | |
| Department of Energy: - Continued | | | | | | | | | | |
| Defense Environmental Cleanup | 509 | | 509 | 2,599 | | 2,599 | 2,454 | | 2,45 | |
| Other Defense Activities | 82 | | 82 | 421 | | 421 | 424 | | 42 | |
| Defense Nuclear Waste Disposal | (**) | | (**) | 2 | | 2 | 2 | | | |
| Energy Programs: Science | 202 | | 202 | 2 507 | , | 2 507 | 2 202 | | 2.20 | |
| Energy Supply | 393 96 | | 393 96 | 2,507 637 | | 2,507 637 | 2,393 739 | | 2,39 73 | |
| Energy Efficiency and Renewable Energy | 154 | | 154 | 835 | | 835 | 909 | | 90 | |
| Fossil Energy Research and Development | 45 | | 45 | 264 | | 264 | 446 | | 44 | |
| Uranium Enrichment Decontamination and Decommissioning | | | | | | | | | | |
| Fund | 62 | | 62 | 358 | | 358 | 302 | | 30 | |
| Advanced Technology Vehicles Manufacturing Loan Program Title 17 Innovative Technology Loan Guarantee Program | (**) 12 | | (**) 12 | 23 | | 23 | 17 69 | | | |
| Other | 82 | | 73 | 507 | | 466 | 483 | | | |
| TotalEnergy Programs | 845 | | 836 | 5,132 | | 5,091 | 5,357 | | | |
| Power Marketing Administration | 245 | | -85 | 1,767 | | -105 | 1,993 | | 10 | |
| Departmental Administration | 1 | | 1 | 112 | | 112 | 77 | | - | |
| Proprietary Receipts from the Public | | 120 | -120 | | 821 | -821 | | 585 | -58 | |
| Intrabudgetary Transactions | -112 | | -112 | -711 | | -711 | -707 | | -70 | |
| TotalDepartment of Energy | 2,944 | 458 | 2,485 | 15,060 | 2,734 | 12,325 | 14,886 | 2,503 | 12,38 | |
| Department of Health and Human Services: | | | | | | | | | | |
| Food and Drug Administration | 295 | | 294 | 1,351 | | 1,347 | 1,319 | | | |
| Health Resources and Services Administration | 933 | | 933 | 5,035 | | 5,035 | 4,553 | | 4,55 | |
| Indian Health Service Centers for Disease Control and Prevention | 1,033 653 | | 1,033 653 | 3,125 3,679 | | 3,125 3,679 | 3,170 3,285 | | 3,17 3,28 | |
| National Institutes of Health | 2,608 | | 2,608 | 14,156 | | 14,156 | 14,182 | | 14,18 | |
| Substance Abuse and Mental Health Services Administration | 366 | | 366 | 1,652 | | 1,652 | 1,428 | | 1,42 | |
| Agency for Healthcare Research and Quality | 35 | | 35 | 114 | | 114 | 68 | | 6 | |
| Centers for Medicare and Medicaid Services: | | | | | | | | | | |
| Grants to States for Medicaid | 32,548 | | 32,548 | 181,398 | | 181,398 | 172,017 | | 172,01 | |
| Payments to Health Care Trust Funds | 39,098 | | 39,098 | 164,554 | | 164,554 | 132,247 | | 132,24 | |
| Children's Health Insurance Fund State Grants and Demonstrations | 1,426 45 | | 1,426 | 6,471 280 | | 6,471 | 4,386 269 | | 4,38 26 | |
| | 40 | | 45 | 200 | | 200 | 209 | | 20 | |
| Federal Hospital Insurance Trust Fund: Benefit Payments | 26,179 | | 26,179 | 138,305 | i | 138,305 | 134,115 | · | 134,11 | |
| Administrative Expenses | 459 | | 459 | 2,418 | | 2,418 | 4,689 | | 4,68 | |
| TotalFederal Hospital Insurance Trust Fund | 26,638 | | 26,638 | 140,723 | | 140,723 | 138,804 | | 138,80 | |
| Health Care Fraud and Abuse Control | 148 | | 148 | 704 | | 704 | 768 | | 76 | |
| Federal Supplementary Medical Insurance Trust Fund: | | | | | | | | | | |
| Benefit Payments | 26,360 | | 26,360 | 139,425 | | 139,425 | 130,326 | | 130,32 | |
| Administrative Expenses | 429 | | 429 | 2,414 | | 2,414 | 2,619 | | 2,61 | |
| Medicare Prescription Drugs: | | | = 000 | 47.000 | | 47.000 | | | | |
| Benefit Payments Administrative Expenses | 5,926 90 | | 5,926 90 | 47,009 150 | | 47,009 150 | 38,358 251 | | 38,35 25 | |
| TotalFederal Supplementary Medical Insurance Trust | 90 | | 30 | 130 | ······ | 130 | 231 | | 2. | |
| Fund | 32,805 | | 32,805 | 188,998 | | 188,998 | 171,554 | | 171,55 | |
| Other | 3,674 | | 3,674 | 5,315 | | 5,315 | 2,044 | | 2,04 | |
| TotalCenters for Medicare and Medicaid Services | 136,383 | | 136,383 | 688,442 | | 688,442 | 622,090 | | 622,09 | |
| Administration for Children and Families: | | | , | , | | , | - , | | . , | |
| Temporary Assistance for Needy Families | 1,374 | | 1,374 | 7,677 | | 7,677 | 7,558 | | 7,55 | |
| Contingency Fund | 116 | | 116 | 310 | | 310 | 330 | | 33 | |
| Payments to States for Child Support Enforcement and | | | | | | | | | | |
| Family Support Programs | 331 | | 331 | 1,700 | | 1,700 | 1,592 | | 1,59 | |
| Low Income Home Energy Assistance Refugee and Entrant Assistance | 358 144 | | 358 144 | 2,093 720 | | 2,093 720 | 2,274 581 | | - | |
| Child Care Entitlement to States | 246 | | 246 | 1,161 | | 1,161 | 1,259 | | 4.00 | |
| Payments to States for the Child Care and Development | 270 | | 270 | 1,101 | | 1,101 | 1,200 | | 1,20 | |
| Block Grant | 243 | | 243 | 1,165 | | 1,165 | 1,214 | | 1,21 | |
| Social Services Block Grant | 148 | | 148 | 845 | | 845 | 934 | | | |
| Children and Families Services Programs | 927 | | 927 | 5,211 | | 5,211 | 5,067 | | 5,06 | |
| Payments to States for Foster Care and Adoption | 704 | | 704 | 0.000 | | 0.000 | 0.040 | | 0.0 | |
| Assistance Other | 701 28 | | 701 28 | 3,869 231 | | 3,869 | 3,618 251 | | 3,61 25 | |
| TotalAdministration for Children and Families | 4,616 | | 4,616 | 24,983 | | 24,983 | 24,678 | | 0.4.0 | |

| | | This Month | | Current | Fiscal Year | to Date | Prior Fiscal Year to Date | | | |
|--|-------------------------|------------------------|-------------|------------------|------------------------|--------------|---------------------------|------------------------|---------|--|
| Classification | Gross Outlays | Applicable Receipts | Outlays | Gross Outlays | Applicable Receipts | Outlays | Gross Outlays | Applicable Receipts | Outlays | |
| Department of Health and Human Services: - Continued | | | | | | | | | | |
| Administration for Community Living | 172 | 2 | 172 | 1,012 | | 1,012 | 821 | | 8 | |
| Departmental Management | 195 | 5 | 195 | 1,264 | | 1,264 | 1,425 | | 1,4 | |
| Other | 87 | ······ | 87 | 373 | | 373 | 341 | | 3 | |
| Proprietary Receipts from the Public | | . 11,929 | -11,929 | | 50,490 | -50,490 | | 42,847 | -42,8 | |
| Intrabudgetary Transactions: | | | | | | | | | | |
| Payments for Health Insurance for the Aged: Federal Supplementary Medical Insurance Trust Fund | -38,806 | ····· | -38,806 | -160,101 | | -160,101 | -128,846 | | -128,8 | |
| Payments for Tax and Other Credits: | | | 201 | 4 470 | | 4 4=0 | 0.404 | | | |
| Federal Hospital Insurance Trust Fund Other | -29 ² -47 | | -294 -47 | -4,470 82 | | -4,470 82 | -3,421 42 | | -3,4 | |
| TotalDepartment of Health and Human Services | 108,228 | 11,929 | 96,298 | 580,697 | 50,495 | 530,202 | 545,134 | 42,851 | 502,2 | |
| Department of Homeland Security: | | - | | | | | | | | |
| Departmental Management and Operations | 100 |) | 100 | 555 | | 555 | 499 | | 4 | |
| Citizenship and Immigration Services | 274 | · | 274 | 1,674 | | 1,674 | 1,564 | | 1,5 | |
| United States Secret Service | 129 | | 129 | 975 | ···· | 975 | 855 | | 8 | |
| Transportation Security Administration | 550 | | 550 | 3,365 | | 3,365 | 3,319 | | | |
| Immigration and Customs Enforcement | 532 | | 532 | 3,179 | | 3,179 | 2,863 | | | |
| U.S. Customs and Border Protection | 1,094 | 1 | 1,094 | 6,359 | 4 | 6,355 | 6,146 | 3 | | |
| United States Coast Guard | 874 | | 874 | 5,230 | | 5,230 | 5,235 | | 5,2 | |
| National Protection and Programs Directorate | 126 | <u></u> | 126 | 769 | | 769 | 637 | | 6 | |
| Federal Emergency Management Agency: | | | | | | | | | | |
| State and Local Programs | 130 |) | 130 | 1,117 | | 1,117 | 1,185 | | | |
| Firefighter Assistance Grants | 50 |) | 50 | 283 | | 283 | 316 | | 3 | |
| Disaster Relief | 462 | | 462 | 2,808 | | 2,808 | 3,595 | | | |
| National Flood Insurance Fund | 272 | | 113 | 679 | | 47 | 477 | | | |
| Other | 54 | | 54 | 593 | | 593 | 575 | | | |
| TotalFederal Emergency Management Agency | 967 | | 809 | 5,480 | | 4,848 | 6,148 | | | |
| Science and Technology | 73 | | 73 | 401 | | 401 | 369 | | | |
| Domestic Nuclear Detection Office | 16 | | 16 | 94 | | 94 | 150 | | 1 | |
| Other | 23 | | 23 | 204 | | 204 | 193 | | | |
| Proprietary Receipts from the Public | | | -66 | | | -485 | | | | |
| Intrabudgetary Transactions | -62 | | -62 | -51 | E 0.4E | -51 | -12 | 4.074 | - | |
| Offsetting Governmental Receipts | | | -926 | | | -5,045 | | | -4,8 | |
| TotalDepartment of Homeland Security | 4,697 | 1,152 | 3,545 | 28,236 | 6,165 | 22,071 | 27,965 | 5,992 | 21,9 | |
| Department of Housing and Urban Development: | | | | | | | | | | |
| Public and Indian Housing Programs: | | | | | | | | | | |
| Tenant Based Rental Assistance | 1,625 | | 1,625 | 9,634 | | 9,634 | 9,095 | | 9,0 | |
| Housing Certificate Fund | 16 | | 16 | 100 | | 100 | 135 | | 1 | |
| Public Housing Capital Fund | 210 | | 210 | 1,022 | | 1,022 | 881 | | 8 | |
| Public Housing Operating Fund | 376 | · | 376 | 2,189 | | 2,189 | 2,137 | | 2,1 | |
| Revitalization of Severely Distressed Public Housing | | | | 0.5 | | 0.5 | 40 | | | |
| (Hope VI) | 61 | | 3 | 35 | | 35 | 42 | | 2 | |
| Native American Housing Block Grant Other | 16 | | 61 16 | 282 71 | | 282 71 | 322 31 | | | |
| TotalPublic and Indian Housing Programs | 2,306 | | 2,306 | 13,334 | | 13,334 | 12,643 | | 12,6 | |
| | 2,500 | | 2,300 | 10,004 | | 10,004 | 12,040 | | 12,0 | |
| Community Planning and Development: | F | • | FC | 105 | | 105 | 1.10 | | 1 | |
| Housing Opportunities for Persons with AIDS | 56 | ` | 56 | 185 | | 185 | 143 | | 1 | |
| Community Development Fund Home Investment Partnership Program | 610 80 | | 610 80 | 3,304 531 | | 3,304 531 | 3,232 583 | | - | |
| Neighborhood Stabilization Program | 80 | | 3 | 13 | | 13 | 583 37 | | 5 | |
| Homeless Assistance Grants | 175 | | 175 | 980 | | 980 | 972 | | ^ | |
| Other | 77 | | 7 | 32 | | 32 | 41 | | | |
| TotalCommunity Planning and Development | 931 | | 931 | 5,046 | | 5,046 | 5,010 | | 5,0 | |
| Housing Programs: | | | | | | -,0 | 2,210 | | -,0 | |
| | | | | | | | | | | |
| | | | | | | 5 4 | 60 | | | |
| Credit Accounts: | 1(|) | 10 | 54 | | 54 | nu nu | | | |
| Credit Accounts: FHA-Mutual Mortgage Insurance Fund, Program Account | 1(-713 | | 10 -713 | -4.224 | | -4.224 | -5.533 | | | |
| Credit Accounts: FHA-Mutual Mortgage Insurance Fund, Program Account FHA-Mutual Mortgage Insurance Capital Reserve Account | 10 -713 | | 10 -713 | -4,224 | | -4,224 | -5,533 | | -5,5 | |
| Credit Accounts: FHA-Mutual Mortgage Insurance Fund, Program Account | | 3 | | | | | | | | |
| Credit Accounts: FHA-Mutual Mortgage Insurance Fund, Program Account FHA-Mutual Mortgage Insurance Capital Reserve Account FHA-Mutual Mortgage and Cooperative Housing Insurance | -713 | 3 | -713 | -4,224 | | -4,224 | -5,533 | | | |
| Credit Accounts: FHA-Mutual Mortgage Insurance Fund, Program Account FHA-Mutual Mortgage Insurance Capital Reserve Account FHA-Mutual Mortgage and Cooperative Housing Insurance Fund, Liquidating Account | -713 3 | 3 | -713 1 | -4,224 23 | | -4,224 5 | -5,533 18 | | | |

| 2 1 17 11 | | This Month | | | Fiscal Year | to Date | Prior F | iscal Year to | al Year to Date | | |
|--|------------------|------------------------|----------|------------------|------------------------|---------|------------------|------------------------|-----------------|--|--|
| Classification | Gross Outlays | Applicable Receipts | Outlays | Gross Outlays | Applicable Receipts | Outlays | Gross Outlays | Applicable Receipts | Outlays | | |
| Department of Housing and Urban Development: - Continued | | | | | | | | | | | |
| HUD Project-Based Rental Assistance | 895 | | 895 | 5,269 | | 5,269 | 5,074 | | 5,0 | | |
| Housing for the Elderly | 60 | | 60 | 351 | | 351 | 383 | | 3 | | |
| Housing for Persons with Disabilities | 15 | | 15 | 87 | | 87 | 97 | | | | |
| Other Assisted Housing Programs | 16 | | 16 | 109 | | 109 | 139 | | 1 | | |
| Other | 4 | | (**) | 30 | | 7 | 37 | | | | |
| TotalHousing Programs | 309 | 79 | 230 | 1,704 | 320 | 1,383 | 306 | 414 | -1 | | |
| Government National Mortgage Association: | | | | | | | | | | | |
| Guarantees of Mortgage-Backed Securities | 5 | (**) | 5 | 31 | (**) | 30 | 14 | (**) | _ | | |
| Management and Administration | 161 | | 161 | 831 | | 831 | 884 | | 8 | | |
| Other | 14 | | 14 | 88 | | 88 | 97 | | | | |
| Proprietary Receipts from the Public: | | 50 | -50 | | 266 | -266 | | 236 | | | |
| FHA-General and Special Risk Fund Other | | -2 | -50 2 | | 200 | -200 | | 230 | -2 | | |
| Intrabudgetary Transactions | -20 | | -20 | -1 | | -200 | -5 | | | | |
| Offsetting Governmental Receipts | | | -20 | | 6 | -6 | -5 | 5 | | | |
| | 3,706 | | 3,578 | 21,032 | | 20,238 | 18,949 | 662 | 18,2 | | |
| TotalDepartment of Housing and Urban Development | 3,706 | 129 | 3,378 | 21,032 | 193 | 20,238 | 16,949 | 002 | 10,2 | | |
| Department of the Interior: | | | | | | | | | | | |
| Land and Minerals Management: | | | | | | | | | | | |
| Bureau of Land Management: | 111 | | 111 | 475 | | 475 | 449 | | 4 | | |
| Management of Lands and Resources Other | 111 64 | | 61 | 182 | | 70 | 206 | | 1 | | |
| Bureau of Ocean Energy Management | 10 | | 10 | 50 | | 50 | 32 | | ' | | |
| Office of Surface Mining Reclamation and Enforcement | 35 | | 35 | 412 | | 412 | 426 | | 4 | | |
| TotalLand and Minerals Management | 220 | | 217 | 1,120 | | 1,008 | 1,112 | | 1,0 | | |
| Water and Science: | | | | 1,120 | | 1,000 | 1,112 | | 1,0 | | |
| Bureau of Reclamation: | | | | | | | | | | | |
| Water and Related Resources | 75 | | 75 | 382 | | 382 | 343 | | 3 | | |
| Other | 45 | | 11 | 287 | | 105 | 291 | 179 | 1 | | |
| Central Utah Project | 1 | | 1 | 10 | | 10 | 8 | | • | | |
| United States Geological Survey | 131 | | 131 | 552 | | 552 | 542 | | 5 | | |
| TotalWater and Science | 252 | | 218 | 1,230 | | 1,048 | 1,185 | 179 | 1,0 | | |
| Fish and Wildlife and Parks: | | | | | | | | | | | |
| United States Fish and Wildlife Service | 343 | | 343 | 1,393 | | 1,393 | 1,284 | | 1,2 | | |
| National Park Service | 300 | | 300 | 1,443 | | 1,443 | 1,464 | | 1,4 | | |
| TotalFish and Wildlife and Parks | 642 | | 642 | 2,836 | | 2,836 | 2,748 | | 2,7 | | |
| Indian Affairs: | | | | | | | | | | | |
| Bureau of Indian Affairs and Bureau of Indian Education | 346 | (**) | 346 | 1,142 | (**) | 1,142 | 1,451 | (**) | 1,4 | | |
| TotalIndian Affairs | 346 | . , | 346 | 1,142 | | 1,142 | 1,451 | (**) | 1,4 | | |
| Departmental Offices: | | | | | | • | | | | | |
| Mineral Leasing and Associated Payments | 65 | | 65 | 791 | | 791 | 1,112 | | 1,1 | | |
| Other | 42 | | 42 | 248 | | 248 | 379 | | 3 | | |
| Insular Affairs | 41 | | 41 | 215 | | 215 | 203 | | 2 | | |
| Office of the Special Trustee for American Indians | 103 | | 103 | 190 | | 190 | 169 | | 1 | | |
| Department-Wide Programs | 45 | | 45 | 562 | | 562 | 491 | | 4 | | |
| TotalDepartmental Offices | 297 | | 297 | 2,006 | | 2,006 | 2,354 | | 2,3 | | |
| Other | 37 | | 37 | 117 | | 117 | 85 | | | | |
| Proprietary Receipts from the Public | | 005 | -325 | | 0.007 | -2,227 | | | -2,7 | | |
| Intrabudgetary Transactions | -67 | | -67 | -116 | | -116 | -34 | | - | | |
| TotalDepartment of the Interior | 1,726 | 362 | 1,364 | 8,335 | 2,521 | 5,814 | 8,900 | 2,999 | 5,9 | | |
| pepartment of Justice: | | | -,, | -,,,,,, | | | -,,,,, | | -,- | | |
| General Administration | -66 | | -66 | 379 | | 379 | 148 | | 1 | | |
| Legal Activities and U.S. Marshals: | -00 | | -00 | 3/3 | | 313 | 1+0 | | ' | | |
| General Legal Activities | 73 | | 73 | 478 | | 478 | 435 | | 4 | | |
| United States Attorneys | 191 | | 191 | 1,003 | | 1,003 | 958 | | 9 | | |
| United States Marshals Service | 139 | | 139 | 579 | | 579 | 602 | | 6 | | |
| Assets Forfeiture Fund | 82 | | 82 | 572 | | 572 | 1,659 | | 1,6 | | |
| Other | 464 | | 464 | 1,232 | | 1,232 | -147 | | -1 | | |
| Federal Bureau of Investigation | 708 | | 708 | 4,209 | | 4,209 | 3,859 | | 3,8 | | |
| Drug Enforcement Administration | 298 | | 298 | 1,277 | | 1,277 | 1,098 | | 1,0 | | |
| Bureau of Alcohol, Tobacco, Firearms, and Explosives | 106 | | 106 | 615 | | 615 | 593 | | 5 | | |
| Federal Prison System | 567 | | 536 | 3,637 | | 3,457 | 3,731 | 186 | 3,5 | | |
| Office of Justice Programs: | | | | , | | , | , | | - 1- | | |

| | This Month | | Current | | to Date | Prior I | Fiscal Year to | Date |
|------------------|---|---------|--|--|---|---|--|---|
| Gross Outlays | Applicable Receipts | Outlays | Gross Outlays | Applicable Receipts | Outlays | Gross Outlays | Applicable Receipts | Outlays |
| | | | | | | | | |
| 63 | | 63 | 599 | | 599 | 580 | | 58 |
| 12 | | 12 | 98 | | 98 | 124 | | 12 |
| 110 | | 110 | 391 | | 391 | 296 | | 29 |
| 63 | | 63 | 444 | | 444 | 483 | | 4 |
| 46 | | 46 | 337 | | 337 | 445 | | 4 |
| | 306 | -306 | | 1,643 | -1,643 | | 1,225 | -1,2 |
| 151 | | 151 | 41 | | 41 | -598 | | -59 |
| | | | | | | | | -2 |
| 3,007 | 377 | 2,630 | 15,892 | 2,067 | 13,825 | 14,266 | 1,662 | 12,60 |
| | | | | | | | | |
| | | | | | | | | |
| | | | | | | | | 1,50 |
| | | | | | | | | 83 |
| | | | | | | | | 2′ |
| | | | | | | | | 2 |
| -1 | | -1 | -4 | | -4 | -4 | | |
| 0.5 | | 0.5 | 404 | | 404 | 470 | | 4- |
| 25 | | 25 | | | | | | -17 |
| | | | | | | | | 6 |
| | | | 59 | | 59 | 45 | | |
| | | | | | | | | |
| | | | | | | | | |
| | | | | | | | | 17,03 |
| | | | | | | | | 2,07 |
| | | | | | | | | 31 |
| | | | | | | | | 40.45 |
| | | | • | | | • | | 19,47 |
| | | | | | | | | 23 |
| 4,523 | | 4,523 | 22,344 | | 22,344 | 22,442 | | 22,44 |
| 512 | 314 | 198 | 3,063 | 6,471 | -3,408 | 3,040 | 3,771 | -73 |
| | | | (**) | | (**) | (**) | | (* |
| | | | | | | | | |
| 111 | | 111 | -1,081 | | -1,081 | | | -1,05 |
| | | 124 | | | 534 | | | 51 |
| | | 9 | | | 53 | | | 6 |
| | | | | | | | | 14 |
| | | | | | | | | 18 |
| | | | | | | | | 12 |
| | | | | | | | | 28 |
| | | | | | | | | 19 |
| | | | | | | | | 26 |
| | | | | | | | | 14 16 |
| | | | | _ | | | _ | |
| | | | | | | | | -45 |
| | | | | | | | | |
| 5,362 | 315 | 5,047 | 26,126 | 6,473 | 19,653 | 26,056 | 3,768 | 22,28 |
| | | | | | | | | |
| 504 | | 504 | 4.000 | | 4.000 | 0.000 | | 0.00 |
| | | | | | | | | 3,33 |
| | | | | | | | | 29 |
| 21 | ••••• | 21 | | | | | | 96 |
| | | | | | | | | 10 |
| | | | | | | | | 46 |
| | | | | | | | | |
| | | | | | | | | 6,3 |
| | | 57 | | | 920 | | | 1,17 |
| | | 495 | | | 3,675 | | | 3,68 |
| | | | | | | | | 1,03 |
| 90 | | 90 (**) | | | | | | 50 |
| | | /**\ | (**) | | (**) | 7 | | |
| | 3,476 360 87 (**) 3,924 27 4,523 512 111 124 9 17 45 58 81 59 67 -208 5,362 | State | Gross Outlays Applicable Receipts Outlays 63 | Gross Outlays Applicable Receipts Outlays Current Gross Outlays 63 | This Month Current Fiscal Year Gross Applicable Receipts Outlays Gross Outlays Current Fiscal Year Current Fisc | This Month Current Fiscal Year to Date Outlays Applicable Outlays Cores Outlays Outlays | This Month Current Fiscal Vear to Date Prior | This Month Current Fiscal Year to Date Prior Fiscal Year to Outlays Applicable Outlays Gross Applicable Outlays Receipts Outlays Outlays Receipts Outlays Outlays Receipts Outlays Receipts |

| | | [\$ millio This Month | 113] | Current | Fiscal Year | to Date | Prior I | Fiscal Year to | Date |
|--|------------------|--------------------------|------------|------------------|------------------------|------------|------------------|------------------------|-------------|
| Classification | Gross Outlays | Applicable Receipts | Outlays | Gross Outlays | Applicable Receipts | Outlays | Gross Outlays | Applicable Receipts | Outlays |
| Department of State: - Continued | | | | | | | | | |
| Other | 54 | 40 | 54 | 244 | 00 | 244 | 213 | | 213 |
| Proprietary Receipts from the Public Intrabudgetary Transactions | 136 | | -16 136 | -66 | | -23 -66 | -247 | | -25 -247 |
| TotalDepartment of State | 1,442 | | 1,427 | 11,808 | | 11,785 | 12,752 | | |
| • | 1,442 | 10 | 1,421 | 11,000 | | 11,765 | 12,732 | 23 | 12,121 |
| Department of Transportation: Office of the Secretary | 54 | | 54 | 386 | | 386 | 324 | | 324 |
| Federal Aviation Administration: Operations | 349 | | 349 | 907 | | 907 | 1,568 | | 1,568 |
| Airport and Airway Trust Fund: | | | 040 | 301 | | 301 | 1,500 | | 1,500 |
| Grants-In-Aid for Airports | 219 | | 219 | 1,609 | | 1,609 | 1,594 | | 1,594 |
| Facilities and Equipment | 239 | | 239 | 1,226 | | 1,226 | 1,237 | | 1,237 |
| Research, Engineering, and Development | 12 | | 12 | 71 | | 71 | 77 | | 77 |
| Trust Fund Share of FAA Operations | 700 | | 700 | 3,900 | | 3,900 | 3,300 | | 3,300 |
| TotalAirport and Airway Trust Fund | 1,170 | | 1,170 | 6,806 | | 6,806 | 6,208 | | 6,208 |
| Other | -38 | 1 | -39 | -70 | 18 | -87 | -81 | -27 | -54 |
| TotalFederal Aviation Administration | 1,481 | 1 | 1,480 | 7,644 | 18 | 7,626 | 7,695 | -27 | 7,722 |
| Federal Highway Administration: Highway Trust Fund: | | | | | | | | | |
| Federal-Aid Highways | 2,949 | | 2,949 | 17,957 | | 17,957 | 17,573 | | 17,573 |
| Other | (**) | | (**) | 2 | | 2 | | | 3 |
| Highway Infrastructure Investment, Recovery Act | | | | | | | 44 | | 44 |
| Other Programs | 20 | | 20 | 70,157 | | 70,157 | 314 | | 314 |
| TotalFederal Highway Administration | 2,970 | | 2,970 | 88,116 | | 88,116 | 17,934 | | 17,934 |
| Federal Motor Carrier Safety Administration | 56 | | 56 | 274 | | 274 | 269 | | 269 |
| National Highway Traffic Safety Administration | 65 | | 65 | 490 | | 490 | 435 | | 435 |
| Federal Railroad Administration: Operating Subsidy Grants to the National Railroad Passenger Corporation | 72 | · | 72 | 216 | | 216 | 125 | | 125 |
| Capital and Debt Service Grants to the National Railroad Passenger Corporation | 101 | | 101 | 674 | | 674 | 508 | | 508 |
| Capital Assistance for High Speed Rail Corridors and Intercity Passenger Rail Service | 191 | | 191 | 893 | | 893 | 433 | | 433 |
| Other | 62 | | 62 | 252 | | 252 | 219 | | 219 |
| TotalFederal Railroad Administration | 426 | | 426 | 2,036 | | 2,036 | 1,284 | | 1,284 |
| Federal Transit Administration: | | | | | | | | | |
| Formula Grants | 2 | | 2 | 13 | | 13 | 21 | | 21 |
| Capital Investment Grants | 127 | | 127 | 905 | | 905 | 831 | | 831 |
| Transit Formula Grants | 709 | | 709 | 4,172 | | 4,172 | 3,941 | | 3,941 |
| Transit Capital Assistance, Recovery Act | | | | (**) | | (**) | 57 | | 57 |
| Other TotalFederal Transit Administration | 96 | | 96 | 476 5,565 | | 5,565 | 5,094 | | 5,094 |
| Maritime Administration | 69 | | 69 | 85 | | 85 | 251 | | |
| Other | 56 | | | 217 | | 198 | 202 | | |
| Proprietary Receipts from the Public | | 5 | | | 00 | -69 | | 40 | |
| Intrabudgetary Transactions: Payment from the General Fund, Highway Trust Fund | | | | -70,100 | | -70,100 | | | |
| Other | (**) | | (**) | -70,100 | | -70,100 | (**) | | (**) |
| Offsetting Governmental Receipts | | /**\ | (**) | | | -1 | | (++) | (**) |
| TotalDepartment of Transportation | 6,110 | | 6,101 | 34,711 | 106 | 34,605 | 33,488 | | |
| Department of the Treasury: | | : | | | | | | : | |
| Departmental Offices: | | | | | | | | | |
| Exchange Stabilization Fund | 19 | 15 | 4 | 22 | 42 | -20 | 5 | 20 | -16 |
| Grants for Specified Energy Property in Lieu of Tax Credit | 10 | 1 | 10 | 71 | | 71 | 1,029 | | 1 020 |
| Housing and Economic Recovery Programs | (**) | | 10 (**) | 1 | | 1 | 1,029 | | 1,029 |
| Troubled Asset Relief Program | 836 | | 836 | 2,476 | | 2,476 | | | 1,936 |
| Other | 240 | | 240 | 851 | | 851 | 871 | | 871 |
| Bureau of the Fiscal Service: | | | | | | | | | |
| Payment to the Resolution Funding Corporation | | | | 1,314 | | 1,314 | 1,314 | | 1,314 |
| Financial Agent Services | 54 | | 54 | 318 | | 318 | 287 | | 287 |
| Claims, Judgements, and Relief Acts | 139 | | 139 | 2,136 | | 2,136 | 1,852 | | 1,852 |
| Other | 284 | . , | 284 | 3,367 | | 3,365 | 746 | | |
| TotalBureau of the Fiscal Service | 477 | (**) | 477 | 7,135 | 2 | 7,133 | 4,200 | 3 | 4,196 |

| | | [\$ millio | ns] | Current | Fiscal Year | to Date | Prior I | Date | |
|---|------------------|------------------------|-----------------|-------------------|------------------------|-------------------|-------------------|------------------------|-------------------|
| Classification | Gross Outlays | Applicable Receipts | Outlays | Gross Outlays | Applicable Receipts | Outlays | Gross Outlays | Applicable Receipts | Outlays |
| Department of the Treasury: - Continued | | | | | | | | | |
| Federal Financing Bank | -336 | ···· | -336 | -720 | | -720 | -673 | | -673 |
| Alcohol and Tobacco Tax and Trade Bureau: | | | | | | | | | |
| Salaries and Expenses | | 7 - | 7 | | | 51 | 49 | | 49 |
| Internal Revenue Collections for Puerto Rico Bureau of Engraving and Printing | 115 | | 115 | 225 -7 | | 225 -7 | 178 -29 | | 178 -29 |
| United States Mint | 263 | | -58 | 1,559 | | -182 | 1,508 | | -240 |
| Internal Revenue Service: | | : | | , | | | , | | |
| Taxpayer Services | 192 | 2 | 192 | 1,137 | | 1,137 | 1,113 | | 1,113 |
| Enforcement | 360 |) | 360 | 2,338 | | 2,338 | 2,412 | | 2,412 |
| Operations Support | 321 | | 321 | 2,113 | | 2,113 | 2,087 | | 2,087 |
| Build America Bond Payments, Recovery Act | 290 |) | 290 | 1,952 | | 1,952 | 1,141 | | 1,14 |
| Refundable Premium Tax Credits and Cost Sharing Reductions | 2,931 | 1 | 2,931 | 14,891 | | 14,891 | 11,995 | | 11,99 |
| Payment Where Earned Income Credit Exceeds Liability for | 2,93 | | 2,331 | 14,031 | | 14,031 | 11,990 | | 11,330 |
| Tax | 10,722 | 2 | 10,722 | 52,935 | | 52,935 | 52,115 | | 52,11 |
| Payment Where Child Tax Credit Exceeds Liability for Tax | 3,514 | | 3,514 | 17,719 | | 17,719 | 17,925 | | 17,925 |
| Payment Where American Opportunity Tax Credit Exceeds | | | | | | | | | |
| Liability for Tax | 977 | | 977 | 3,183 | | 3,183 | 3,278 | | 3,278 |
| Refunding Internal Revenue Collections, Interest | 102 | | 102 | 963 | | 963 | 549 | | 549 |
| Other | 104 | | 104 | 683 | | 683 | 550 | ` ' | 549 |
| TotalInternal Revenue Service | 19,512 | | 19,512 | 97,914 | | 97,914 | 93,163 | | 93,163 |
| Comptroller of the Currency | 79 | 559 | -480 | 523 | 578 | -55 | 509 | 1,017 | -508 |
| Interest on the Public Debt: | | | | | | | | | |
| Interest on Treasury Debt Securities (Gross): | 00.044 | | 00.044 | 440.000 | | 440.000 | 400.440 | | 400 444 |
| Public Issues (Accrual Basis) Special Issues (Cash Basis) | 23,611 1,524 | | 23,611 1,524 | 119,383 69,707 | | 119,383 69,707 | 103,146 57,590 | | 103,146 57,590 |
| TotalInterest on Treasury Debt Securities (Gross) | 25,135 | | 25,135 | 189,090 | | 189,090 | 160,736 | | 160,736 |
| TotalInterest on the Public Debt | 25,135 | | 25,135 | 189,090 | | 189,090 | 160,736 | | 160,736 |
| Other | 25,150 | | 23,133 | 56 | | 56 | 47 | | 47 |
| Proprietary Receipts from the Public | | 4.050 | -4,359 | | 0.055 | ¹-9,055 | | | -13,617 |
| Intrabudgetary Transactions | -280 | | -280 | -1,500 | | -1,500 | -1,169 | | -1,169 |
| TotalDepartment of the Treasury | 46,088 | : | 40,834 | 297,749 | | 286,331 | 262,361 | 16,406 | 245,955 |
| Department of Veterans Affairs: | | | .0,00. | 201,110 | | | | | |
| Joint DOD-VA Medical Facility Demonstration Fund | 32 | 2 | 32 | 188 | | 188 | 189 | | 189 |
| Veterans Health Administration: | | | | | | | | | |
| Veterans Choice Fund, Veterans Health Administration | 140 |) | 140 | 1,273 | | 1,273 | 52 | | 52 |
| Medical Services | 4,425 | 5 | 4,425 | 24,988 | | 24,988 | 24,644 | | 24,644 |
| Medical Support and Compliance | 470 | | 470 | 2,891 | | 2,891 | 2,982 | | 2,982 |
| Medical Facilities | 452 | | 452 | 2,607 | | 2,607 | 2,510 | | 2,510 |
| Other | 85 | 5 38 | 47 | 574 | 227 | 347 | 611 | 224 | 388 |
| Benefits Programs: Public Enterprise Funds: | | | | | | | | | |
| Housing Accounts | (** |) 1 | -1 | 1 | 6 | -5 | 3 | 10 | -7 |
| Other | 80 | | | | | 21 | 485 | | 34 |
| Compensation and Pensions | 6,645 | | 6,645 | 38,999 | | 38,999 | 36,790 | | 36,790 |
| Readjustment Benefits | 1,334 | | 1,334 | 7,599 | | 7,599 | 7,220 | | 7,220 |
| Veterans Housing Benefit Program Fund | 513 | | 513 | | | 644 | 678 | | 678 |
| Insurance Funds: | | | | | | | | | |
| National Service Life | 99 | | 99 | | | 456 | | | 508 |
| Veterans Special Life | 19 | | | 90 | | 39 | 87 | | 3′ |
| Other TotalBenefits Programs | 8,699 | | 9 8,614 | 48,307 | | 47,785 | 45,795 | | 45,279 |
| | 8,098 | 9 85 | 0,014 | 40,307 | 522 | 41,165 | 45,795 | 516 | 40,27 |
| Departmental Administration: Construction | 97 | 7 | 97 | 1,274 | | 1,274 | 895 | | 895 |
| Information Technology Systems | 320 | | 320 | | | 1,274 | 1,867 | | 1,867 |
| General Operating Expenses | 201 | | 201 | 1,407 | | 1,407 | 1,173 | | 1,173 |
| Other | 84 | | 84 | 701 | | 701 | 624 | | 624 |
| Proprietary Receipts from the Public: | | | | | | | | | |
| National Service Life | | | | | | -37 | | | -44 |
| Other | | | -651 | | | -2,221 | | | -2,048 |
| Intrabudgetary Transactions | -1 | | -1 | 11 | | 11 | -8 | | 3- |
| TotalDepartment of Veterans Affairs | 15,003 | 3 775 | 14,228 | 86,160 | 3,006 | 83,154 | 81,336 | 2,832 | 78,505 |

| 01 | | This Month | | | Fiscal Year | to Date | Prior Fiscal Year to Date | | |
|--|---|------------------------|-----------|------------------|------------------------|------------|---------------------------|------------------------|------------|
| Classification | Gross Outlays | Applicable Receipts | Outlays | Gross Outlays | Applicable Receipts | Outlays | Gross Outlays | Applicable Receipts | Outlays |
| Corps of Engineers: | | | | | | | | | |
| Construction | 186 | | 186 | 518 | | 518 | 1,013 | | 1,0 |
| Operation and Maintenance | 253 | | 253 | 1,470 | | 1,470 | 1,465 | | 1,40 |
| Flood Control and Coastal Emergencies | 42 | | 42 | 253 | | 253 | 350 | | 3 |
| Rivers and Harbors Contributed Funds Other | 54 156 | | 54 156 | 239 764 | | 239 764 | 198 695 | | 19 |
| Proprietary Receipts from the Public | | 70 | | | 055 | -255 | | | -49 |
| Intrabudgetary Transactions | (**) | | (**) | 1 | | 1 | 109 | | 10 |
| TotalCorps of Engineers | 691 | | | 3,244 | | 2,988 | 3,830 | 491 | 3,3 |
| Other Defense Civil Programs: | | | | | | | | | |
| Military Retirement: | | | | | | | | | |
| Payment to Military Retirement Fund | | | | 79,289 | | 79,289 | 75,562 | | 75,50 |
| Military Retirement Fund | 4,771 | | 4,771 | 28,600 | | 28,600 | 28,228 | | 28,22 |
| Retiree Health Care: | | | | | | | | | |
| Payment to Department of Defense Medicare-Eligible | | | | | | | | | |
| Retiree Health Care Fund | ••••• | | | 3,324 | | 3,324 | 4,005 | | 4,00 |
| Department of Defense Medicare-Eligible Retiree Health Care Fund | 732 | 1 | 732 | 4,968 | | 4,968 | 5,010 | 1 | 5,0° |
| Educational Benefits | 33 | | 33 | 4,900 | | 177 | 197 | | 3,0 |
| Other | 45 | | 45 | 141 | | 141 | 117 | | 1. |
| Proprietary Receipts from the Public | | 2 | | | 10 | -10 | | 40 | |
| Intrabudgetary Transactions | -296 | | -296 | -83,898 | | -83,898 | -77,020 | | -77,02 |
| TotalOther Defense Civil Programs | 5,285 | 2 | 5,283 | 32,603 | 10 | 32,593 | 36,099 | 10 | 36,08 |
| Environmental Protection Agency: | | | | | | | | | |
| Science and Technology | 8 | | 8 | 256 | | 256 | 383 | | 38 |
| Environmental Programs and Management | 386 | | 386 | 1,528 | | 1,528 | 1,305 | | 1,30 |
| State and Tribal Assistance Grants | 253 | | 253 | 2,213 | | 2,213 | 2,466 | | 2,40 |
| Payment to the Hazardous Substance Superfund | | | | 812 | | 812 | 981 | | 98 |
| Hazardous Substance Superfund | 23 | | 23 | 484 | | 484 | -672 | | -67 |
| Other Proprietary Possints from the Public | -28 | (**) | -28 -6 | 114 | 21 25 | 93 -25 | 41 | | |
| Proprietary Receipts from the Public Intrabudgetary Transactions | -7 | | -o -7 | -761 | | -761 | -954 | | -2. -9! |
| Offsetting Governmental Receipts | , | • | | | 12 | -12 | | | |
| TotalEnvironmental Protection Agency | 635 | | | 4,645 | | 4,587 | 3,551 | | 3,2 |
| Executive Office of the President: | | | | | | | | | |
| The White House | 4 | | 4 | 28 | | 28 | 28 | | : |
| Office of Management and Budget | 8 | | 8 | 47 | | 47 | 44 | | |
| Unanticipated Needs | 2 | | 2 | 10 | | 10 | 6 | | |
| Other | 19 | | 19 | 111 | | 111 | 117 | | 1 |
| Proprietary Receipts from the Public | | (**) | (**) | | (**) | (**) | | | (, |
| Intrabudgetary Transactions | (**) | | (**) | (**) | | (**) | (**) | | (' |
| TotalExecutive Office of the President | 34 | (**) | 33 | 197 | (**) | 196 | 195 | (**) | 19 |
| General Services Administration: | 0.5 | | 0.5 | 400 | | 400 | 004 | | 0.1 |
| Real Property Activities | -95 | | -95 | -468 | | -468 | -304 | | -30 |
| Supply and Technology Activities General Activities | 177 20 | | 177 20 | 26 131 | | 26 131 | -231 119 | | -20 1 |
| Proprietary Receipts from the Public | | 40 | | | 00 | -86 | | F.4 | |
| Intrabudgetary Transactions | | | 10 | -7 | | -7 | (**) | | (, |
| TotalGeneral Services Administration | 103 | | | -319 | | -404 | -416 | | |
| International Assistance Programs: | | | | | | | | | |
| Millennium Challenge Corporation | 54 | | 54 | 351 | | 351 | 349 | | 34 |
| International Security Assistance: | | | | | | | | | |
| Foreign Military Financing Program | 293 | | 293 | 3,949 | | 3,949 | 4,568 | | 4,50 |
| Economic Support Fund | 841 | | 841 | 3,248 | | 3,248 | 2,907 | | 2,90 |
| Other | 85 | (**) | 85 | 460 | | 451 | 460 | | |
| TotalInternational Security Assistance | 1,219 | (**) | 1,219 | 7,657 | 9 | 7,648 | 7,935 | 15 | 7,92 |
| Multilateral Assistance: | | | | | | | | | |
| Contribution to the International Development | | | | | | | | | |
| Association | 1,197 | | 1,197 | 1,197 | | 1,197 | 1,288 | | 1,28 |
| Other | 793 | | 793 | 1,124 | | 1,124 | 1,691 | | |
| TotalMultilateral Assistance | 1,990 | | 1,990 | 2,321 | | 2,321 | 2,979 | | 2,9 |

| Classification | | This Month | | Current Fiscal Year to Date | | | Prior Fiscal Year to Date | | |
|---|------------------|------------------------|---------------|-----------------------------|------------------------|--------------|---------------------------|------------------------|------------------|
| Classification | Gross Outlays | Applicable Receipts | Outlays | Gross Outlays | Applicable Receipts | Outlays | Gross Outlays | Applicable Receipts | Outlays |
| nternational Assistance Programs: - Continued | • | | | | | | | | |
| Development Assistance Program | 262 | 2 | 262 | 1,286 | | 1,286 | 1,240 | | 1,2 |
| Assistance for Europe, Eurasia and Central Asia | 2 | | 2 | 22 | | 22 | 90 | | |
| International Disaster Assistance | 133 | 3 | 133 | 1,126 | | 1,126 | 1,263 | | 1,2 |
| Operating Expenses | 214 | | 214 | 665 | | 665 | 576 | | 5 |
| Other | 102 | | 101 | -357 | | -358 | -113 | _ | -1 |
| Proprietary Receipts from the Public | | | (**) | | | -2 | | | |
| Intrabudgetary Transactions TotalAgency for International Development | 713 | | 712 | 2,743 | | 2,741 | 3,057 | | 3,0 |
| | 710 | ' ' | 112 | 2,140 | <u> </u> | 2,141 | 3,007 | | 3,0 |
| Overseas Private Investment Corporation: Overseas Private Investment Corporation Accounts | 400 |) 1 | 399 | 440 | 76 | 364 | 43 | 96 | - |
| Proprietary Receipts from the Public | | 407 | -407 | | 400 | -466 | | | - |
| TotalOverseas Private Investment Corporation | 400 | | -8 | 440 | | -102 | 43 | | -1: |
| Peace Corps | 39 | | 39 | 205 | | 203 | 189 | | |
| International Monetary Programs | -150 | | -150 | 28 | | 28 | 959 | | 9 |
| Military Sales Program: | | | | | | | | | |
| Foreign Military Sales Trust Fund | 2,694 | | 2,694 | 15,018 | | 15,018 | 12,813 | | 12,8 |
| Other | 11 | | 11 | 26 | 160 | -134 | 39 | 27 | |
| Proprietary Receipts from the Public | | | -3,021 | | | -16,825 | | | -12,8 |
| Other | 10 |) (**) | 10 | 53 | (**) | 53 | 57 | 1 | |
| TotalInternational Assistance Programs | 6,980 | 3,429 | 3,551 | 28,843 | 17,540 | 11,303 | 28,420 | 13,090 | 15,3 |
| National Aeronautics and Space Administration: | | | | | | | | | |
| Science | 412 | | 412 | 2,526 | | 2,526 | 2,503 | | 2,5 |
| Aeronautics | 48 | | 48 | 294 | | 294 | 278 | | 2 |
| Exploration | -135 | | -135 | 2,195 | | 2,195 | 2,509 | | 2,50 |
| Cross Agency Support | 254 | | 254 | 1,348 | | 1,348 | 1,381 | | 1,38 |
| Space Operations Other | 831 69 | , | 831 69 | 2,369 572 | | 2,369 572 | 1,840 593 | | 1,8 ₋ |
| Proprietary Receipts from the Public | | (**) | (**) | | 0 | -3 | | | 3: |
| Intrabudgetary Transactions | (**) | | (**) | (**) | | (**) | -1 | | |
| TotalNational Aeronautics and Space Administration | 1,478 | | 1,478 | 9,303 | | 9,300 | 9,102 | | |
| National Science Foundation: | | | • | | | • | | | • |
| Research and Related Activities | 436 | ···· | 436 | 2,507 | | 2,507 | 2,340 | | 2,34 |
| Education and Human Resources | 77 | | 77 | 421 | | 421 | 381 | | 38 |
| Other | 44 | | 44 | 274 | | 274 | 265 | | 20 |
| Proprietary Receipts from the Public | | . 5 | -5 | | 16 | -16 | | . 16 | - |
| TotalNational Science Foundation | 557 | 5 | 552 | 3,202 | 16 | 3,187 | 2,987 | 16 | 2,97 |
| Office of Personnel Management: | | | | | | | | | |
| Government Payment for Annuitants, Employees Health and | | | | | | | | | |
| Life Insurance Benefits | 1,016 | | 1,016 | 5,941 | | 5,941 | 5,787 | | 5,78 |
| Civil Service Retirement and Disability Fund | 6,836 | | 6,836 | 41,362 | | 41,362 | 40,642 | | 40,64 |
| Employees Life Insurance Fund | 300 | | 26 | 1,441 | | -596 | 1,342 | | -24 |
| Employees and Retired Employees Health Benefits Fund Other | 4,327 -74 | | -41 -74 | 24,839 -141 | | -298 -141 | 23,850 88 | | 2 |
| Proprietary Receipts from the Public | -74 | | -74 | -141 | _ | -141 | | | |
| Intrabudgetary Transactions: | | | ' | | | 3 | | . т | |
| Postal Service Contributions | | | | -751 | | -751 | -765 | | -70 |
| Civil Service Retirement and Disability Fund: | | | | | | | | | |
| Other | -4 | | -4 | -22 | | -22 | -23 | | -2 |
| TotalOffice of Personnel Management | 12,401 | 4,643 | 7,758 | 72,669 | 27,177 | 45,492 | 70,921 | 25,235 | 45,68 |
| Small Business Administration: | | | | | | | | | |
| Salaries and Expenses | 47 | | 47 | -40 | | -40 | -54 | (**) | -{ |
| Business Loans Program | 265 | . , | 265 | 433 | | 432 | | | |
| Disaster Loans Program | 13 | . , | 13 | 217 | , , | 216 | 243 | . , | 24 |
| Other | 26 | | 24 | 105 | 4.050 | 96 | | 4 000 | |
| Proprietary Receipts from the Public | | | -1,652 | | | -1,652 | | | -1,8 |
| Intrabudgetary Transactions Total Small Rusiness Administration | 253 | | 1 -1 202 | 717 | | -046 | | | 4.0 |
| TotalSmall Business Administration | 352 | 1,655 | -1,303 | 717 | 1,662 | -946 | 673 | 1,881 | -1,20 |
| Social Security Administration: | | | 2. | 44.400 | | 44.400 | 44.000 | | |
| Payments to Social Security Trust Funds Supplemental Security Income Program | 4 040 | | 4 040 | 14,402 | | 14,402 | 14,030 | | 14,0 |
| Supplemental Security Income Program | 4,940 |) | 4,940 | 29,374 | | 29,374 | 29,164 | | 29,1 |
| Federal Old-Age and Survivors Insurance Trust Fund | | | | | | | | | |
| (Off-Budget): Benefit Payments | 63,347 | , | 62 247 | 377,787 | | 377,787 | 362,321 | | 363.3 |
| Administrative Expenses | 258 | , | 63,347 258 | 1,741 | | 1,741 | 362,321 1,777 | | 362,3 1,7 |
| TotalFederal Old-Age and Survivors Insurance Trust | | | 230 | 1,741 | | 1,741 | 1,777 | ••••• | 1,7 |
| Fund (Off-Budget) | 63,605 | ; | 63,605 | 379,528 | | 379,528 | 364,098 | | 364,0 |
| · · · (- · · = o - ·) | 30,000 | | | 3.3,020 | | 3. 0,020 | 331,000 | | 231,0 |

| Classification | | This Month | | | Fiscal Year | to Date | Prior Fiscal Year to Date | | |
|--|------------------|------------------------|-----------|------------------|------------------------|-------------|---------------------------|------------------------|---------|
| Classification | Gross Outlays | Applicable Receipts | Outlays | Gross Outlays | Applicable Receipts | Outlays | Gross Outlays | Applicable Receipts | Outlays |
| ocial Security Administration: - Continued | | | | | | | | | |
| Federal Disability Insurance Trust Fund (Off-Budget): | | | | | | | | | |
| Benefit Payments | 11,858 | 3 | 11,858 | 71,404 | | 71,404 | 70,973 | 3 | 70, |
| Administrative Expenses | 249 | | 249 | 1,350 | | 1,350 | 1,410 |) | 1, |
| TotalFederal Disability Insurance Trust Fund | | | | | | | | | |
| (Off-Budget) | 12,106 | | 12,106 | 72,754 | | 72,754 | 72,382 | 2 | 72, |
| Other | (**) |) | (**) | 82 | | 82 | 123 | 3 | |
| Proprietary Receipts from the Public: | | | | | | | | | |
| On-Budget | | . 223 | -223 | | 1,209 | -1,209 | | . 1,173 | -1, |
| Off-Budget | | . 17 | -17 | | . 40 | -40 | | . 44 | |
| Intrabudgetary Transactions: | | | | | | | | | |
| Off-Budget ² | -84 | | -84 | -14,401 | | -14,401 | -14,028 | 3 | -14, |
| TotalSocial Security Administration | 80,652 | 240 | 80,412 | 481,739 | 1,248 | 480,490 | 465,769 | 1,217 | 464, |
| ndependent Agencies: | | | | | | | | | |
| Broadcasting Board of Governors | 64 | (**) | 64 | 368 | (**) | 368 | 355 | 5 -1 | ; |
| Bureau of Consumer Financial Protection | 50 | | 50 | 327 | | 327 | 254 | | |
| Corporation for National and Community Service | 74 | | 74 | 474 | | 473 | 487 | | |
| Corporation for Public Broadcasting | | | | 484 | | 484 | 445 | | |
| District of Columbia: | | | | | | | | | |
| Courts | 24 | · (**) | 24 | 142 | (**) | 142 | 140 |) | |
| General and Special Payments | 47 | | 47 | 360 | | 331 | 339 | 16 | |
| Equal Employment Opportunity Commission | 28 | 3 (**) | 27 | 185 | 5 1 | 184 | 184 | 1 | |
| Export-Import Bank of the United States | 249 | | -1,263 | 32 | 1,703 | -1,672 | -259 | 254 | - |
| Federal Communications Commission: | | | | | | | | | |
| Universal Service Fund | 824 | | 824 | 4,868 | | 4,868 | 4,353 | 3 | 4. |
| Spectrum Auction Program Account | (**) |) | (**) | (**) | | (**) | (**) |) | |
| Other | 39 | | 37 | 109 | | 94 | | | |
| Federal Deposit Insurance Corporation: | | | | | | | | | |
| Deposit Insurance Fund | -3,736 | ···· | -3,736 | -6,380 | | -6,380 | -4,449 |) | -4, |
| FSLIC Resolution Fund | (**) | | (**) | 516 | | 515 | | | ., |
| TotalFederal Deposit Insurance Corporation | -3,736 | | -3,736 | -5,864 | | -5,865 | -4,448 | | -4, |
| Federal Drug Control Programs | 17 | | 17 | 114 | | 114 | | | -, |
| Federal Housing Finance Agency | 23 | | 23 | | | 124 | | | |
| Institute of Museum and Library Services | 16 | | 16 | | | 106 | | | |
| | 32 | | 32 | | | 225 | 239 | | |
| Intelligence Community Management Account Legal Services Corporation | 33 | | 33 | 155 | | 155 | 180 | | |
| National Archives and Records Administration | 28 | | 27 | 211 | | 201 | 193 | | |
| National Credit Union Administration | 26 | | -92 | | | -944 | 167 | | - |
| National Endowment for the Arts | 15 | | -92 15 | 75 | | -944 74 | | | |
| | | 11 | | | | | | | |
| National Endowment for the Humanities National Labor Relations Board | 12 21 | | 12 21 | 65 137 | | 65 137 | 69 134 | | |
| Nuclear Regulatory Commission | 82 | | 71 | 494 | | 49 | | | |
| Postal Service: | 02 | . 11 | 71 | 434 | 443 | 43 | 310 | 407 | |
| | | | | | | | | | |
| Off-Budget: | E 270 | 6144 | 771 | 46 260 | 16 512 | -175 | 20 600 | 11.005 | 1 |
| Public Enterprise Funds Other | 5,370 | | -774 | 46,368 264 | | -175 264 | 39,689 259 | | -1, |
| Other | ••••• | | | 264 | | 96 | | ` | |
| | | | | 90 | | 90 | 100 |) | |
| Railroad Retirement Board: | _ | | | | | ,- | | | |
| Federal Windfall Subsidy | (**) | | 3 | 15 | | 15 | | | |
| Federal Payments to the Railroad Retirement Accounts | (**) |) | (**) | 412 | | 412 | 395 | | |
| Railroad Unemployment Insurance Trust Fund: | 4 | | 4.4 | 70 | | 70 | | | |
| Benefit Payments | 14 | | 14 | 72 | | 72 | | | |
| Transfer To Administrative Funds | 1 | | 1 | 8 | | 8 | 5 | ····· | |
| Rail Industry Pension Fund: | | | | | | | | | |
| Benefit Payments | 436 | | 436 | 2,597 | | 2,597 | 2,545 | | 2 |
| OASDI Certifications | (**) | | (**) | -3 | | -3 | | | |
| Transfer to Administrative Funds | 6 | | 6 | 34 | | 34 | | | |
| Other | (**) |) | (**) | (**) | | (**) | -1 | | |
| National Railroad Retirement Investment Trust: | | | | | | | | | |
| Administrative Expenses | 3 | 3 | 3 | 36 | | 36 | 30 |) | |
| Transfers to the Railroad Retirement Trust Funds from | | | | | | | | | |
| the National Railroad Retirement Investment Trust | 187 | ······ | 187 | 645 | | 645 | 648 | 3 | |
| Railroad Social Security Equivalent Benefit Account: | | | | | | | | | |

18

Railroad Social Security Equivalent Benefit Account:

| [\$ millions] This Month Current Fiscal Year to Date Prior Fiscal Year to Date | | | | | | | | | | |
|--|------------------|------------------------|------------|------------------|------------------------|---------|------------------|------------------------|------------------|--|
| Classification | Gross Outlays | Applicable Receipts | Outlays | Gross Outlays | Applicable Receipts | Outlays | Gross Outlays | Applicable Receipts | Outlays | |
| Independent Agencies: - Continued | | | | | | | | | | |
| Benefit Payments | 591 | | 591 | 3,538 | | | | | 3,505 | |
| Transfer To Administrative Funds | 2 | | 2 | | | | | | 11 | |
| Other Proprietary Possints from the Public | 2 | 70 | 2 78 | | .=. | | | | 12 -242 | |
| Proprietary Receipts from the Public Intrabudgetary Transactions: | | /0 | 70 | | 970 | 970 | | . 242 | -242 | |
| Other | -187 | | -187 | -1,057 | | -1,057 | -1,043 | 3 | -1,043 | |
| TotalRailroad Retirement Board | 1,057 | | 1,135 | | | | | | | |
| Securities and Exchange Commission | -335 | | -335 | | | 371 | 201 | | 201 | |
| Smithsonian Institution | 85 | ٠, | 85 | | ` ' | 484 | | . , | 472 | |
| Tennessee Valley Authority | 4,193 | ٠, | -19 | | , , | | | ` ' | 165 | |
| Other | 571 | 16 | 555 | 1,780 | 386 | 1,394 | 1,692 | 2 354 | 1,338 | |
| TotalIndependent Agencies | 8,910 | 11,941 | -3,031 | 80,950 | 70,959 | 9,992 | 74,193 | 64,560 | 9,633 | |
| Undistributed Offsetting Receipts: | | - | | | | | | | | |
| Other Interest | | | | | . (**) | (**) | | . (**) | (**) | |
| Employer Share, Employee Retirement: | - | | | | | | | | | |
| Department of Health and Human Services: | | | | | | | | | | |
| Federal Hospital Insurance Trust Fund: | | | | | | | | | | |
| Federal Employer Contributions | -296 | | -296 | -1,761 | | -1,761 | -1,713 | 3 | -1,713 | |
| Postal Service Employer Contributions | -55 | | -55 | -324 | | -324 | -307 | 7 | -307 | |
| Department of State: | | | | | | | | | | |
| Foreign Service Retirement and Disability Fund | -38 | | -38 | -182 | | -182 | -166 | 3 | -166 | |
| Other Defense Civil Programs: | | | | | | | | | | |
| Military Retirement Fund | -1,669 | | -1,669 | -16,407 | | -16,407 | -15,972 | 2 | -15,972 | |
| Department of Defense Medicare-Eligible Retiree Health | | | | 0.005 | | 0.005 | 7.000 | , | 7 000 | |
| Care Fund Office of Percennel Management: | | • ••••• | | -6,825 | ٠ | -6,825 | -7,229 | J | -7,229 | |
| Office of Personnel Management: Civil Service Retirement and Disability Fund | -2,523 | | -2,523 | -14,679 | \ \ | -14,679 | -13,629 |) | -13,629 | |
| Social Security Administration: | -2,323 | · | -2,020 | -14,073 | | -14,073 | -10,023 | | -15,029 | |
| Federal Old-Age and Survivors Insurance Trust Fund: | | | | | | | | | | |
| Federal Employer Contributions | -1,176 | i | -1,176 | -6,648 | | -6,648 | -6,600 |) | -6,600 | |
| Federal Disability Insurance Trust Fund: | • | | | | | | | | | |
| Federal Employer Contributions | -277 | | -277 | -1,358 | | -1,358 | -1,121 | l | -1,121 | |
| Other | (**) | | (**) | -2 | · | -2 | -2 | 2 | -2 | |
| TotalEmployer Share, Employee Retirement | -6,033 | | -6,033 | -48,186 | | -48,186 | -46,739 | | -46,739 | |
| Interest Received by Trust Funds: | | | | | | | | | | |
| Judicial Branch: | | | | | | | | | | |
| Judicial Survivors Annuity Fund | 2 | ! | 2 | 5 | | 5 | 11 | l | 11 | |
| Department of Health and Human Services: | 47 | | 47 | 0.070 | | 0.070 | 4.000 | , | 4.000 | |
| Federal Hospital Insurance Trust Fund Federal Supplementary Medical Insurance Trust Fund | -17 -14 | | -17 -14 | -3,978 -963 | | 000 | | | -4,368 -1,364 | |
| Department of Homeland Security: | -14 | | -14 | -903 | | -903 | -1,302 | ! | -1,304 | |
| Oil Spill Liability Trust Fund | -2 | ····· | -2 | -20 | | -20 | -17 | 7 | -17 | |
| Other | -1 | | -1 | | | _ | | | -3 | |
| Department of Labor: | | | • | | | | ` | , ,,,,,, | | |
| Unemployment Trust Fund | -10 | | -10 | -509 | | -509 | -424 | 1 | -424 | |
| Department of State: | | | | | | | | | | |
| Foreign Service Retirement and Disability Fund | (**) | | (**) | -297 | | -297 | -314 | 1 | -314 | |
| Department of Transportation: | | | | | | | | | | |
| Airport and Airway Trust Fund | -6 | | -6 | -132 | · | -132 | -133 | 3 | -133 | |
| Department of Veterans Affairs: | | | | | | | | | | |
| National Service Life Insurance Fund | -1 | | -1 | | | | | | -120 | |
| United States Government Life Insurance Fund | (**) | | (**) | | | ` 10 | | ` | (**) | |
| Corps of Engineers Other Defense Civil Programs: | -2 | | -2 | -43 | | -43 | -46 | ······ | -46 | |
| Military Retirement Fund | -684 | | -684 | 1,032 |) | 1,032 | 13,657 | 7 | 13,657 | |
| Educational Benefits Fund | -004 -1 | | -004 | | | ٥٦ | | | -19 | |
| Armed Forces Retirement Home | (**) | | (**) | -1 | | | | | -1 | |
| Environmental Protection Agency | -1 | | -1 | | | 00 | | | -16 | |
| Office of Personnel Management: | | | | | | | | | | |
| Civil Service Retirement and Disability Fund | -16 | | -16 | -14,246 | · | -14,246 | -14,818 | 3 | -14,818 | |
| Social Security Administration: | | | | | | | | | | |
| Federal Old-Age and Survivors Insurance Trust Fund | -34 | | -34 | | | -44,587 | -46,575 | | -46,575 | |
| Federal Disability Insurance Trust Fund | -5 | | -5 | -848 | | -848 | -1,509 |) | -1,509 | |
| Independent Agencies: | | | | | | | | _ | | |
| Railroad Retirement Board | -8 | | -8 | | | 0 | | | -35 | |
| Other | (**) | | (**) | -8 | | -8 | -8 | 3 | -8 | |

Table 5. Outlays of the U.S. Government, March 2016 and Other Periods - Continued

| , | | [\$ millio | ns] | | | | | | |
|--|------------------|------------------------|----------|------------------|------------------------|-----------|------------------|------------------------|-----------|
| | | This Month | | Current | Fiscal Year | to Date | Prior F | iscal Year to | Date |
| Classification | Gross Outlays | Applicable Receipts | Outlays | Gross Outlays | Applicable Receipts | Outlays | Gross Outlays | Applicable Receipts | Outlays |
| Undistributed Offsetting Receipts: - Continued | | | | | | | | | |
| Other | -24 | | -24 | -91 | | -91 | -31 | | -31 |
| TotalInterest Received by Trust Funds | -824 | | -824 | -64,860 | | -64,860 | -56,134 | | -56,134 |
| Rents and Royalties on the Outer Continental Shelf Lands | | 152 | -152 | | 1,150 | -1,150 | | 2,271 | -2,271 |
| TotalUndistributed Offsetting Receipts | -6,857 | 152 | -7,009 | -113,046 | 1,150 | -114,196 | -102,873 | 2,271 | -105,144 |
| Total Outlays | 380,156 | 44,266 | 335,891 | 2,150,569 | 213,307 | 1,937,262 | 2,059,467 | 200,186 | 1,859,280 |
| Total On-Budget | 300,651 | 38,105 | 262,546 | 1,719,497 | 166,724 | 1,552,774 | 1,652,873 | 159,057 | 1,493,816 |
| Total Off-Budget | 79,505 | 6,161 | 73,345 | 431,071 | 46,583 | 384,488 | 406,594 | 41,129 | 365,465 |
| Total Surplus (+) or Deficit (-) | | | -108,043 | | | -461,044 | | | -439,480 |
| Total On-Budget | | | -107,912 | | | -459,250 | | | -445,896 |

MEMORANDUM

-131

Receipts Offset Against Outlays (In Millions)

| | Current Fiscal Year to Date | Comparable Period Prior Fiscal Year |
|---------------------------------------|-----------------------------------|---|
| Proprietary Receipts | 93,678 | 90,764 |
| Intrabudgetary Transactions | 452,070 | 333,527 |
| Governmental Receipts | 5,755 | 5,609 |
| Total Receipts Offset Against Outlays | 551,504 | 429,899 |

¹ Outlays were decreased by \$4 million due to additional reporting by the Department of the Treasury for February 2016.

Total Off-Budget

checks.

Note: Details may not add to totals due to rounding.

-1,793

+6,415

... No Transactions

² Includes FICA and SECA tax credits, non-contributory military service credits, special benefits for the aged and credit for the unnegotiated OASI benefit

^(**) Less than absolute value of \$500,000

Table 6. Means of Financing the Deficit or Disposition of Surplus by the U.S. Government, March 2016 and Other Periods
[\$ millions]

| Assets and Liabilities Directly Related to | (-) denote | let Transactions es net reduction of ty or asset accour | | | count Balances rrent Fiscal Year | |
|--|------------|---|------------|------------------|-------------------------------------|------------------|
| Budget Off-Budget Activity | This Month | Fiscal Year | | Beginniı | | Close of |
| | | This Year | Prior Year | This Year | This Month | This Month |
| Liability Accounts: | | | | | | |
| Borrowing from the Public: | | | | | | |
| Treasury Securities, Issued Under General Financing Authorities: | | | | | | |
| Debt Held by the Public | 139,688 | 801,030 | 305,428 | 13,123,847 | 13,785,188 | 13,924,877 |
| Intragovernmental Holdings | -205 | 313,291 | 22,557 | 5,026,770 | 5,340,266 | 5,340,061 |
| Total Treasury Securities Outstanding | 139,484 | 1,114,321 | 327,985 | 18,150,618 | 19,125,455 | 19,264,939 |
| Plus Premium on Treasury Securities | 40 | -1,138 | 1,261 | 33,809 | 32,631 | 32,671 |
| Less Discount on Treasury Securities | 987 | 3,516 | -910 | 90,661 | 93,190 | 94,177 |
| Total Treasury Securities Net of Premium and Discount | 138,536 | 1,109,667 | 330,156 | 18,093,765 | 19,064,896 | 19,203,432 |
| Agency Securities, Issued Under Special Financing Authorities (See Schedule B; for Other Agency Borrowing, See Schedule C) | 12 | 353 | 284 | 24,091 | 24,432 | 24,444 |
| Total Federal Securities | 138,548 | 1,110,020 | 330,440 | 18,117,856 | 19,089,328 | 19,227,876 |
| Deduct: | | | | | | |
| Federal Securities Held as Investments of Government Accounts (See Schedule D) | -245 | 308,315 | 22,613 | 5,026,867 | 5,335,427 | 5,335,182 |
| Less Discount on Federal Securities Held as Investments of | | | | | | |
| Government Accounts | -95 | 1,505 | -555 | 25,603 | 27,203 | 27,109 |
| Net Federal Securities Held as Investments of Government | | | | | | |
| Accounts | -150 | 306,810 | 23,169 | 5,001,263 | 5,308,224 | 5,308,073 |
| Total Borrowing from the Public | 138,698 | 803,209 | 307,271 | 13,116,593 | 13,781,104 | 13,919,802 |
| Accrued Interest Payable to the Public | 13,440 | 1,665 | 570 | 55,742 | 43,967 | 57,407 |
| Allocations of Special Drawing Rights | 972 | 179 | -3,641 | 49,574 | 48,782 | 49,753 |
| Deposit Funds | 1,232 | -200,790 | 105,975 | 228,549 | 26,527 | 27,759 |
| Miscellaneous Liability Accounts (Includes Checks Outstanding Etc.) | -523 | 4,910 | 3,815 | 8,179 | 13,612 | 13,089 |
| Total Liability Accounts | 153,819 | 609,174 | 413,990 | 13,458,637 | 13,913,992 | 14,067,811 |
| Asset Accounts (Deduct) | | | | | | |
| Cash and Monetary Assets: | | | | | | |
| U.S. Treasury Operating Cash: | | | | | | |
| Federal Reserve Account ¹ | 41,476 | 115,119 | -58,218 | 198,716 | 272,359 | 313,835 |
| Balance | 41,476 | 115,119 | -58,218 | 198,716 | 272,359 | 313,835 |
| Special Drawing Rights: | | | | | | |
| Total Holdings | 986 | 186 | -3,690 | 50,332 | 49,532 | 50,518 |
| SDR Certificates Issued to Federal Reserve Banks | 986 | 186 | 2.600 | -5,200 45,132 | -5,200 44,332 | -5,200 |
| Balance | 900 | 100 | -3,690 | 45,132 | 44,332 | 45,318 |
| Reserve Position on the U.S. Quota in the IMF: | | | | | | |
| U.S. Subscription to International Monetary Fund: | | E7 20E | /**\ | E4 404 | 444 600 | 444 620 |
| Direct Quota Payments Maintenance of Value Adjustments | 2,283 | 57,205 590 | -4,343 | 54,424 4,705 | 111,629 3,012 | 111,629 5,295 |
| Letter of Credit Issued to IMF | 179 | -58,631 | -4,343 | -49.715 | -108,525 | -108,346 |
| Dollar Deposits with the IMF | -16 | -146 | 19 | -167 | -297 | -313 |
| Receivable/Payable (-) for Interim Maintenance of Value | | | .0 | | 20. | 0.0 |
| Adjustments | -2,133 | -618 | 3,384 | 93 | 1,608 | -525 |
| Balance | 313 | -1,600 | -4,653 | 9,340 | 7,428 | 7,740 |
| Loans to International Monetary Fund | -193 | -1,485 | -3,050 | 11,169 | 9,878 | 9,684 |
| Other Cash and Monetary Assets | 166 | 265 | -162 | | 25,875 | 26,041 |
| Total Cash and Monetary Assets | 42,748 | 112,486 | -69,772 | 290,133 | 359,871 | 402,619 |
| Non-Federal Securities of the National Railroad Retirement | | , | , | | | - , |
| Investment Trust | -240 | -1,465 | -325 | 23,976 | 22,751 | 22,511 |
| Net Activity, Guaranteed Loan Financing (See Schedule E) | 1,307 | 2,351 | 3,991 | 11,212 | 12,256 | 13,563 |
| Net Activity, Direct Loan Financing (See Schedule E) | 1,743 | 34,014 | 41,156 | 1,140,277 | 1,172,549 | 1,174,291 |
| Miscellaneous Asset Accounts | 219 | -731 | -541 | 331 | -619 | -400 |
| Total Asset Accounts | 45,776 | 146,655 | -25,490 | 1,465,929 | 1,566,808 | 1,612,584 |
| Excess of Liabilities (+) or Assets (-) | 108,043 | 462,518 | 439,480 | 11,992,708 | 12,347,184 | 12,455,227 |
| Transactions Not Applied to Current Year's Surplus or Deficit (See | | 702,010 | 100,100 | ,552,7 56 | ,5-,,154 | . =, =00,221 |
| Schedule A for Details) | | -1,475 | (**) | | -1,475 | -1,475 |
| Total Budget and Off-Budget Federal Entities (Financing of Deficit (+) or Disposition of Surplus (-)) | 108,043 | 461,044 | 439,480 | 11,992,708 | 12,345,709 | 12,453,752 |

¹ Major sources of information used to determine Treasury's operating cash balance include Federal Reserve Banks, Treasury Regional Finance Centers, Internal Revenue Service Centers, various electronic systems, and information on the Public Debt. Information is presented on a modified cash basis. Deposits are

 $\ensuremath{\mathsf{reflected}}$ as received and withdrawals are $\ensuremath{\mathsf{reflected}}$ as processed.

Note: Details may not add to totals due to rounding.

^{...} No Transactions

^(**) Less than absolute value of \$500,000

Table 6. Schedule A-Analysis of Change in Excess of Liabilities of the U.S. Government, March 2016 and Other Periods
[\$ millions]

| Classification | This Month | Fiscal Yea | r to Date |
|--|------------|------------|------------|
| Ciassification | THIS MOHUI | This Year | Prior Year |
| Excess of Liabilities Beginning of Period: | | | |
| Based on Composition of Unified Budget in Preceding Period | 12,347,187 | 11,992,531 | 11,554,591 |
| Adjustments During Current Fiscal Year for Changes in Composition of Unified Budget: | | | |
| Revisions by Federal Agencies to the Prior Budget Results | -3 | 177 | 8 |
| Excess of Liabilities Beginning of Period (Current Basis) | 12,347,184 | 11,992,708 | 11,554,600 |
| Budget Surplus (-) or Deficit: | | | |
| Based on Composition of Unified Budget in Prior Fiscal Year | 108,043 | 461,044 | 439,480 |
| Total Surplus (-) or Deficit (Table 2) | 108,043 | 461,044 | 439,480 |
| Total-On-Budget (Table 2) | 107,912 | 459,250 | 445,896 |
| Total-Off-Budget (Table 2) | 131 | 1,793 | -6,415 |
| Transactions Not Applied to Current Year's Surplus or Deficit: | | | |
| Premium/Discount on Buyback of U.S. Treasury Securities | | | (**) |
| Reclassification of Aged Unreconciled Accounts | | 632 | (**) |
| Other | | 843 | |
| Total-Transactions Not Applied to Current Year's Surplus or Deficit | | 1,475 | (**) |
| | | | |

... No Transactions

Table 6. Schedule B-Securities Issued by Federal Agencies Under Special Financing Authorities, March 2016 and Other Periods

| | [\$ milli | onsj | | | | |
|----------------|------------|---|------------|-----------|--|------------|
| Classification | (-) de | Net Transactions notes net reduction liability accounts | | | Account Balances Current Fiscal Yea | |
| Ciassification | This Month | Fiscal Yea | ar to Date | Begini | ning of | Close of |
| | THIS MICHT | This Year | Prior Year | This Year | This Month | This Month |

Agency Securities, Issued Under Special Financing Authorities:

| 3, | | | | | | |
|---|----|-----|-----|--------|--------|--------|
| Obligations Guaranteed by the United States, Issued By: | | | | | | |
| Department of Housing and Urban Development: | | | | | | |
| Federal Housing Administration | | | | 19 | 19 | 19 |
| Obligations Not Guaranteed by the United States, Issued By: | | | | | | |
| Legislative Branch: | | | | | | |
| Architect of the Capitol | 1 | -4 | -4 | 98 | 93 | 94 |
| Independent Agencies: | | | | | | |
| Federal Communications Commission | | | | (**) | (**) | (**) |
| National Archives and Records Administration | | -10 | -10 | 97 | 86 | 86 |
| Tennessee Valley Authority | 11 | 367 | 297 | 23,878 | 24,234 | 24,246 |
| Total Agency Securities | 12 | 353 | 284 | 24,091 | 24,432 | 24,444 |

Note: Details may not add to totals due to rounding.

... No Transactions

^(**) Less than absolute value of \$500,000

^(**) Less than absolute value of \$500,000

Table 6. Schedule C (Memorandum)-Federal Agency Borrowing Financed Through the Issue of Treasury Securities, March 2016 and Other Periods

[\$ millions]

| | | Transactions | | Account Balances Current Fiscal Year | | | | |
|--|------------|--------------|------------|---|------------|------------|--|--|
| Classification | This Month | Fiscal Year | | Beginn | | Close of | | |
| | This Worth | This Year | Prior Year | This Year | This Month | This Month | | |
| Borrowing from the US Treasury: | | | | | | | | |
| Department of Agriculture: | | | | | | | | |
| Farm Service Agency: | | | | | | | | |
| Commodity Credit Corporation | 2,154 | 14,727 | -3,654 | 7,917 | 20,490 | 22,64 | | |
| Agricultural Credit Insurance Fund | -1,391 | -632 | 944 | 10,379 | 11,137 | 9,7 | | |
| Farm Storage Facility Loans | -59 | 56 | 21 | 960 | 1,075 | 1,0 | | |
| Emergency Boll Weevil Loan Fund | | | | 5 | 5 | | | |
| Rural Housing Service: | | | | | | | | |
| Rural Housing Insurance | -52 | 349 | 444 | 16,382 | 16,784 | 16,73 | | |
| Rural Community Facility Loans Fund | -785 | -77 | 470 | 6,397 | 7,106 | 6,3 | | |
| Multifamily Housing Revitalization Loan Account | -28 | -6 | 25 | 278 | 300 | 2 | | |
| Rural Business - Cooperative Service: | | | | | | | | |
| Rural Business and Industry Loans | -37 | -37 | | 70 | 70 | : | | |
| Rural Development Loan Fund | -30 | -26 | 7 | 317 | 322 | 29 | | |
| Rural Economic Development Loan Fund | -42 | -26 | 24 | 210 | 226 | 18 | | |
| Renewable Energy Guaranteed Loan Account | (**) | (**) | | (**) | (**) | (* | | |
| Rural Microenterprise Investment Loans | -3 | -2 | 3 | 29 | 30 | | | |
| Rural Utilities Service: | | | | | | | | |
| Rural Water and Waste Disposal Fund | -899 | -536 | 399 | 12,720 | 13,082 | 12,1 | | |
| Rural Electrification and Telecommunications Fund | -2,832 | -2,681 | 228 | 12,092 | 12,243 | 9,4 | | |
| Rural Telephone Bank | -35 | -35 | | 248 | 248 | 2 | | |
| Distance Learning and Telemedicine Program | -254 | -251 | 69 | 1,201 | 1,204 | 9 | | |
| Foreign Agricultural Service | | | | 688 | 688 | 68 | | |
| Department of Commerce: | | | | | | | | |
| National Oceanic and Atmospheric Administration: | | | | = | = | _ | | |
| Fisheries Finance | | 33 | 73 | 505 | 538 | 5 | | |
| State and Local Implementation Fund | | | 4 | | | | | |
| Department of DefenseMilitary Programs: | | 0.5 | 20 | 4 507 | 4 557 | 4 = 4 | | |
| Family Housing Improvement Loans | 36 | 85 | 60 | 1,507 | 1,557 | 1,5 | | |
| Department of Education: | | | /++\ | | | | | |
| College Housing and Academic Facilities Loans | | | (**) | 29 | 29 | | | |
| Federal Direct Student Loans | 19,615 | 92,923 | 83,086 | 943,636 | 1,016,944 | 1,036,50 | | |
| Teach Grant Loans | | 51 | 43 | 646 | 697 | 6 | | |
| Temporary Student Loan Purchase Authority | | -469 | -266 | 62,809 | 62,340 | 62,34 | | |
| Federal Family Education Loans | | | | 43,254 | 43,254 | 43,2 | | |
| Department of Energy: | 40 | 224 | 270 | 4.640 | 4.005 | 4.00 | | |
| Bonneville Power Administration Fund | 18 | 234 | 370 | 4,649 | 4,865 | 4,8 | | |
| Western Area Power Administration - Recovery Act | | | 5 | 97 30 | 97 | | | |
| Advanced Technology Vehicles Manufacturing Loans | | | | | 30 | ; | | |
| Title 17 Innovative Technology Loans | | 24 | 14 | 186 | 209 | 2 | | |
| Department of Health and Human Services: | | 50 | 400 | 4.004 | 4 4 4 4 | 4.4 | | |
| Consumer Operated and Oriented Plan | | 53 | 163 | 1,061 | 1,114 | 1,1 | | |
| Consumer Operated and Oriented Plan Program Contingency Fund | | 49 | 206 | 244 | 293 | 2 | | |
| Department of Homeland Security: | | | 4.000 | 00.000 | 00.000 | 00.0 | | |
| National Flood Insurance Fund | | | -1,000 | 23,000 | 23,000 | 23,0 | | |
| Disaster Assistance Loan Fund | | (**) | | 20 | 20 | : | | |
| Department of Housing and Urban Development: | | | | | | | | |
| Public and Indian Housing Programs: | | | | 110 | | | | |
| Low-Rent Public Housing - Loans and Other Expenses | | | | 116 | 116 | 1 | | |
| Native Hawaiian Housing Loans | | | | 6 | 6 | | | |
| Housing Programs: | | | | | | | | |
| Emergency Homeowners' Relief Fund | | | | 2 | 2 | | | |
| Federal Housing Administration | | 60 | 10 | 26,921 | 26,981 | 26,9 | | |
| Green Retrofit Program for Multifamily Housing-Recovery Act | | | | 3 | 3 | | | |
| Department of the Interior: | | | | | | | | |
| Bureau of Indian Affairs and Bureau of Indian Education | | | (**) | 6 | 6 | | | |
| Bureau of Reclamation Loan Fund | (**) | (**) | | 33 | 33 | ; | | |
| Assistance to American Samoa Loan Fund | | (**) | | 9 | 9 | | | |
| Department of Labor: | | | | | | | | |
| Black Lung Disability Trust Fund | | | -160 | 4,427 | 4,427 | 4,4 | | |

Table 6. Schedule C (Memorandum)-Federal Agency Borrowing Financed Through the Issue of Treasury Securities, March 2016 and Other Periods - Continued

[\$ millions]

| | [\$ millio | ons] | | | | | | |
|---|------------|--------------|------------|--------------------------------------|-------------|------------|--|--|
| | | Transactions | | Account Balances Current Fiscal Year | | | | |
| Classification | This Month | Fiscal Yea | | Beginn | | Close of | | |
| | This Month | This Year | Prior Year | This Year | This Month | This Month | | |
| Borrowing from the US Treasury: - Continued | | | | | | | | |
| Repatriation Loans | | (**) | 1 | 4 | 4 | | | |
| Department of Transportation: | | , , | | | | | | |
| Federal Highway Administration: | | | | | | | | |
| Transportation Infrastructure Finance and Innovation Fund | 119 | 797 | 755 | 8,014 | 8,692 | 8,81 | | |
| Federal Railroad Administration: | | | | | | | | |
| Railroad Rehabilitation and Improvement Loan Fund | 5 | 32 | 51 | 959 | 986 | 99 | | |
| Other Department of the Treasury: | | | ••••• | (**) | (**) | (** | | |
| Departmental Offices: | | | | | | | | |
| Community Development Financial Institutions Fund | 1 | 2 | 10 | 67 | 68 | 6 | | |
| Temporary Credit and Liquidity Program | | | | 7,026 | 7,026 | 7,02 | | |
| Troubled Asset Relief Program | | | -676 | 418 | 418 | 41 | | |
| Small Business Lending Financing Fund | | | | 2,462 | 2,462 | 2,46 | | |
| Federal Financing Bank Revolving Fund | 83 | -880 | 318 | 58,050 | 57,087 | 57,16 | | |
| Department of Veterans Affairs: | | | | | | | | |
| Veterans Housing Benefit Program Fund | | -38 | 359 | 605 | 568 | 56 | | |
| Native American Veteran Housing Fund | | 1 | 8 | 69 | 71 | 7 | | |
| Vocational Rehabilitation Loan Fund | | 3 | 1 | 1 | 4 | • | | |
| Corps of Engineers: | | 24.5 h | 44.55 | | | | | |
| Washington Aqueduct | (**) | (**) | (**) | 1 | 1 | | | |
| Environmental Protection Agency: Abatement, Control, and Compliance Loan Program | | | | /**\ | /**\ | /** | | |
| International Assistance Programs: | | | | (**) | (**) | (** | | |
| International Security Assistance: | | | | | | | | |
| Military Debt Reduction | | | | 39 | 39 | 3: | | |
| Agency for International Development: | | | | 00 | 00 | 0. | | |
| International Debt Reduction | | | | 478 | 478 | 478 | | |
| Development Credit Authority Loan Fund | | | | 3 | 3 | ; | | |
| Overseas Private Investment Corporation | 58 | 336 | 208 | 2,157 | 2,436 | 2,49 | | |
| International Monetary Programs | -5,899 | -5,899 | | 7,197 | 7,197 | 1,298 | | |
| Small Business Administration: | | | | | | | | |
| Business Loan Fund | 179 | 200 | 104 | 1,715 | 1,736 | 1,91 | | |
| Disaster Loan Fund | 123 | 273 | 148 | 5,461 | 5,611 | 5,73 | | |
| Independent Agencies: | | | 4 400 | 00.705 | 25.000 | 27.22 | | |
| Export-Import Bank of the United States | 78 | 2,355 | 1,162 | 22,725 | 25,002 | 25,08 | | |
| National Credit Union Administration Presidio Trust | | -600 | | 2,300 48 | 1,700 48 | 1,70 4 | | |
| Railroad Retirement Board: | | | | 40 | 40 | 4 | | |
| Social Security Equivalent Benefit Account | 315 | 1,883 | 1,905 | 3,498 | 5,065 | 5,38 | | |
| Smithsonian Institution: | 0.0 | 1,000 | 1,000 | 0, 100 | 0,000 | 0,00 | | |
| John F. Kennedy Center Parking Facilities | | | | 20 | 20 | 20 | | |
| Total Borrowing from the US Treasury | 10,437 | 102,336 | 85,940 | 1,306,402 | 1,398,301 | 1,408,73 | | |
| Borrowing from the Federal Financing Bank: | | <u> </u> | <u> </u> | | | | | |
| Department of Agriculture: | | | | | | | | |
| Rural Utilities Service: | | | | | | | | |
| Rural Electrification and Telecommunications Fund | -442 | 739 | -237 | 41,675 | 42,856 | 42,41 | | |
| Department of Education: | | | | | | | | |
| Historically Black College and University Capital Financing | | | | | | | | |
| Fund | 2 | 39 | 31 | 1,384 | 1,421 | 1,42 | | |
| Department of Energy: | | | | | | | | |
| Advanced Technology Vehicles Manufacturing Loans | -163 | -325 | -325 | 4,510 | 4,347 | 4,18 | | |
| Title 17 Innovative Technology Loans | -5 | 63 | -262 | 11,019 | 11,087 | 11,08 | | |
| Department of Health and Human Services: | | | | (4.1) | (++) | / | | |
| Health Maintenance Organization Loan and Loan Guarantee Fund | | | | (**) | (**) | (** | | |
| Department of Housing and Urban Development: Housing Programs: | | | | | | | | |
| Federal Housing Administration | 82 | 182 | 72 | 102 | 203 | 28 | | |
| Department of the Treasury: | 02 | 102 | 12 | 102 | 203 | 20 | | |
| · | | | | | | | | |
| Departmental Offices: | | | | 105 | 186 | 20 | | |
| Departmental Offices: Community Development Financial Institutions Fund | 17 | 78 | 23 | 125 | 100 | | | |
| Departmental Offices: Community Development Financial Institutions Fund Department of Veterans Affairs: | 17 | 78 | 23 | 125 | 100 | 20 | | |
| Community Development Financial Institutions Fund | | (**) | (**) | 5 | 4 | | | |
| Community Development Financial Institutions Fund Department of Veterans Affairs: | | | | | | | | |
| Community Development Financial Institutions Fund Department of Veterans Affairs: Guaranteed Transitional Housing Loans for Homeless Veterans | | | | | | 15,000 | | |

Note: Details may not add to totals due to rounding.

Note: This table includes lending by the Federal Financing Bank accomplished by the purchase of agency financial assets, by the acquisition of agency debt securities, and by direct loans on behalf of an agency. The Federal Financing Bank borrows from Treasury and issues its own securities and in turn may loan

these funds to agencies in lieu of agencies borrowing directly through Treasury or issuing their own securities.

24

(**) Less than absolute value of \$500,000

^{...} No Transactions

Table 6. Schedule D-Investments of Federal Government Accounts in Federal Securities, March 2016 and Other Periods
[\$ millions]

| | [\$ milli | ons] | - | | | |
|--|--------------|-------------------|--------------|--|-----------------|----------------|
| Classification | Net I | Purchases or Sale | | es Held as Invest urrent Fiscal Yea | | |
| Sidestination | This Month | Fiscal Year | | Beginn This Year | | Close of |
| | | ims rear | Prior Year | iiiis redi | This Month | This Month |
| Federal Funds: Department of Agriculture | 12 | 12 | 39 | 182 | 182 | 194 |
| Department of Agriculture Department of Commerce | -3 | | | | 3 | |
| Department of DefenseMilitary Programs: | 3 | | | | <u> </u> | |
| Defense Cooperation Account | | | (**) | 8 | 8 | |
| Department of Energy | -50 | 219 | -69 | 55,685 | 55,954 | 55,90 |
| Department of Health and Human Services | | 3,874 | 5 | 2,053 | 5,927 | 5,92 |
| Department of Homeland Security | | 485 | 142 | 255 | 740 | 74 |
| Department of Housing and Urban Development: | | | | | | |
| Housing Programs: | | | | | | |
| Federal Housing Administration Fund | 647 | 4,775 | 5,629 | 14,733 | 18,860 | 19,50 |
| Government National Mortgage Association: | | 10.1 | (++) | 40.000 | 40 = 20 | |
| Guarantees of Mortgage-Backed Securities | 3 | -194 | (**) | 12,923 | 12,726 | 12,72 |
| Department of the Interior Department of Labor | -195 -321 | 470 3,501 | 659 1,043 | 7,349 18,534 | 8,013 22,355 | 7,819 22,03 |
| Department of State: | -321 | 3,301 | 1,043 | 10,334 | 22,333 | 22,03 |
| Foreign Service Retirement and Disability Fund | (**) | 1 | | 1 | 2 | : |
| Department of Transportation | 8 | (**) | -44 | 2,168 | 2,160 | 2,16 |
| Department of the Treasury | -3,705 | -2,345 | 29 | 27,577 | 28,936 | 25,23 |
| Department of Veterans Affairs: | -, | , | | , | -, | -, |
| Veterans Reopened Insurance Fund | -3 | -12 | -13 | 170 | 161 | 15 |
| Servicemen'S Group Life Insurance Fund | | (**) | (**) | 1 | 1 | |
| Other Defense Civil Programs: | | | | | | |
| Uniformed Services Retiree Health Care Fund | -409 | 6,435 | 3,633 | 205,793 | 212,637 | 212,228 |
| Office of Personnel Management: | | | | | | |
| Postal Service Contributions | | 5,507 | 765 | 45,237 | 50,744 | 50,74 |
| Independent Agencies: | | | | | | |
| Federal Deposit Insurance Corporation: | 0.705 | 0.440 | 4.470 | 00.000 | 60.000 | 00.54 |
| Deposit Insurance Fund FSLIC Resolution Fund | 3,735 | 6,446 | 4,476 | 60,096 828 | 62,806 828 | 66,54° |
| Federal Housing Finance Agency | (**) -20 | (**) | (**) -4 | 62 | 81 | 6 |
| National Credit Union Administration | 94 | 348 | 422 | 12,177 | 12,431 | 12,52 |
| Postal Service | 848 | 1,671 | 1,212 | 7,163 | 7,985 | 8,83 |
| Tennessee Valley Authority | (**) | (**) | (**) | 25 | 25 | 2 |
| Other | () | () | () | | | |
| Treasury Securities | -1 | 114 | 340 | 17,961 | 18,076 | 18,07 |
| Other | -1,012 | -927 | -1,161 | 12,601 | 12,686 | 11,67 |
| Total Treasury Securities | -370 | 30,378 | 17,104 | 503,579 | 534,327 | 533,95 |
| Total Federal Funds | -370 | 30,378 | 17,104 | 503,579 | 534,327 | 533,95 |
| Trust Funds: | | | | | | |
| Legislative Branch: | | | | | | |
| Library of Congress | 2 | -1 | -4 | 23 | 21 | 2: |
| United States Tax Court | | (**) | (**) | 11 | 12 | 1: |
| Other | (**) | 3 | 2 | 28 | 31 | 3 |
| Judicial Branch: | | | | | | |
| Judicial Retirement Funds | -10 | 92 | 52 | 1,082 | 1,184 | 1,17 |
| Department of Agriculture | | | | 6 | 6 | |
| Department of DefenseMilitary Programs: Voluntary Separation Incentive Fund | E | 20 | 15 | 182 | 208 | 20 |
| Other | -5 -42 | 507 | 15 -7 | 323 | 872 | 830 |
| Department of Health and Human Services: | -42 | 307 | -1 | 323 | 012 | 031 |
| Federal Hospital Insurance Trust Fund | -4,439 | -5,676 | -12,448 | 195,458 | 194,221 | 189,78 |
| Federal Supplementary Medical Insurance Trust Fund | 15,252 | 18,965 | 2,432 | 66,128 | 69,841 | 85,09 |
| Other | 5 | 81 | 52 | 3,482 | 3,558 | 3,56 |
| Department of Homeland Security | -1 | 291 | 421 | 6,185 | 6,477 | 6,47 |
| Department of the Interior | -10 | 13 | (**) | 9 | 32 | 2 |
| Department of Labor: | | | | | | |
| Unemployment Trust Fund | -3,081 | -2,419 | -1,670 | 44,368 | 45,030 | 41,94 |
| Other | 10 | 5 | (**) | 56 | 51 | 6 |
| Department of State: | | | | | | |
| Foreign Service Retirement and Disability Fund | -36 | 73 | 73 | 18,144 | 18,253 | 18,21 |
| Other | (**) | -1 | -4 | 47 | 46 | 47 |

Department of Transportation:

Table 6. Schedule D-Investments of Federal Government Accounts in Federal Securities, March 2016 and Other Periods - Continued [\$ millions]

| | [\$ millio | ons] | | | | | |
|--|------------|-------------------|------------|---|------------|------------|--|
| Classification | Net P | urchases or Sales | s (-) | Securities Held as Investments Current Fiscal Year | | | |
| | This Mouth | Fiscal Yea | r to Date | Beginni | ng of | Close of | |
| | This Month | This Year | Prior Year | This Year | This Month | This Month | |
| Trust Funds: - Continued | | | | | | | |
| Airport and Airway Trust Fund | -50 | 208 | 802 | 12,716 | 12,974 | 12,924 | |
| Highway Trust Fund | -280 | 68,172 | -1,474 | 7,667 | 76,120 | 75,839 | |
| Department of the Treasury | 604 | 181 | 617 | 2,409 | 1,986 | 2,590 | |
| Department of Veterans Affairs: | | | | | | | |
| General Post Fund, National Homes | | | 30 | 106 | 106 | 106 | |
| National Service Life Insurance | -91 | -317 | -364 | 4,903 | 4,677 | 4,586 | |
| United States Government Life Insurance Fund | (**) | -1 | -1 | 6 | 5 | 5 | |
| Veterans Special Life Insurance Fund | -18 | -39 | -37 | 1,785 | 1,764 | 1,746 | |
| Corps of Engineers | 98 | 704 | 710 | 8,760 | 9,365 | 9,464 | |
| Other Defense Civil Programs: | | | | | | | |
| Military Retirement Fund | -2,429 | 67,908 | 49,337 | 530,960 | 601,296 | 598,868 | |
| Other | -30 | -109 | -143 | 1,420 | 1,341 | 1,311 | |
| Environmental Protection Agency | -117 | 123 | 765 | 5,731 | 5,972 | 5,855 | |
| National Aeronautics and Space Administration | (**) | (**) | (**) | 16 | 16 | 16 | |
| Office of Personnel Management: | | | | | | | |
| Civil Service Retirement and Disability Fund | | | | | | | |
| Treasury Securities | -3,966 | 130,103 | -39,014 | 731,267 | 865,336 | 861,370 | |
| Employees Life Insurance Fund | -26 | 597 | 239 | 43,958 | 44,581 | 44,555 | |
| Employees and Retired Employees Health Benefits Fund | 42 | 304 | -219 | 23,021 | 23,283 | 23,325 | |
| Social Security Administration: | | | | | | | |
| Federal Old-Age and Survivors Insurance Trust Fund | -2,970 | 4,709 | 20,809 | 2,766,649 | 2,774,328 | 2,771,358 | |
| Federal Disability Insurance Trust Fund | 1,813 | -6,272 | -15,712 | 41,638 | 33,553 | 35,366 | |
| Independent Agencies: | | | | | | | |
| Harry S Truman Scholarship Foundation | (**) | -2 | -6 | 54 | 52 | 52 | |
| Japan-United States Friendship Commission | | | | 38 | 38 | 38 | |
| Railroad Retirement Board | | | | | | | |
| Treasury Securities | 7 | -436 | 13 | 2,755 | 2,311 | 2,318 | |
| Agency Securities | | (**) | 1 | 5 | 5 | 5 | |
| Other | | . , | | | | | |
| Treasury Securities | -108 | 150 | 244 | 1,892 | 2,150 | 2,042 | |
| Total Treasury Securities | 125 | 277,937 | 5,509 | 4,523,283 | 4,801,095 | 4,801,220 | |
| Total Agency Securities | | (**) | 1 | 5 | 5 | 5 | |
| Total Trust Funds | 125 | 277,937 | 5,510 | 4,523,288 | 4,801,100 | 4,801,225 | |
| Grand Total | -245 | 308,315 | 22,613 | 5,026,867 | 5,335,427 | 5,335,182 | |
| | | | | - | | | |

Note: Investments are in Treasury securities unless otherwise noted.

... No Transactions

(**) Less than absolute value of \$500,000

Table 6. Schedule E-Net Activity, Guaranteed and Direct Loan Financing, March 2016 and Other Periods
[\$ millions]

Classification

Net Transactions

(-) denotes net reduction of asset accounts

Account Balances Current Fiscal Year

| | This Month | Fiscal Yea | r to Date | Beginn | Beginning of | | |
|---|-------------|------------|------------|-----------|--------------|------------|--|
| | I nis Month | This Year | Prior Year | This Year | This Month | This Month | |
| | | | | | | | |
| uaranteed Loan Financing Activity: | | | | | | | |
| Department of Agriculture: | | | | | | | |
| Farm Service Agency: | | | | | | | |
| Commodity Credit Corporation Export Fund | 1 | -15 | -17 | 262 | 247 | 24 | |
| Agricultural Credit Insurance Fund | -6 | -12 | -8 | -205 | -212 | -21 | |
| Natural Resources Conservation Service: | | | | | | | |
| Agricultural Resource Conservation Demonstration Program | | | | (**) | (**) | (* | |
| Rural Housing Service: | 44.0 | | _ | <u></u> | | | |
| Rural Community Facility Loans | (**) | -1 | 3 | -17 | -18 | | |
| Rural Housing Insurance Fund | 17 | 4 | 108 | -3,701 | -3,714 | -3,6 | |
| Rural Business - Cooperative Service: | • | 47 | 22 | 0.40 | 222 | 0. | |
| Rural Business and Industry Loans | 6 | -17 | -30 | -346 | -368 | | |
| Renewable Energy Guaranteed Loan Account | -1 | -7 | -9 | -22 | -28 | | |
| Biorefinery Assistance Loan Account | (**) | (**) | (**) | -28 | -29 | -: | |
| Rural Utilities Service: | /**\ | /**\ | /**\ | 25 | 25 | , | |
| Rural Water and Waste Disposal Fund | (**) | (**) | (**) | -25 | -25 | -: | |
| Department of Commerce: | | | | | | | |
| General Administration: Emergency Oil, Gas, and Steel Account | | | | 5 | 5 | | |
| | | | | -67 | -67 | | |
| Department of DefenseMilitary Programs Department of Education: | ****** | | (**) | -07 | -07 | -(| |
| Office of Student Financial Assistance: | | | | | | | |
| Federal Family Education Loans | -597 | -2,376 | -2,968 | 35,149 | 33,371 | 32,7 | |
| Department of Energy: | -591 | -2,370 | -2,300 | 33,143 | 33,371 | 32,7 | |
| Title 17 Innovative Technology Loans | 71 | 71 | 7 | -225 | -225 | -1: | |
| Department of Health and Human Services: | 71 | 7 1 | , | -225 | -223 | -1, | |
| Health Resources and Services Administration: | | | | | | | |
| Health Center Loans | | | | -2 | -2 | | |
| Health Education Assitance Loans | | | | -70 | -70 | | |
| Department of Housing and Urban Development: | ****** | ****** | ***** | , , | 10 | | |
| Public and Indian Housing Programs: | | | | | | | |
| Indian Housing Loans | -3 | -12 | (**) | -159 | -168 | -17 | |
| Native Hawaiian Housing Loans | (**) | (**) | -2 | 2 | 2 | | |
| Community Planning and Development: | () | \ / | _ | _ | _ | | |
| Community Development Loans | | | | -114 | -114 | -1· | |
| Housing Programs: | | | | | | | |
| FHA-Mutual Mortgage Insurance Loans | 637 | 4,304 | 5,413 | -8,107 | -4,439 | -3,80 | |
| FHA-General and Special Risk Fund | 158 | 993 | 1,458 | -1,527 | -692 | | |
| Home Ownership Preservation Entity Fund | (**) | (**) | 2 | -16 | -17 | | |
| Government National Mortgage Association: | () | | | | | | |
| Guarantees of Mortgage-Backed Securities | -182 | -1,044 | -533 | 6,114 | 5,252 | 5,0 | |
| Department of the Interior: | | | | | | | |
| Bureau of Indian Affairs and Bureau of Indian Education | (**) | -3 | (**) | -42 | -45 | | |
| Department of Transportation: | | | | | | | |
| Office of the Secretary: | | | | | | | |
| Minority Business Resource Center Fund | | | (**) | (**) | (**) | (* | |
| Federal Highway Administration: | | | | | | | |
| Transportation Infrastructure Finance and Innovation Fund | | | | (**) | (**) | (, | |
| Maritime Administration: | | | | | | | |
| Maritime Guaranteed Loan (Title XI) Fund | (**) | -48 | (**) | -200 | -248 | -24 | |
| Department of the Treasury: | | | | | | | |
| Departmental Offices: | | | | | | | |
| Air Transportation Stabilization Fund | | | | (**) | (**) | (* | |
| Troubled Assets Insurance Financing Fund | | | | (**) | (**) | (* | |
| Troubled Asset Relief Program | | (**) | 4 | -11 | -11 | <u>-</u> · | |
| Department of Veterans Affairs: | | . , | | | | | |
| Veterans Benefits Administration: | | | | | | | |
| Veterans Housing Benefit Program Fund | -293 | -568 | -538 | -9,008 | -9,283 | -9,57 | |
| International Assistance Programs: | | | | | | | |
| Agency for International Development: | | | | | | | |

Table 6. Schedule E-Net Activity, Guaranteed and Direct Loan Financing, March 2016 and Other Periods - Continued

[\$ millions]

Net Transactions

Account B

| Classification | | Net Transactions notes net reduction asset accounts | on of | A C | | |
|--|----------------|---|------------|-------------|-------------|------------|
| | T1 1 - 11 - 11 | Fiscal Year | ar to Date | Beginn | ning of | Close of |
| | This Month | This Year | Prior Year | This Year | This Month | This Month |
| | | | | | | |
| Guaranteed Loan Financing Activity: - Continued | | | | | | |
| Ukraine Export Credit Insurance Fund | | | | -771 | -771 | -77 |
| Loan Guarantees to Israel | ····· | | | -1,321 | -1,321 | -1,32 |
| Urban and Environmental Credit Guaranteed Loans Microenterprise and Small Enterprise Development | (**) | 1 | 1 | -49 (**) | -48 (**) | -4: |
| Development Credit Authority Loan Fund | (**) | -4 | -2 | (**) -66 | -70 | (** -7 |
| Loan Guarantees to Egypt | | | | -555 | -555 | -55 |
| Tunisia Loan Fund | | -1 | | -447 | -448 | -44 |
| Overseas Private Investment Corporation | 31 | -29 | -30 | 287 | 228 | 25 |
| Small Business Administration: | - | | | | | |
| Business Loan Fund | 1,154 | 682 | 1,048 | -1,752 | -2,224 | -1,07 |
| Independent Agencies: | 1,121 | | 1,010 | ., | _, : | 1,01 |
| Export-Import Bank of the United States | 315 | 431 | 85 | -1,752 | -1,636 | -1,32 |
| Net Activity, Guaranteed Loan Financing | 1,307 | 2,351 | 3,991 | 11,212 | 12,256 | 13,56 |
| Direct Loan Financing Activity: | | | <u> </u> | <u> </u> | <u> </u> | |
| Department of Agriculture: | | | | | | |
| Farm Service Agency: | | | | | | |
| Agricultural Credit Insurance Fund | 96 | 86 | -97 | 8,434 | 8,423 | 8,51 |
| Farm Storage Facility Loans | -2 | -1 | 4 | 780 | 782 | 78 |
| Apple Loans Fund | | | (**) | (**) | (**) | (** |
| Emergency Boll Weevil Loan Fund | | | | 5 | 5 | , |
| Rural Housing Service: | | | | | | |
| Rural Community Facility Loans Fund | 45 | 506 | 195 | 5,301 | 5,762 | 5,80 |
| Rural Housing Insurance Fund | -52 | -251 | -257 | 15,361 | 15,162 | 15,11 |
| Multifamily Housing Revitalization Loan Account | 2 | 11 | 11 | 246 | 255 | 25 |
| Rural Business - Cooperative Service: | | | | | | |
| Rural Business and Industry Loan Fund | (**) | (**) | -1 | 24 | 23 | 2 |
| Rural Development Loan Fund | -1 | -11 | -11 | 285 | 275 | 27 |
| Rural Economic Development Loan Fund | -2 | 1 | 10 | 168 | 171 | 16 |
| Rural Microenterprise Investment Loans | (**) | (**) | 2 | 26 | 26 | 2 |
| Rural Utilities Service: | | | | | | |
| Rural Water and Waste Disposal Loans | -47 | -130 | -170 | 10,880 | 10,797 | 10,75 |
| Rural Electrification and Telecommunications Fund | -196 | -552 | -1,051 | 47,409 | 47,052 | 46,85 |
| Rural Telephone Bank | -2 | -21 | -22 | 215 | 196 | 19 |
| Distance Learning and Telemedicine Program | -8 | -62 | -11 | 942 | 889 | 88 |
| Rural Development Insurance Fund | | | | 1,065 | 1,065 | 1,06 |
| Foreign Agricultural Service: | | | | | | |
| P.L. 480 Direct Loan Fund | -4 | -64 | -67 | 603 | 542 | 53 |
| International Debt Reduction | (**) | -3 | -3 | -14 | -18 | -1 |
| Department of Commerce: | | | | | | |
| National Oceanic and Atmospheric Administration: | | | | | | |
| Fisheries Finance | -6 | -23 | 31 | 503 | 485 | 47 |
| Department of DefenseMilitary Programs | 29 | 49 | 29 | 1,507 | 1,527 | 1,55 |
| Department of Education: | | | | | | |
| Office of Postsecondary Education: | 440 | 4.0 | 44.0 | | | |
| College Housing and Academic Facilities Loans | (**) | (**) | (**) | 4 | 4 | |
| Historically Black College and University Capital Financing Fund | 2 | 42 | 33 | 1,237 | 1,277 | 1,27 |
| Office of Student Financial Assistance: | | | | | | |
| Federal Direct Student Loans | 2,366 | 38,872 | 49,617 | 883,419 | 919,926 | 922,29 |
| Teach Grant Loans | 4 | 27 | 32 | 630 | 653 | 65 |
| Temporary Student Loan Purchase Authority | -1,041 | -5,256 | -6,007 | 95,063 | 90,848 | 89,80 |
| Department of Energy: | | | | | | |
| Advanced Technology Vehicles Manufacturing Loans | -151 | -314 | -335 | 4,398 | 4,236 | 4,08 |
| Title 17 Innovative Technology Loans | -10 | 142 | -107 | 10,149 | 10,301 | 10,29 |
| Department of Health and Human Services: | | | | | | |
| Consumer Operated and Oriented Plan | -11 | 106 | 131 | 987 | 1,104 | 1,09 |
| Consumer Operated and Oriented Plan Program Contingency Fund | | 64 | 113 | 199 | 263 | 26 |
| Department of Homeland Security: | | | | | | |
| | (**) | | (**) | | | |

Table 6. Schedule E-Net Activity, Guaranteed and Direct Loan Financing, March 2016 and Other Periods - Continued [\$ millions]

Net Transactions

(-) denotes net reduction of

Account Balances Current Fiscal Year

| Classification | cation asset accounts | | | C | | |
|---|-----------------------|------------|------------|-----------|------------|------------|
| | | Fiscal Yea | r to Date | Beginr | ning of | Close of |
| | This Month | This Year | Prior Year | This Year | This Month | This Month |
| | | | | | | |
| Direct Loan Financing Activity: - Continued | | | | | | |
| Housing Programs: | (44) | (++) | (44) | (++) | (44) | /+- |
| Emergency Homeowners' Relief Fund | (**) | (**) | (**) | (**) | (**) | (** |
| FHA-Mutual Mortgage Insurance Loans | | (**) | | -6 | -6 | -1 |
| FHA-General and Special Risk Fund | 90 | 204 | 79 | 112 | 225 | 310 |
| Green Retrofit Program for Multifamily Housing Fund | -1 | -2 | -3 | -2 | -3 | |
| Department of the Interior: | • | • | | 2.1 | 0.4 | 0. |
| Bureau of Reclamation | -2 | -2 | | 34 | 34 | 32 |
| Bureau of Indian Affairs and Bureau of Indian Education | (**) | (**) | (**) | 4 | 4 | • |
| Assistance to American Samoa Loan Fund | | (**) | | 9 | 9 | ! |
| Department of State: | | | | | | |
| Administration of Foreign Affairs: | 44.13 | | | | 444 | |
| Repatriation Loans | (**) | -1 | -1 | (**) | (**) | (** |
| Department of Transportation: | | | | | | |
| Federal Highway Administration: | | | | | | |
| Transportation Infrastructure Finance and Innovation Fund | 119 | 531 | -441 | 7,416 | 7,828 | 7,94 |
| Tiger Tifia Loan Fund | | (**) | 8 | 596 | 596 | 590 |
| Federal Railroad Administration: | | | | | | |
| Railroad Rehabilitation and Improvement Loan Fund | -7 | -64 | 22 | 936 | 880 | 873 |
| Department of the Treasury: | | | | | | |
| Departmental Offices: | | | | | | |
| Community Development Financial Institutions Fund | 16 | 76 | 29 | 191 | 251 | 26 |
| GSE Mortgage-Backed Securities Purchase Program | | | | 4,613 | 4,613 | 4,613 |
| Temporary Credit and Liquidity Program | -35 | -487 | -453 | 6,881 | 6,429 | 6,39 |
| Troubled Asset Relief Program | -15 | -41 | -150 | 278 | 253 | 238 |
| Small Business Lending Program | -341 | -1,816 | -365 | 2,353 | 879 | 53 |
| Bureau of the Fiscal Service | | | | (**) | (**) | (** |
| Department of Veterans Affairs: | | | | | | |
| Veterans Benefits Administration: | | | | | | |
| Veterans Housing Benefit Program Fund | -6 | -24 | -10 | 511 | 493 | 48 |
| Native American Veteran Housing Fund | -1 | -2 | -1 | 65 | 64 | 6 |
| Transitional Housing Loans | (**) | (**) | (**) | (**) | (**) | (** |
| Vocational Rehabilitation Loan Fund | (**) | (**) | (**) | 1 | 1 | |
| Environmental Protection Agency: | | | | | | |
| Abatement, Control, and Compliance Loan Program | | | (**) | (**) | (**) | (** |
| International Assistance Programs: | | | | | | |
| International Security Assistance: | | | | | | |
| Foreign Military Loan Program | | (**) | | -16 | -16 | -10 |
| Military Debt Reduction | | | | 39 | 39 | 39 |
| Agency for International Development: | | | | | | |
| International Debt Reduction | (**) | -11 | -23 | 57 | 46 | 40 |
| Overseas Private Investment Corporation | -11 | 92 | 46 | 1,519 | 1,622 | |
| International Monetary Programs | | -1 | -1 | -276 | -276 | -270 |
| Small Business Administration: | | | | | 0 | |
| Business Loan Fund | -3 | -6 | 7 | 160 | 157 | 154 |
| Disaster Loan Fund | 63 | -160 | -282 | 5,147 | 4,924 | 4,980 |
| Independent Agencies: | | | | -, | ., | .,,00 |
| Export-Import Bank of the United States | 865 | 2,507 | 624 | 19,901 | 21,542 | 22,408 |
| Federal Communications Commission: | | 2,001 | | 10,001 | 21,072 | 22,400 |
| Spectrum Auction Loan Fund | (**) | 3 | (**) | -3 | (**) | (** |
| Net Activity, Direct Loan Financing | 1,743 | 34,014 | 41,156 | 1,140,277 | 1,172,549 | 1,174,29 |

Note: Details may not add to totals due to rounding.

Note: Federal credit programs provide benefits to the public in the form of direct loans and loan guarantees. This table reflects cash transactions and balances of the nonbudgetary financing fund accounts that result from the disbursement of loans, collection of fees, repayment of principle, sale of collateral, interest, and subsidy received from the credit program accounts at

net present value in accordance with the Credit Reform Act of 1990. Unreimbursed costs such as administrative expenses and subsidy payments are reported on a cash basis and included within each program's budgetary totals in Table 5.

^{...} No Transactions

^(**) Less than absolute value of \$500,000

This Page Intentionally Left Blank

Table 7. Receipts and Outlays of the U.S. Government by Month, Fiscal Year 2016

| Classification | Oct. | Nov. | Dec. | Jan. | Feb. | March | April | Мау | June | July | Aug. | Sept. | Fiscal Year to Date | Com- parable Period Prior F.Y. |
|--|---------|---------|---------|---------|---------|---------|-------|-----|------|------|------|-------|---------------------------|---|
| Receipts: | | | | | | | | | | | | | | |
| Individual Income Taxes | 109,220 | 93,615 | 148,727 | 181,230 | 64,732 | 77,144 | | | | | | | 674,668 | 641,43 |
| Corporation Income Taxes | 4,256 | 3,673 | 76,971 | 7,194 | -3,457 | 33,271 | | | | | | | 121,907 | 132,114 |
| Social Insurance and Retirement Receipts: | | | | | | | | | | | | | | |
| Employment and General Retirement | 74,382 | 80,442 | 77,872 | 99,198 | 78,850 | 93,938 | | | | | | | 504,682 | 489,88 |
| Unemployment Insurance | 2,156 | | 343 | 2,214 | 6,269 | 467 | | | | | | | 16,280 | |
| Other Retirement | 311 | 297 | 370 | 298 | 329 | 333 | | | | | | | 1,938 | |
| Excise Taxes | 5,577 | 7,568 | 6,723 | 6,122 | 6,661 | 6,600 | | | | | | | 39,252 | |
| Estate and Gift Taxes | 2,132 | | 2,188 | 1,270 | 1,320 | | | | | | | | 10,224 | |
| Customs Duties | 3,435 | | 2,891 | 3,047 | 2,540 | | | | | | | | 17,674 | |
| Miscellaneous Receipts | 9,577 | 9,944 | | 13,005 | | 11,622 | | | | | | | 89,596 | |
| TotalReceipts This Year | 211,046 | 204,968 | 349,631 | 313,579 | 169,147 | 227,848 | | | | | | | 1,476,218 | |
| (On-Budget) | 155,934 | 145,440 | 292,239 | 237,261 | 108,015 | 154,634 | | | | | | | 1,093,523 | |
| (Off-Budget) | 55,112 | 59,528 | 57,392 | 76,318 | 61,132 | 73,213 | | | | | | | 382,695 | |
| TotalReceipts Prior Year | 212.719 | 191.436 | 335.327 | 306.742 | 139.388 | 234,187 | | | | | | | | 1,419,80 |
| (On-Budget) | | 135,169 | | | | 158.782 | | | | | | | | 1,047,92 |
| | | | - | | -, | | | | | | | | | |
| (Off-Budget) | 52,255 | 56,267 | 55,034 | 72,987 | 59,932 | 75,405 | | | | | | | | 371,88 |
| Outlays: | | | | | | | | | | | | | | |
| Legislative Branch | 405 | 338 | 372 | 342 | 392 | 344 | | | | | | | 2,193 | 2,18 |
| Judicial Branch | 611 | 584 | 702 | 559 | 613 | 644 | | | | | | | 3,713 | 3,53 |
| Department of Agriculture: | | | | | | | | | | | | | | |
| Commodity Credit Corporation | 4,881 | 4,225 | 2,063 | 793 | 115 | -450 | | | | | | | 11,626 | 8,004 |
| Foreign Agricultural Service | 119 | 65 | 67 | 87 | 295 | 136 | | | | | | | 768 | 65 |
| Other | 12,388 | 11,698 | 12,202 | 10,086 | 10,704 | 11,230 | | | | | | | 68,308 | 70,67 |
| Department of Commerce | 644 | 748 | 781 | 662 | 980 | 695 | | | | | | | 4,511 | 4,40 |
| Department of DefenseMilitary Programs: | | | | | | | | | | | | | | |
| Military Personnel | 27,854 | 6,582 | 14,976 | 6,459 | 10,856 | 10,236 | | | | | | | 76,962 | 78,22 |
| Operation and Maintenance | 17,085 | 19,149 | 21,082 | 17,999 | 18,885 | 23,472 | | | | | | | 117,672 | 119,710 |
| International Reconstruction and Other | | | | | | | | | | | | | | |
| Assistance | | (**) | | | (**) | (**) | | | | | | | (**) | (** |
| Procurement | 6,107 | 11,111 | 10,382 | 8,741 | 7,191 | 9,254 | | | | | | | 52,786 | 51,85 |
| Research, Development, Test, and Evaluation | 4,190 | 4,356 | 6,690 | 4,586 | 4,718 | 7,416 | | | | | | | 31,956 | 31,42 |
| Military Construction | 898 | 574 | 700 | 205 | 639 | 633 | | | | | | | 3,650 | 4,14 |
| Family Housing | 171 | 98 | 73 | 134 | 115 | 92 | | | | | | | 684 | 549 |
| Revolving and Management Funds | 425 | -385 | 998 | -693 | -238 | -253 | | | | | | | -146 | |
| Other | 974 | -57 | -826 | -68 | 424 | 189 | | | | | | | 637 | |
| Total Department of DefenseMilitary Programs | 57,705 | 41,427 | | 37,363 | | | | | | | | | 284,199 | |
| Department of Education | 3,470 | 5,500 | 5,063 | 8,668 | 9,016 | 5,640 | | | | | | | 37,356 | 35,45 |
| Department of Energy | 2,544 | 1,389 | 2,399 | 1,838 | 1,671 | 2,485 | | | | | | | 12,325 | 12,38 |
| Department of Health and Human Services: | | | | | | | | | | | | | | |
| National Institutes of Health | 2,218 | 2,336 | 2,380 | 2,255 | 2,358 | 2,608 | | | | | | | 14,156 | 14,18 |
| Centers for Medicare and Medicaid Services: | | | | | | | | | | | | | | |
| Grants to States for Medicaid | 32,349 | 26,704 | 32,335 | 28,464 | 28,998 | 32,548 | | | | | | | 181,398 | 172,01 |
| Federal Hospital Insurance Trust Fund | 30,085 | 14,894 | 23,795 | 21,815 | 23,497 | 26,638 | | | | | | | 140,723 | 138,80 |
| Federal Supplementary Medical Insurance | | | | | | | | | | | | | | |
| Trust Fund | 53,529 | 15,437 | 29,638 | 28,101 | 29,488 | 32,805 | | | | | | | 188,998 | 171,55 |
| Other | 33,999 | 18,861 | 27,828 | 28,654 | 23,589 | 44,391 | | | | | | | 177,323 | 139,71 |
| Administration for Children and Families | 3,599 | 3,967 | 4,428 | 4,171 | 4,203 | 4,616 | | | | | | | 24,983 | 24,678 |
| Other | -38,865 | -21,258 | -32,490 | -30,838 | -26,619 | -47,308 | | | | | | | -197,378 | -158,66 |
| Department of Homeland Security | 3,812 | 3,158 | 4,083 | 3,011 | 4,461 | 3,545 | | | | | | | 22,071 | 21,97 |
| Department of Housing and Urban Development | 3,216 | 3,406 | 3,554 | 3,334 | 3,151 | 3,578 | | | | | | | 20,238 | 18,28 |
| Department of the Interior | 915 | | 939 | 888 | 927 | | | | | | | | 5,814 | |
| Department of Justice | 2,167 | 2,381 | 1,684 | 2,099 | 2,864 | 2,630 | | | | | | | 13,825 | 12,60 |
| Department of Labor: | | | | | | | | | | | | | | |
| Unemployment Trust Fund | 2,532 | | 3,395 | 3,332 | 3,585 | 3,924 | | | | | | | 19,472 | |
| Other | -5,681 | 1,117 | 1,637 | 1,393 | 592 | | | | | | | | 181 | |
| Department of State | 2,583 | 2,220 | 2,165 | 1,664 | 1,726 | 1,427 | | | | | | | 11,785 | 12,72 |
| Department of Transportation: | | | | | | | | | | | | | | |
| Highway Trust Fund | 2,238 | 4,499 | 3,281 | 2,400 | 2,591 | 2,950 | | | | | | | 17,959 | 17,57 |
| <u> </u> | | | | | | | | | | | | | | |
| Other Department of the Treasury: | 1,961 | 2,959 | 3,685 | 2,183 | 2,707 | 3,152 | | | | | | | 16,646 | 15,86 |

Table 7. Receipts and Outlays of the U.S. Government by Month, Fiscal Year 2016 - Continued

| - | | | | [\$ | millions] | | | | | | | | | |
|---|-----------|---------|-------------|----------|-----------|----------|-------|-----|------|------|------|-------|---------------------------|---|
| Classification | Oct. | Nov. | Dec. | Jan. | Feb. | March | April | May | June | July | Aug. | Sept. | Fiscal Year to Date | Com- parable Period Prior F.Y. |
| Outlave: Continued | | | | | | | | | | | | | | |
| Outlays: - Continued Other | 4,497 | 6,441 | 3,321 | 6,206 | 61,077 | 15,699 | | | | | | | 97,241 | 85,218 |
| Department of Veterans Affairs: | 7,731 | 0,441 | 5,521 | 0,200 | 01,077 | 15,055 | | | | | | | 37,241 | 00,210 |
| Compensation and Pensions | 12,313 | 596 | 12,441 | 472 | 6,533 | 6,645 | | | | | | | 38,999 | 36,790 |
| National Service Life | 68 | | 75 | 66 | 57 | | | | | | | | 419 | |
| Other | 8,252 | | 8,615 | | 6,979 | | | | | | | | 43,736 | |
| Corps of Engineers | 86 | 665 | 596 | 516 | 514 | 611 | | | | | | | 2,988 | 3,339 |
| Other Defense Civil Programs | 9,508 | 1,266 | 9,818 | 1,297 | 5,420 | 5,283 | | | | | | | 32,593 | 36,089 |
| Environmental Protection Agency | 848 | 828 | 801 | 812 | 672 | 626 | | | | | | | 4,587 | 3,277 |
| Executive Office of the President | 31 | 30 | 39 | 30 | 33 | 33 | | | | | | | 196 | 195 |
| General Services Administration | -34 | -188 | 178 | -251 | -221 | 113 | | | | | | | -404 | -467 |
| International Assistance Programs: | | | | | | | | | | | | | | |
| International Security Assistance | 672 | | 1,025 | 2,626 | 730 | | | | | | | | 7,648 | |
| Multilateral Assistance | 19 | 297 | 18 | 1 | -4 | , | | | | | | | 2,321 | |
| Agency for International Development | -27 | 749 | 469 | 182 | | | | | | | | | 2,741 | |
| Other | -981 | 260 | 529 | -799 | -46 | | | | | | | | -1,407 | |
| National Aeronautics and Space Administration | 1,318 | 1,560 | 2,265 | 1,206 | 1,473 | | | | | | | | 9,300 | |
| National Science Foundation | 538 | 540 | 510 | 467 | 579 | | | | | | | | 3,187 | |
| Office of Personnel Management | 8,129 | 7,339 | 7,090 | 7,827 | 7,350 | | | | | | | | 45,492 | |
| Small Business Administration | 68 | 66 | 74 | 70 | 79 | -1,303 | | | | | | | -946 | -1,208 |
| Social Security Administration: Federal Old-Age and Survivors Insurance Trust Fund (Off-Budget) | 62,644 | 62,814 | 83,267 | 43,627 | 63,572 | 63,605 | | | | | | | 379,528 | 364,098 |
| Federal Disability Insurance Trust Fund | <u>,-</u> | , | | , | | | | | | | | | 0.0,000 | |
| (Off-Budget) | 12,117 | 11,882 | 18,360 | 6,150 | 12,137 | 12,106 | | | | | | | 72,754 | 72,382 |
| Other | 9,030 | 361 | 9,091 | 312 | | | | | | | | | 28,209 | |
| Independent Agencies: | | | | | | | | | | | | | | |
| Deposit Insurance Fund | 429 | -867 | -2,376 | 83 | 88 | -3,736 | | | | | | | -6,380 | -4,449 |
| FSLIC Resolution Fund | (**) | (**) | 514 | (**) | (**) | (**) | | | | | | | 515 | 5 1 |
| Postal Service: | | | | | | | | | | | | | | |
| Off-Budget: | | | | | | | | | | | | | | |
| Public Enterprise Funds | 305 | 824 | -267 | -288 | 25 | -774 | | | | | | | -175 | |
| Other | 51 | | (**) | 213 | | | | | | | | | 264 | |
| Other | | 41 | | 55 | | | | | | | | | 96 | |
| Tennessee Valley Authority | -8 | 272 | 170 | 9 | -181 | | | | | | | | 243 | |
| Other Undistributed Offsetting Receipts: | 3,136 | 1,627 | 2,625 | 3,167 | 3,378 | 1,497 | | | | | | | 15,430 | 14,955 |
| Employer Share, Employee Retirement | -19,208 | -5,420 | -5,970 | -5,486 | -6,068 | -6,033 | | | | | | | -48,186 | -46,739 |
| Interest Received by Trust Funds | 3,580 | | -64,689 | | -718 | | | | | | | | -64,860 | |
| Rents and Royalties on the Outer Continental Shelf Lands | 12 | , | -255 | 56 | -353 | | | | | | | | -1,150 | |
| Other | (**) | (**) | | (**) | | | | | | | | | (**) | |
| Totals This Year: | | | | | | | | | | | | | | |
| Total Outlays | 347.604 | 269,520 | 364.075 | 258.416 | 361.757 | 335.891 | | | | | | | 1,937,262 | |
| (On-Budget) | | 195,509 | | | | | | | | | | | 1,552,774 | |
| · · · · · · · · · · · · · · · · · · · | | | | | | | | | | | | | | |
| (Off-Budget) | | 74,011 | | | | | | | | | | | 384,488 | |
| Total-Surplus (+) or Deficit (-) | | -64,552 | | | | | | | | | | | -461,044 | |
| (On-Budget) | -126,178 | -50,069 | -16,810 | 21,274 | -179,555 | -107,912 | | | | | | | -459,250 | |
| (Off-Budget) | -10,380 | -14,483 | 2,366 | 33,890 | -13,055 | -131 | | | | | | | -1,793 | |
| Total Borrowing from the Public | -55,980 | 524,795 | 83,393 | -14,755 | 127,058 | 138,698 | | | | | | | 803,209 | 307,271 |
| Total-Outlays Prior Year | 334,432 | 248,254 | 333,463 | 324,289 | 331,738 | 287,105 | | | | | | | | 1,859,280 |
| (On-Budget) | | | · · | <u> </u> | | 214,910 | | | | | | | | 4 400 044 |
| | | | | | | | | | | | | | | |
| (Off-Budget) | | | | | | 72,195 | | | | | | | | |
| Total-Surplus (+) or Deficit (-) Prior Year | | -56,818 | | | | -52,918 | | | | | | | | |
| (On-Budget) | | | · · | <u> </u> | | -56,128 | | | | | | | | -445,896 |
| (Off-Budget) | -10,663 | -13,471 | 33,159 | 6,208 | -12,028 | 3,210 | | | | | | | | 6,415 |

... No Transactions

(**) Less than absolute value of \$500,000

Table 8. Trust Fund Impact on Budget Results and Investment Holdings as of March 31, 2016 [\$ millions]

| Classification | | This Month | | Fise | cal Year to D | ate | Securities Held as Investments Current Fiscal Year | | | |
|---|----------|------------|----------|-----------|---------------|----------|---|------------|------------|--|
| | D | | | | | | Begini | ning of | Close of | |
| | Receipts | Outlays | Excess | Receipts | Outlays | Excess | This Year | This Month | This Month | |
| | | | | | | | | | | |
| Trust Receipts, Outlays, and Investments Held: | | | | | | | | | | |
| Airport and Airway | 1,183 | 1,185 | -2 | 6,501 | 6,889 | -388 | 12,716 | 12,974 | 12,924 | |
| Black Lung Disability | 46 | 17 | 29 | 253 | 87 | 167 | | | | |
| Federal Disability Insurance | 14,023 | 12,106 | 1,917 | 66,356 | 72,754 | -6,398 | 41,638 | 33,553 | 35,366 | |
| Federal Employees Life and Health | | -15 | 15 | | -894 | 894 | 66,979 | 67,864 | 67,880 | |
| Federal Employees Retirement | 2,911 | 6,924 | -4,013 | 31,555 | 41,894 | -10,340 | 750,505 | 884,784 | 880,772 | |
| Federal Hospital Insurance | 23,324 | 26,787 | -3,462 | 136,016 | 141,427 | -5,411 | 195,458 | 194,221 | 189,782 | |
| Federal Old-Age and Survivors Insurance | 60,784 | 63,605 | -2,821 | 384,221 | 379,528 | 4,693 | 2,766,649 | 2,774,328 | 2,771,358 | |
| Federal Supplementary Medical Insurance | 48,202 | 32,805 | 15,398 | 205,197 | 188,998 | 16,199 | 66,128 | 69,841 | 85,093 | |
| Hazardous Substance Superfund | 2 | 23 | -20 | 846 | 484 | 362 | 5,206 | 5,510 | 5,384 | |
| Highways | 3,266 | 3,765 | -500 | 88,903 | 22,834 | 66,068 | 7,667 | 76,120 | 75,839 | |
| Military Advances | 3,021 | 2,694 | 327 | 16,825 | 15,018 | 1,807 | | | | |
| Military Retirement | 2,352 | 4,771 | -2,419 | 94,664 | 28,600 | 66,064 | 530,960 | 601,296 | 598,868 | |
| Railroad Retirement | 644 | 1,227 | -583 | 3,111 | 6,855 | -3,744 | 2,759 | 2,316 | 2,323 | |
| Unemployment | 567 | 3,939 | -3,372 | 17,118 | 19,552 | -2,434 | 44,368 | 45,030 | 41,949 | |
| Veterans Life Insurance | 3 | 116 | -114 | 135 | 495 | -360 | 6,694 | 6,445 | 6,337 | |
| All Other Trust | 752 | -43 | 795 | 3,964 | 2,153 | 1,810 | 25,561 | 26,818 | 27,350 | |
| Total Trust Fund Receipts and Outlays and Investments | | | | | · | | · | | | |
| Held from Table 6-D | 161,080 | 159,905 | 1,175 | 1,055,664 | 926,676 | 128,988 | 4,523,288 | 4,801,100 | 4,801,225 | |
| Less: Interfund Transactions | 61,318 | 61,318 | | 504,854 | 504,854 | | | | | |
| Trust Fund Receipts and Outlays on the Basis of | | | | | | | | | | |
| Tables 4 & 5 | 99,763 | 98,588 | 1,175 | 550,810 | 421,822 | 128,988 | | | | |
| Total Federal Fund Receipts and Outlays | 128,133 | 237,350 | -109,218 | 925,706 | 1,515,738 | -590,032 | | | | |
| Less: Interfund Transactions | 48 | 48 | | 298 | 298 | | | | | |
| Federal Fund Receipts and Outlays on the Basis of | | | | | | | | | | |
| Table 4 & 5 | 128,085 | 237,303 | -109,218 | 925,408 | 1,515,440 | -590,032 | | | | |
| Net Budget Receipts & Outlays | 227,848 | 335,891 | -108,043 | 1,476,218 | 1,937,262 | -461,044 | | | | |

Note: Interfund receipts and outlays are transactions between Federal funds and trust funds such as Federal payments and contributions, and interest and profits on investments in Federal securities. They have no net effect on overall budget

receipts and outlays since the receipt side of such transactions is offset against budget outlays. In this table, Interfund receipts are shown as an adjustment to arrive at total receipts and outlays of trust funds respectively.

Table 9. Summary of Receipts by Source, and Outlays by Function of the U.S. Government, March 2016 and Other Periods [\$ millions]

| [\$ millions] | | | | | | | | | | | |
|--|------------|------------------------|--|--|--|--|--|--|--|--|--|
| Classification | This Month | Fiscal Year to Date | Comparable Period Prior Fiscal Year | | | | | | | | |
| Receipts | | | | | | | | | | | |
| Individual Income Taxes | 77,144 | 674,668 | 641,434 | | | | | | | | |
| Corporation Income Taxes | 33,271 | 121,907 | 132,114 | | | | | | | | |
| Social Insurance and Retirement Receipts: | | | | | | | | | | | |
| Employment and General Retirement | 93,938 | 504,682 | 489,887 | | | | | | | | |
| Unemployment Insurance | 467 | 16,280 | 16,975 | | | | | | | | |
| Other Retirement | 333 | 1,938 | 1,804 | | | | | | | | |
| Excise Taxes | 6,600 | 39,252 | 39,412 | | | | | | | | |
| Estate and Gift Taxes | 1,601 | 10,224 | 8,911 | | | | | | | | |
| Customs Duties | 2,873 | 17,674 | 17,416 | | | | | | | | |
| Miscellaneous Receipts | 11,622 | 89,596 | 71,847 | | | | | | | | |
| Total | 227,848 | 1,476,218 | 1,419,800 | | | | | | | | |
| Net Outlays | | | | | | | | | | | |
| National Defense | 54,413 | 299,056 | 298,675 | | | | | | | | |
| International Affairs | 3,685 | 22,174 | 28,453 | | | | | | | | |
| General Science, Space, and Technology | 2,375 | 14,704 | 14,190 | | | | | | | | |
| Energy | 489 | 1,605 | 3,515 | | | | | | | | |
| Natural Resources and Environment | 3,327 | 18,424 | 16,171 | | | | | | | | |
| Agriculture | 447 | 20,855 | 19,022 | | | | | | | | |
| Commerce and Housing Credit | -11,205 | -12,261 | -18,651 | | | | | | | | |
| Transportation | 7,184 | 42,170 | 40,852 | | | | | | | | |
| Community and Regional Development | 1,486 | 9,729 | 11,535 | | | | | | | | |
| Education, Training, Employment, and Social Services | 9,068 | 53,970 | 51,704 | | | | | | | | |
| Health | 48,800 | 250,918 | 232,556 | | | | | | | | |
| Medicare | 47,889 | 280,325 | 268,535 | | | | | | | | |
| Income Security | 53,228 | 286,729 | 287,027 | | | | | | | | |
| Social Security | 75,698 | 452,261 | 436,477 | | | | | | | | |
| Veterans Benefits and Services | 14,233 | 83,520 | 78,719 | | | | | | | | |
| Administration of Justice | 4,928 | 28,183 | 26,702 | | | | | | | | |
| General Government | 2,145 | 7,998 | 5,979 | | | | | | | | |
| Net Interest | 23,884 | 126,239 | 106,829 | | | | | | | | |
| Undistributed Offsetting Receipts | -6,185 | -49,335 | -49,010 | | | | | | | | |
| Total | 335,891 | 1,937,262 | 1,859,280 | | | | | | | | |

Explanatory Notes

1. Flow of Data into Monthly Treasury Statement

The Monthly Treasury Statement (MTS) is assembled from data in the central accounting system. The major sources of data include monthly accounting reports by Federal entities and disbursing officers, and daily reports from the Federal Reserve banks. These reports detail accounting transactions affecting receipts and outlays of the Federal Government and off-budget Federal entities, and their related effect on the assets and liabilities of the U.S. Government. Information is presented in the MTS on a modified cash basis.

2. Notes on Receipts

Receipts included in the report are classified into the following major categories: (1) budget receipts and (2) offsetting collections (also called applicable receipts). Budget receipts are collections from the public that result from the exercise of the Government's sovereign or governmental powers, excluding receipts offset against outlays. These collections, also called governmental receipts, consist mainly of tax receipts (including social insurance taxes), receipts from court fines, certain licenses, and deposits of earnings by the Federal Reserve System. Refunds of receipts are treated as deductions from gross receipts.

Offsetting collections are from other Government accounts or the public that are of a business-type or market-oriented nature. They are classified into two major categories: (1) offsetting collections credited to appropriations or fund accounts, and (2) offsetting receipts (i.e., amounts deposited in receipt accounts). Collections credited to appropriation or fund accounts normally can be used without appropriation action by Congress. These occur in two instances: (1) when authorized by law, amounts collected for materials or services are treated as reimbursements to appropriations and (2) in the three types of revolving funds (public enterprise, intra governmental, and trust); collections are netted against spending, and outlays are reported as the net amount.

Offsetting receipts in receipt accounts cannot be used without being appropriated. They are subdivided into two categories: (1) proprietary receipts - these collections are from the public and they are offset against outlays by agency and by function, and (2) intra governmental funds - these are payments into receipt accounts from Governmental appropriation or fund accounts. The transactions may be intrabudgetary when the payment and receipt both occur within the budget or from receipts from off-budget Federal entities in those cases where payment is made by a Federal entity whose budget authority and outlays are excluded from the budget totals.

Intrabudgetary transactions are subdivided into three categories: (1) interfund transactions, where the payments are from one fund group (either Federal funds or trust funds) to a receipt account in the other fund group; (2) Federal intrafund transactions, where the payments and receipts both occur within the Federal fund group; and (3) trust intrafund transactions, where the payments and receipts both occur within the trust fund group.

Offsetting receipts are generally deducted from budget authority and outlays by function, by subfunction, or by agency. There are four types of receipts, however, that are deducted from budget totals as undistributed offsetting receipts. They are: (1) agencies' payments (including payments by off-budget Federal entities) as employers into employees retirement funds, (2) interest received by trust funds, (3) rents and royalties on the Outer Continental Shelf lands, and (4) other interest (i.e., interest collected on Outer Continental Shelf money in deposit funds when such money is transferred into the budget).

3. Notes on Outlays

Outlays are generally accounted for on the basis of checks issued, electronic funds transferred, or cash payments made. Certain outlays do not require issuance of cash or checks. An example is charges made against appropriations for that part of employees' salaries withheld for taxes or savings bond allotments - these are counted as payments to the employee and credits for whatever purpose the money was withheld. Outlays are stated net of offsetting collections (including receipts of revolving and management funds) and of refunds. Interest on the public debt (public issues) is recognized on the accrual basis. Federal credit programs subject to the Federal Credit Reform Act of 1990 use the cash

basis of accounting and are divided into two components. The portion of the credit activities that involve a cost to the Government (mainly subsidies) is included within the budget program accounts. The remaining portion of the credit activities are in non-budget financing accounts. Outlays of off-budget Federal entities are excluded by law from budget totals. However, they are shown separately and combined with the on-budget outlays to display total Federal outlays.

4. Processing

The data on payments and collections are reported by account symbol into the central accounting system. In turn, the data are extracted from this system for use in the preparation of the MTS.

There are two major checks which are conducted to assure consistency of the data reported:

- 1. Verification of payment data. The monthly payment activity reported by Federal entities on the Statements of Transactions is compared to the payment activity of Federal entities as reported by disbursing officers.
- 2. Verification of collection data. Reported collections appearing on Statements of Transactions are compared to deposits as reported by Federal Reserve Banks.

5. Other Sources of Information About Federal Government Financial Activities

- A Glossary of Terms Used in the Federal Budget Process, 2005
 (Available from the U.S. Government Accountability Office, at calling 202-512-6000. This glossary provides a basic reference document of standardized definitions of terms used by the Federal Government in the budget making process).
- Daily Treasury Statement (Available on the internet at http://www.fms.treas.gov/dts/). The Daily Treasury Statement is published each working day of the Federal Government and provides data on the cash and debt operations of the Treasury.
- Monthly Statement of the Public Debt of the United States (Available
 on the internet at http://www.treasurydirect.gov/govt/reports/pd/
 mspd/mspd.htm). This publication provides detailed information
 concerning the public debt.
- Treasury Bulletin (Available from GPO, Washington, D.C. 20401 on a subscription or single copy and on the internet at https://fiscal.treasury.gov/reports-statements/treasury-bulletin/).
 Quarterly, contains a mix of narrative, tables, and charts on Treasury issues, Federal financial operations, international statistics, and special reports.
- Budget of the United States Government, Fiscal Year 20_ (Available from GPO, Washington, D.C. 20401 on a subscription basis only and on the internet at http://www.access.gpo.gov/usbudget). This publication is a single volume which provides budget information and contains:
 - Appendix, The Budget of the United States Government, FY
 - The United States Budget in Brief, FY 20__
 - Analytical Perspectives
 - Historical Tables
- Combined Statement of Receipts, Outlays, and Balances of the United States Government (Available from Bureau of the Fiscal Service, U.S. Department of Treasury, Washington, D.C. 20227 and on the internet at http://www.fiscal.treasury.gov/fsreports/ rpt/ combStmt/combStmt_home.htm). This report includes budgetary results at the summary level and presents individual receipt and appropriation accounts at the detail level.

Scheduled Release

The release date for the April 2016 Statement will be 2:00 p.m. EST May 11, 2016.

Internet service subscribers can access the current issue of the Monthly Treasury Statement through the Bureau of the Fiscal Service's website:

 $http://www.fiscal.treasury.gov/fsreports/rpt/mthTreasStmt/mthTreasStmt_home.htm$