
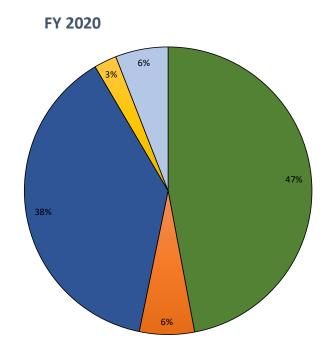
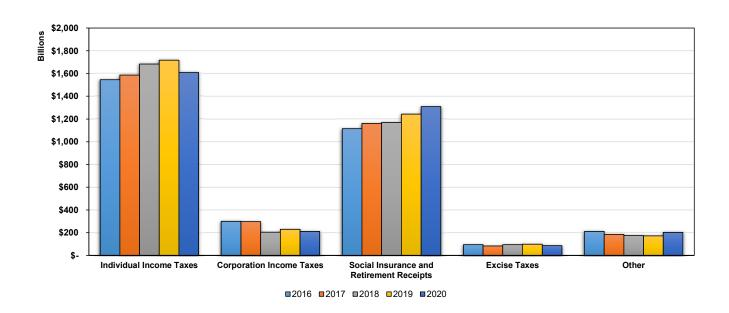
RECEIPTS BY SOURCE - SUMMARY

Total receipts for the United States Government in fiscal year 2020 were \$3,420.0 billion, a decrease of 1.2 percent or \$42.3 billion below the amount from fiscal year 2019. The chart below shows total receipts divided by source.







RECEIPTS BY SOURCE - SUMMARY

IN MILLIONS OF DOLLARS

Changes in receipts by source are discussed briefly in the text below. The table that follows depicts the amount of receipts for fiscal years 2020 and 2019 by source, including the amount and percentage of changes from fiscal year 2019.

- . Individual Income Taxes were \$1,608.7 billion in fiscal 2020, a decrease of 6.4 percent or \$109.2 billion below the prior fiscal year.
- . Corporation Income Taxes were \$211.8 billion in fiscal 2020, a decrease of 8.0 percent or \$18.4 billion below the prior fiscal year.
- . Social Insurance and Retirement Receipts were \$1,310.0 billion in fiscal year 2020, an increase of 5.4 percent or \$66.8 billion above the prior fiscal year.
 - . Employment and General Retirement contributions were \$1,261.7 billion in fiscal year 2020, an increase of 5.4 percent or \$64.3 billion above the prior fiscal year.
 - . Unemployment Insurance receipts were \$43.1 billion in fiscal year 2020, an increase of 5.3 percent or \$2.2 billion above the prior fiscal year.
 - . Other Retirement contributions were \$5.2 billion in fiscal year 2020, an increase of 8.6 percent or \$0.4 billion above the prior fiscal year.
- . Excise Taxes were \$86.8 billion in fiscal 2020, a decrease of 12.3 percent or \$12.1 billion below the prior fiscal year.
- . **Other,** including estate and gift taxes, customs duties, and miscellaneous receipts were \$202.7 billion in fiscal year 2020, an increase of 17.8 percent or \$30.6 billion above the prior fiscal year.
 - . Estate and Gift Taxes were \$17.6 billion in fiscal 2020, an increase of 5.7 percent or \$1.0 billion above the prior fiscal year.
 - Customs Duties were \$68.6 billion in fiscal 2020, a decrease of 3.2 percent or \$2.2 billion below the prior fiscal year.
 - . Miscellaneous Receipts were \$116.5 billion in fiscal 2020, an increase of 37.7 percent or \$31.9 billion above the prior fiscal year.

	FY 2020	FY 2019	Amount Change	Percent Change
Individual Income Taxes	1,608,662	1,717,858	-109,196	-6.4
Corporation Income Taxes	211,845	230,245	-18,400	-8.0
Social Insurance and Retirement Receipts:				
Employment and General Retirement	1,261,650	1,197,394	64,256	5.4
Unemployment Insurance	43,104	40,934	2,170	5.3
Other Retirement	5,201	4,787	414	8.6
Total Social Insurance and Retirement Receipts	1,309,954	1,243,115	66,840	5.4
Excise Taxes	86,782	98,915	-12,133	-12.3
Other:				
Estate and Gift Taxes	17,624	16,672	953	5.7
Customs Duties	68,550	70,784	-2,234	-3.2
Miscellaneous Receipts	116,538	84,637	31,901	37.7
Total Other	202,712	172,092	30,620	17.8
Total Receipts	3,419,955	3,462,223	-42,268	-1.2

Details may not add to totals due to rounding.