# OTCnet Presents: User Provisioning and Other Enhancements for OTCnet Release 4.8

#### To join today's session:



MS Teams Link: <a href="https://events.teams.microsoft.com/event/a6ba86bf-4acd-45be-b0e1-afca36985c60@d5fe813e-0caa-432a-b2ac-d555aa91bd1c">https://events.teams.microsoft.com/event/a6ba86bf-4acd-45be-b0e1-afca36985c60@d5fe813e-0caa-432a-b2ac-d555aa91bd1c</a>

Or



Dial-in to set-up audio

Conference Line: +1 (804) 394-5686 Conference Code: 539774284#



We ask that you enter your questions throughout the presentation into the chat. There will be a 10-minute **Question and Answer session** at the end of the webinar.




During the Question & Answer session, use the **Teams** chat box and direct your question to '**Everyone**'. Include your name, agency, bureau, and email address.

## Please note this webinar will be recorded We will begin shortly





#### **OTCnet Presents: User Provisioning and Other Enhancements** for OTCnet Release 4.8







#### **Introduction: The OTCnet Team**

#### **Shanelle Gray**

Deployment Specialist

#### Valya Nikolova

Training Lead

#### **Nabil Lothae**

Senior Specialist











## Agenda

Timing	Topic
5 minutes	Overview to R4.8 Enhancements
10 minutes	User Provisioning and Other Enhancements
5 minutes	Updates on the Fiscal Service 25-by- 25 initiative
3 minutes	Key Takeaways and What's Next
10 minutes	Question & Answer Session
2 minutes	Closing Remarks









### **Overview to R4.8 Enhancements**

(5 Minutes)







#### **Overview**

The U.S. Treasury Bureau of the Fiscal Service (Fiscal Service) Over the Counter Division (OTCD) is updating the Over-the-Counter Channel Application (OTCnet) to Release 4.8 in February 2024, which introduces updates that impact the user experience.

The objectives of today's webinar are:

- Describe user-facing changes made to systems during Release 4.8.
- Discuss updates on the Fiscal Service 25-by-25 initiative.
- Provide you with an opportunity to interact and ask questions.







#### **Poll Question**

#### What role best describes you as an OTCnet user?

- Primary Local Security Administrator (PLSA)/Local
   Security Administrator (LSA)
- Check Capture Operator/Lead
- Card Operator
- Deposit Preparer/Approver
- Accounting Specialist
- Other (type in the chat)







#### **Overview to R4.8 Enhancements**

**User Provisioning Updates** 

**Support for the M440 Card Terminal** 

**OTCnet Local Bridge Upgrade (v2.6.0.2)** 







# User Provisioning and Other Enhancements

(10 Minutes)







#### Importing User Identity to **OTCnet**

- PLSAs/LSAs will be able to import the user identity to OTCnet
  - After creating an identity for a user and requesting user access for them in SailPoint, and
  - After the user access request is approved by another PLSA/LSA
- Then the PLSA or LSA will add the authorized endpoint(s) and role(s) to the user in OTCnet.

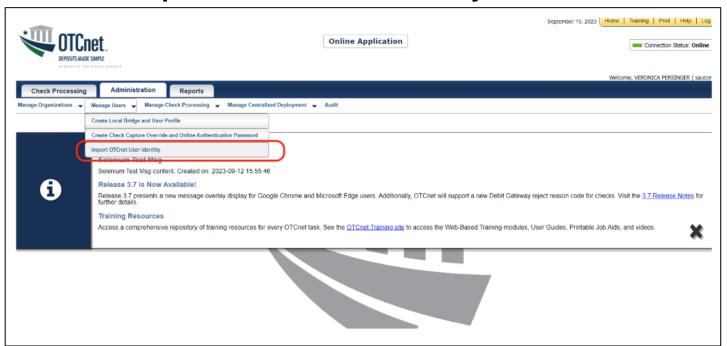






#### Importing User Identity to OTCnet, Continued

 From the OTCnet Home page>Administration>Manage Users, select the Import OTCnet User Identity button.









#### Importing User Identity to OTCnet, Continued

- On the Import OTCnet User Identity page, enter one or more email addresses of the users (separated by a space, comma, semicolon, or a new line) whose identity will be imported.
- Then select the Import User button.

Location: Hume>>Administration>>Menage Uses>>Import OTCnet User Identity				
Import OTCnet User Identity				
Users must be setup in SailPoint and assigned to HLO(s) before they can be imported to OTCnet. Please enter the users' email address(es) separated by space, comma, semicolon, and/or new line to import the user identity.				
mail Address(es):				
	Cancel Import User			
Rules of Behavior   Privacy Statement   Accessibility Statement   Contact   Text Version   About				
Fiscal Service				










#### Importing User Identity to OTCnet, Continued

- A confirmation page displays alerting that the user identity has been imported and/or if there are errors.
- Select the OK button to return to the OTCnet homepage or the Fix Errors and Reimport button to navigate back to the importing OTCnet user page to fix the errors.





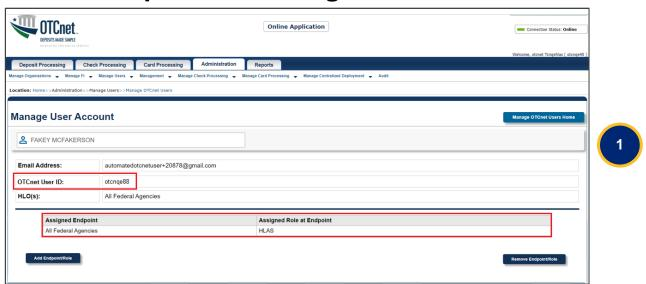






#### **Manage User Account**

- The Manage User Account screen will display read-only information that includes:
  - The OTCnet User ID, and
  - The current endpoint/role assignments.



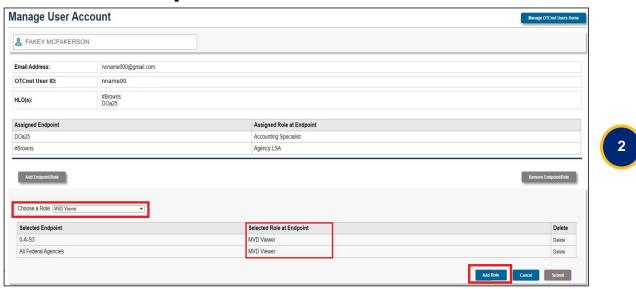






#### **Manage User Account, Continued**

- You can select up to **10 roles** per request.
- You can add another role by selecting the **Add Role** button on the Add/Remove Endpoint screen. The new role will be added to the Selected Role at Endpoint field.









#### **Access Approval Request**

 The Access Approval Request screen will display the current endpoint/role assignments in addition to the endpoint/role selections for review.

ep 1 of 2: Review User Requ	est		
Please review the request be	low. If approved, you will be directed to the confirmati	on page. If rejected, please include comments before submitting. The requestor will be notified of your decision after you have completed all steps.	
Request Type:	Access Approval		
Request ID #:	800		
Request Description:	OTC Endpoints and roles were added to the user's account.		
Requestor:	Auto Testten		
Requestee:	Name, Last Name		
Current Endpoint/Role Assign			
	iments	Assigned Role at Endpoint	
Assigned Endpoint	iments	Assigned Role at Endpoint Deposit Approver	
Assigned Endpoint	imens		
Assigned Endpoint NIST	imenis		
Assigned Endpoint  NIST  Selections for Review  Assigned Endpoint	imens	Deposit Approver  Assigned Role at Endpoint	
Assigned Endpoint  NIST  Selections for Review  Assigned Endpoint	imens	Deposit Approver	
Assigned Endpoint  NIST  Selections for Review	Aug 23, 2023 04 47 PM EDT	Deposit Approver  Assigned Role at Endpoint	
Assigned Endpoint  NIST  Selections for Review Assigned Endpoint Cost Accounting Section		Deposit Approver  Assigned Role at Endpoint	
Assigned Endpoint NIST  Selections for Review Assigned Endpoint Cost Accounting Section  Time Submitted:	Aug 23, 2023 04 47 PM EDT	Deposit Approver  Assigned Role at Endpoint	
Assigned Endpoint NIST  Selections for Review Assigned Endpoint Cost Accounting Section  Time Submitted:	Aug 23, 2023 04 47 PM EDT Sep 01, 2023 04 47 PM EDT	Deposit Approver  Assigned Role at Endpoint	
Assigned Endpoint NIST  Selections for Review Assigned Endpoint Cost Accounting Section  Time Submitted: Time Due:  Max 4000 Cha Approver	Aug 23, 2023 04 47 PM EDT Sep 01, 2023 04 47 PM EDT	Deposit Approver  Assigned Role at Endpoint	
Assigned Endpoint NIST  Selections for Review Assigned Endpoint Dost Accounting Section Time Submitted: Time Due:  Max 4000 Cha	Aug 23, 2023 04 47 PM EDT Sep 01, 2023 04 47 PM EDT	Deposit Approver  Assigned Role at Endpoint	
Assigned Endpoint NIST  Selections for Review Assigned Endpoint Cost Accounting Section  Time Submitted: Time Due:  Max 4000 Cha Approver	Aug 23, 2023 04 47 PM EDT Sep 01, 2023 04 47 PM EDT	Deposit Approver  Assigned Role at Endpoint	





#### **Knowledge Check**

PLSAs/LSAs will import the user identity to OTCnet after creating an identity for a user and requesting user access for them in SailPoint.

- True
- False







#### **Verifone M440 Card Terminal**

- R4.8 supports a new Verifone card terminal system: M440.
- For more information on hardware, please reach out to the OTCnet Agency Adoption Team via the information provided.

#### **OTCnet Agency Adoption**

Email: FiscalService.OTCDeployment@citi.com

Phone: (703) 377- 5586

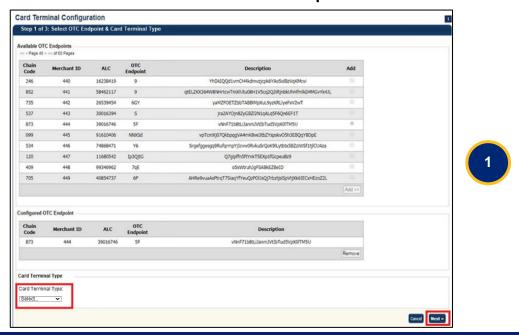






#### **Card Terminal Configuration**

- When you register a card terminal, you must select the Card Terminal
  Type from the dropdown at the bottom of the page.
- Select M440 or MX925 from the new dropdown menu.



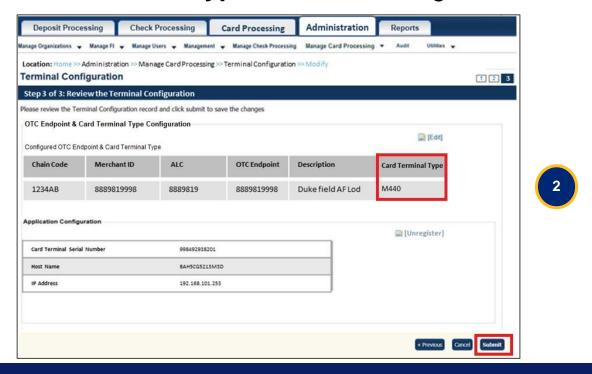






#### Card Terminal Configuration, Continued

- The final step will direct you to the Terminal Configuration page.
- Review the **card terminal type** before selecting the **Submit** button.







#### **Card Terminal Configuration Tips**

#### When you try to:

Refund a transaction on the Card Transaction History Details page;

#### OR

Perform a card transaction on the **Process Payment** page;

with a different card terminal than the configured one, you will get an error message:

"Registration was not found/valid, or the terminal is offline/busy."

If you have a terminal model saved in Card Terminal Configuration but have a different physical card terminal connected:

The registration will fail, and you will get an error message at the top of the screen:

"Card terminal Merchant ID does not match the Merchant ID of the configured endpoint or terminal type does not match the elected type.

Please select **Previous** to restart Terminal Configuration."



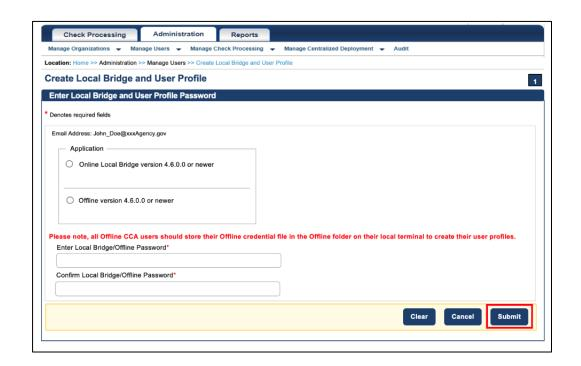




#### **OTCnet Local Bridge Upgrade**

#### **OTCnet Local Bridge Upgrade**

- Verifone MX925 or M440
   card terminals require an
   upgrade to OLB v2.6.0.2
   before it can be used after
   Release 4.8 is
   implemented.
- OLB v.2.6.0.2 will work with:
  - Java 8, 11, 17, and
     21 in the Online application
  - Java 8 in the Offline application







#### **OTCnet Local Bridge Upgrade**

#### For more information on upgrading your OLB, visit the resources:

- <u>Download, Install, and Upgrade the</u>
   <u>OTCnet Local Bridge (OLB) Application</u>
   Training Module
- Upgrade the OTCnet Local Bridge (OLB)
   Application Printable Job Aid
- OTCnet Local Bridge (OLB) Application FAQ
- Release 4.8 System Requirements Guides
  - General System Requirements Guide
  - Kiosk System Requirements Guide
- 4.8 Release Notes



If you have questions or concerns, **contact** the OTCnet Customer Support Team.

OTCnet Customer Support Team Toll free phone: 866-945-7920

DSN phone: 510-428-6824, Options 1, 3, 4

Email:

FiscalService.OTCChannel@citi.com

For the latest OTCnet news and updates, please visit the OTCnet Home Page.







#### **Knowledge Check**

The OTCnet Local Bridge upgrade is essential for check processing transactions.

- o True
- False







#### **Training Resources**

For more information, refer to the updated training products on the <u>OTCnet Training Site</u>.

User Guides	Printable Job Aids	Web-Based Modules
Administration, Chapter 3. Managing User Accounts	<ul> <li>Import User Identity to OTCnet (NEW)</li> <li>Add an Endpoint/Role for a User in OTCnet</li> <li>Remove an Endpoint/Role for a User in OTCnet</li> <li>Approve or Reject an Endpoint/Role (or a Removal of an Endpoint/Role)</li> </ul>	<ul> <li>03.04 Import User Identity to OTCnet (NEW)</li> <li>03.05 Add or Remove Endpoint Role</li> <li>03.06 Approve or Reject Endpoint Role Request</li> </ul>
Administration, Chapter 8. Configuring Card Terminal Processing Settings	<ul> <li>Register a Card Terminal</li> <li>Unregister a Card Terminal</li> <li>View Card Terminal Configuration</li> </ul>	06.01 Card Terminal Configuration





# Treasury General Account (TGA) 25-by-25 Initiative

(5 Minutes)





#### Treasury General Account (TGA) 25-by-25 Initiative

#### User Feedback on the Use of Deposit Processing (from 2023) Annual OTCnet Survey)

- The results were split 50/50 on continued use of deposit processing:
  - The main reasoning for not using it is familiarity or convenience of this processing method.
  - Other responses identified lack of resources or rare cases of check capture equipment malfunction.
- The results also show that:
  - Most general users of OTCnet are not aware of the TGA initiative as of early 2023.
  - However, the majority of main POC agency users are aware.







### net Poll Question

Are you considering moving away from deposit processing per the TGA 25 by 25 initiative?

- Yes
- o No
- Not sure







#### **Treasury General Account (TGA)** 25-by-25 Initiative

- The U.S. Treasury strongly recommend agencies move away from collecting cash/checks and towards electronic solutions for collections such as:
  - Pay.Gov
  - Online Bill Payment
  - ACH Credit/Debit
  - Mobile/Digital Wallet
- In mid-2024, OTCnet has plans to make the **detailed breakdown** of each deposit mandatory.
  - All agencies are encouraged to begin breaking down the denominations of their deposits prior to these changes to allow for a smoother transition.
  - Please utilize **Mobile or OTCnet Check Capture** to electronically scan checks instead of depositing at a TGA bank.
- For any assistance on this transition, please contact your mailto:ARM@fiscal.treasury.gov to discuss your agency's electronic collections options.





# Treasury General Account (TGA) 25-by-25 Initiative

#### **Action Needed**

- Fiscal Service has established June 30, 2025, as the expected transition end date of your agency's paper-based collections to one or more of Fiscal Services' many electronic solutions.
- The OTCnet Deployment team is ready to assist with your agency's transitions and provide further information on our various electronic solutions.

This initiative is in support of the **Bureau's No Cash No Check Policy**, and we encourage your agency to adopt this policy in full as we move toward the goal of an all-electronic Treasury!





#### **Additional Resources**

For more information, refer to the details on

No-Cash No-Check Guidance on this site:

Instructions for Federal Entities to Deposit Domestic Checks and Cash





## **Key Takeaways and What's Next**

(3 Minutes)





#### Key Takeaways

- PLSAs/LSAs will:
  - Import the email address of a new user to OTCnet.
  - Select up to 10 roles when assigning roles to users in OTCnet.
- Additional data (read only) is added on screens:
  - OTCnet User ID and existing endpoint/role assignments on the Manage User Account page
  - Existing endpoint/role assignments on the Access Approval Request screen
- Verifone M440 Card Terminal is now available.
- The **OTCnet Local Bridge** is upgraded to v2.6.0.2.





#### What's Next

#### **Release 5.0 OTCnet Cloud Migration**

- OTCnet will migrate to the Azure Platform as a Service Cloud (PaaS) environment starting with Release 5.0 (from 2024 to 2026).
- The process will involve upgrading the application to adopt cloud capabilities to realize tangible benefits during the migration.



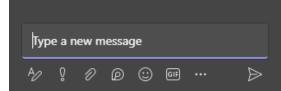
The transition <u>will not require user-facing</u> changes.







(10 Minutes)









### **Closing Remarks**

(2 Minutes)







## Additional Information and Upcoming Webinars

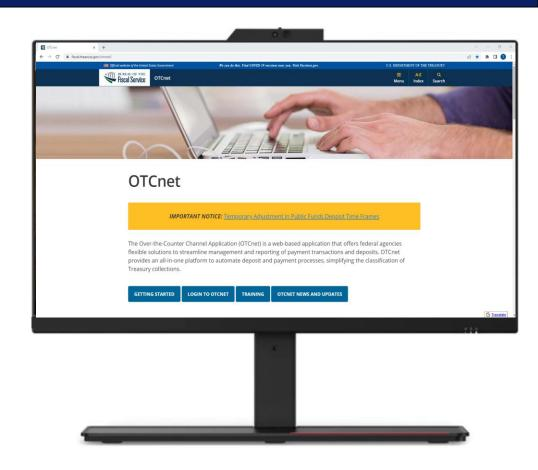
A copy of this presentation as well as other resources will be sent to you by email.

For the most up to date OTCnet news, check out the OTCnet Home Page.

#### **Upcoming Sessions**



- March 21, 2024
- April 18, 2024
- May 16, 2024







#### **Customer Support**

## Contact Us for Support



#### **The OTCnet Customer Support Team**

(866) 945-7920

DSN: (510) 428-6824, option 2

Fiscalservice.OTCChannel@citi.com









#### Follow up Survey

#### Follow up Survey



Thanks for joining us today to learn about the Release 4.8 application enhancements!

We appreciate your participation.

Please take a few minutes to share your thoughts on the webinar using the **link** below.

<u>Post-Webinar Survey on Release 4.8 Series</u> (office.com)



