ERVICE *

BUREAU

THE FIS

Final Monthly Treasury Statement

of Receipts and Outlays of the United States Government

For Fiscal Year 2016 Through September 30, 2016, and Other Periods

Highlight


The issue includes the final budget results and details a deficit of \$587 billion for Fiscal Year 2016.

Outlays for Military active duty and retirement, Veterans' benefits, Supplemental Security Income, and Medicare payments to Health Maintenance Organizations and prescription drug plans accelerated into September, because October 1, 2016, the normal payment date, fell on a non-business day.

Receipts, Outlays, and Surplus/Deficit for September 2016



Cumulative Receipts, Outlays, and Surplus/Deficit through Fiscal Year 2016



Compiled and Published by

Department of the Treasury

Bureau of the Fiscal Service

	Con	tents	
Summary	Page 2	Receipts/Outlays by Month	Page 31
Receipts	Page 6	Federal Trust Funds/Securities	Page 33
Outlays	Page 7	Receipts by Source/Outlays by Function	Page 34
Means of Financing	Page 21	Explanatory Notes	Page 35

Introduction

The Monthly Treasury Statement of Receipts and Outlays of the United States Government (MTS) is prepared by the Bureau of the Fiscal Service, Department of the Treasury and, after approval by the Fiscal Assistant Secretary of the Treasury, is normally released on the 8th workday of the month following the reporting month. The publication is based on data provided by Federal entities, disbursing officers, and Federal Reserve banks.

AUDIENCE

The MTS is published to meet the needs of those responsible for or interested in the cash position of the Treasury, those who are responsible or interested in the Government's budget results; and individuals and businesses whose operations depend upon or are related to the Government's financial operations.

DISCLOSURE STATEMENT

This statement summarizes the financial activities of the Federal Government and off-budget Federal entities conducted in accordance with the Budget of the U.S. Government, i.e., receipts and outlays of funds, the surplus or deficit, and the means of financing the deficit or disposing of the surplus. Information is presented on a modified cash basis; receipts are accounted for on the basis of collections; refunds of receipts are treated as deductions from gross receipts; revolving and

management fund receipts, reimbursements and refunds of monies previously expended are treated as deductions from gross outlays; and interest on the public debt (public issues) is recognized on the accrual basis. Major information sources include accounting data reported by Federal entities, disbursing officers, and Federal Reserve banks.

TRIAD OF PUBLICATIONS

The MTS is part of a triad of Treasury financial reports. The Daily Treasury Statement is published each working day of the Federal Government. It provides data on the cash and debt operations of the Treasury based upon reporting of the Treasury account balances by Federal Reserve banks. The MTS is a report of Government receipts and outlays, based on agency reporting. The Combined Statement of Receipts, Outlays, and Balances of the United States Government is the official publication of the detailed receipts and outlays of the Government. It is published annually in accordance with legislative mandates given to the Secretary of the Treasury.

DATA SOURCES AND INFORMATION

The Explanatory Notes section of this publication provides information concerning the flow of data into the *MTS* and sources of information relevant to the *MTS*.

Table 1. Summary of Receipts, Outlays, and the Deficit/Surplus of the U.S. Government, Fiscal Years 2015 and 2016, by Month

	[\$ millions]		
Period	Receipts	Outlays	Deficit/Surplus (-)
Y 2015			
October	212,719	334,432	121,713
November	191,436	248,254	56,818
December	335,327	333,463	-1,864
January	306,742	324,289	17,546
February	139,388	331,747	192,358
March	234,187	287,105	52,918
April	471,801	315,092	-156,709
May	212,386	296,454	84,068
June	342,933	292,447	-50,487
July	225,493	374,680	149,187
August	210,837	275,248	64,412
September	365,451	¹274,580	-90,871
Year-to-Date	3,248,701	3,687,790	439,089
Y 2016			
October	211,046	347,604	136,558
November	204,968	269,517	64,549
December	349,631	364,075	14,444
January	313,579	258,416	-55,163
February	169,147	361,757	192,610
March	227,848	335,891	108,043
April	438,432	331,977	-106,455
May	224,604	277,111	52,507
June	329,572	323,320	-6,252
July	209,998	322,817	112,819
August	231,327	338,438	107,112
September	356,537	323,178	-33,359
Year-to-Date	3,266,688	3,854,100	587,412

¹ Outlays decreased by \$2 million due to additional reporting by the Department of Commerce

Note: Details may not add to totals due to rounding.

Table 2. Summary of Budget and Off-Budget Results and Financing of the U.S. Government, September 2016 and Other Periods

	[\$ mill	ions]			
Classification	This Month	Current Fiscal Year to Date	Budget Estimates Full Fiscal Year ¹	Comparable Prior Period Year to Date (2015)	Budget Estimates Next Fiscal Year (2017) ¹
Total On-Budget and Off-Budget Results:					
Total Receipts	356,537	3,266,688	3,276,172	3,248,701	3,632,248
On-Budget Receipts	287,022	2,456,509	2,465,992	2,478,330	2,791,385
Off-Budget Receipts	69,515	810,180	810,180	770,372	840,863
Total Outlays	323,178	3,854,100	3,875,970	3,687,790	4,073,170
On-Budget Outlays	248,402	3,077,747	3,099,879	2,944,716	3,259,631
Off-Budget Outlays	74,776	776,353	776,091	743,074	813,539
Total Surplus (+) or Deficit (-)	+33,359	-587,412	-599,798	-439,089	-440,922
On-Budget Surplus (+) or Deficit (-)	+38,620	-621,239	-633,887	-466,387	-468,246
Off-Budget Surplus (+) or Deficit (-)	-5,261	+33,827	+34,089	+27,298	+27,324
Total On-Budget and Off-Budget Financing	-33,359	587,412	599,798	439,089	440,922
Means of Financing:					
Borrowing from the Public	68,480	1,051,823	1,010,960	337,169	572,191
Reduction of Operating Cash, Increase (-)	-64,365	-154,595	-101,284	-40,414	
By Other Means	-37,474	-309,816	-309,878	142,334	-131,269

¹ These estimates are based on the FY 2017 Mid-Session Review, released by the Office of Management and Budget on July 15, 2016.

... No Transactions

Figure 1. Monthly Receipts, Outlays, and Budget Deficit/Surplus of the U.S. Government, Fiscal Years 2015 and 2016 [\$ billions]

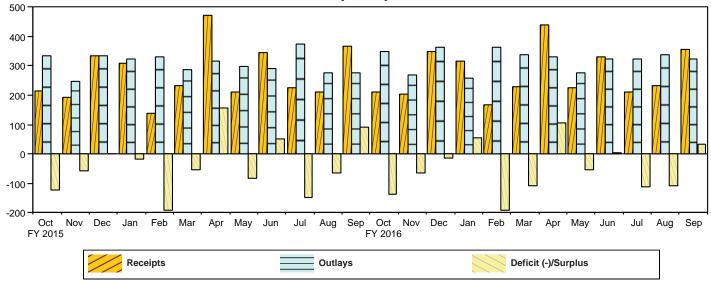


Figure 2. Monthly Receipts, Outlays, and Budget Deficit/Surplus of the U.S. Government, Cumulative, Fiscal Years 2015 and 2016 [\$ billions]

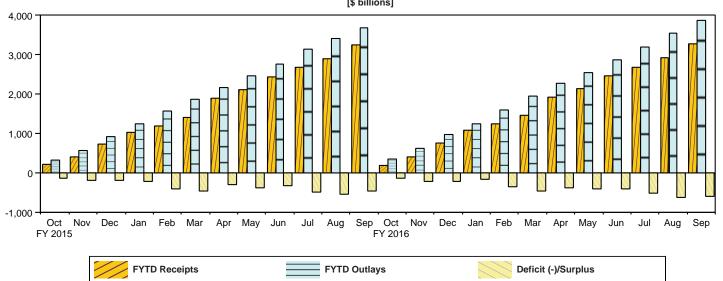


Figure 3. Monthly Receipts of the U.S. Government, by Source, Fiscal Years 2015 and 2016 [\$ billions]

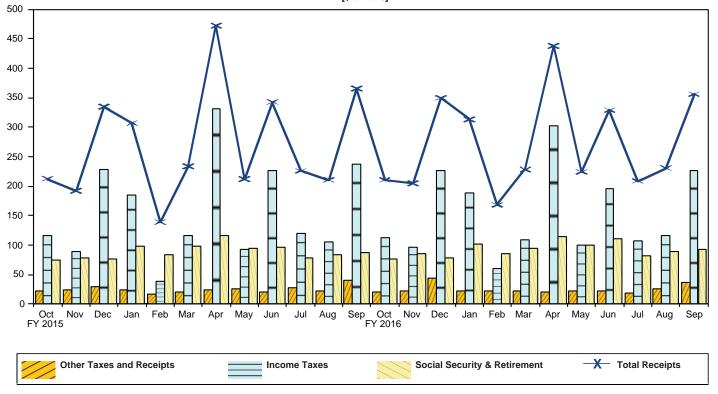


Figure 4. Monthly Outlays of the U.S. Government, by Function, Fiscal Years 2015 and 2016

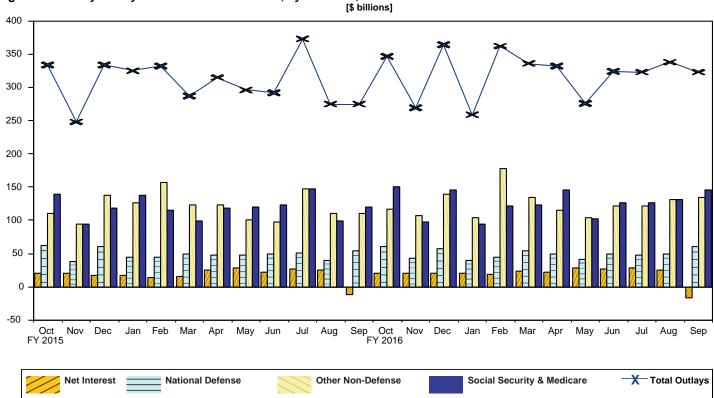


Table 3. Summary of Receipts and Outlays of the U.S. Government, September 2016 and Other Periods [\$ millions]

Budget Receipts		[\$ millions]			
Corporation Income Taxes	Classification		Fiscal Year	Prior Period	Budget Estimates Full Fiscal Year¹
Corporation Income Taxes	Budget Receipts				
	Individual Income Taxes	159,628	1,546,075	1,540,802	1,544,623
Employment and General Retirement (On-Budget) 89,515 810,180 770,372 8 Employment Insurance 487 48,853 51,177 Other Retirement 137 3,955 38,257 Exciso Tavas 22,966 95,045 98,279 Exciso Tavas 1,479 2,1354 19,232 Customs Dufes 3,145 34,837 35,041 Maccellamous Receipts 9,942 1,154,131 16,269 4 Cottom Dufes 356,537 3,266,688 3,248,701 3,2 Cot-Budget) 287,022 2,455,699 2,478,339 2,4 Cot-Budget) 357 4,344 4,329 2 Eugleach County 287,022 2,455,699 2,748,733 2,4 Under Barriament of Commona 357 4,344 4,329 2 Department of Agricultura 6,454 138,162 139,112 1 Department of Commona 2,729 5,742 7,132 1 Department of Education 1,152	Corporation Income Taxes	66,492	299,571	343,797	298,158
Employment and General Retirement (On-Budgert) 22,966 252,126 240,056 2 Ubmerpolyment bussance 497 4,853 3,117 2 Estate and Giff Taxen 1,479 21,354 19,22 1 Estate and Giff Taxen 1,479 21,354 19,23 1 Estate and Giff Taxen 1,479 21,354 19,23 1 Customs Duline 365,57 3,266,88 3,244,071 3,2 Miscellameaus Receipts 365,57 3,266,88 3,244,071 3,2 (Orf-Budget) 287,022 2,455,509 2,478,330 2,4 (Orf-Budget) 357 4,344 4,329 -478,330 2,4 (Orf-Budget) 357 4,344 4,329 -478,330 2,4 (Orf-Budget) 357 4,344 4,329 -478,330 2,4 (Orf-Budget) 63,53 36,51 13,91 4,254 1,32 1,32,4 1,32 1,32 1,32,3 1,32,4 1,32 1,32 1,32	Social Insurance and Retirement Receipts:				
International Insurance 487 48,853 51,177 51,000 50,000 50,851 50,851 50,85	Employment and General Retirement (Off-Budget)	69,515	810,180	770,372	810,180
Chebe Restimement	Employment and General Retirement (On-Budget)	22,966	252,125	240,055	252,014
Ecisia and Gil Taxes	Unemployment Insurance	487	48,853	51,177	49,407
Estate and Gill Taxes	Other Retirement	317	3,905	3,651	3,816
Castons Dulles	Excise Taxes	22,566	95,045	98,279	96,901
Manufaccipins 9,942 15,474 146,295 2,465,205 3,266,785	Estate and Gift Taxes	1,479	21,354	19,232	21,103
Total Receipts 356,527 3,266,888 3,248,701 3,2 C(OF-Budget) 287,922 2,456,509 2,478,330 2,4 C(OF-Budget) 69,515 810,180 770,372 8,8 Budget Outlays 8 8 8 8 Legislative Branch 257 4,344 4,329 1 Department of Agriculture 6,548 138,162 139,112 1 2 <t< td=""><td>Customs Duties</td><td>3,145</td><td>34,837</td><td>35,041</td><td>36,405</td></t<>	Customs Duties	3,145	34,837	35,041	36,405
(On-Budget) 287,022 2,456,509 2,478,330 2,4 (Of-Budget) 69,515 810,180 770,372 8 Sudget Outrays Service of Common Comm	Miscellaneous Receipts	9,942	154,743	146,295	163,565
Contract Contract	Total Receipts	356,537	3,266,688	3,248,701	3,276,172
Legislative Branch 357 4,344 4,329 3,006 3,106 3,107 3,131 3,106 3	(On-Budget)	287,022	2,456,509	2,478,330	2,465,992
Legistarive Branch 357 4,344 4,329 Judicial Branch 723 7,497 7,131 Department of Agriculture 6,548 138,162 139,112 1 Department of Commerce 82,3 9,162 8,954 5 Department of Detenses—Military Programs 67,596 565,364 562,506 5 Department of Education 6,153 76,981 90,031 9 Department of Health and Human Sarvices 113,567 1,102,965 1,227,428 1,1 Department of Housing and Urban Development -3 28,333 35,521 1,234 Department of Housing and Urban Development -3 28,333 35,521 1,244 Department of Usatice 2,330 29,523 26,911 2,444 1,244 Department of Usatice 2,555 41,371 45,218 1,244 1,244 1,244 1,244 1,244 1,244 1,244 1,244 1,244 1,244 1,244 1,244 1,244 1,244 1,244 1,244	(Off-Budget)	69,515	810,180	770,372	810,180
Duckstall Branch	Budget Outlays				
Judicial Branch 723	-	357	4,344	4,329	4,730
Department of Agriculture 6.548 138,162 139,112 1 Department of Commerce 823 9,162 78,984 1 Department of Defense-Military Programs 57,596 565,304 562,506 5 Department of Education 6,153 76,981 90,031 1 Department of Energy 3,288 25,852 25,424 1 Department of Health and Human Services 113,567 1,102,965 1,027,428 1,1 Department of Horberland Security 4,955 45,155 42,564 1 Department of Horberland Security 4,955 45,155 42,564 1 Department of Horberland Security 4,955 45,155 42,547 1 Department of Justice 2,330 29,523 26,911 1 Department of Usitice 2,330 29,523 26,911 1 Department of Usitice 2,330 29,523 26,911 1 Department of Usitice 2,330 29,523 26,911 1 Departmen	Judicial Branch	723		7,131	7,729
Department of Defense-Military Programs 57,596 565,364 562,506 56 Department of Education 6,153 76,981 90,031 Department of Department of Energy 3,288 25,532 25,424 1,000 <td>Department of Agriculture</td> <td>6,548</td> <td></td> <td></td> <td>144,699</td>	Department of Agriculture	6,548			144,699
Department of Education 6.153 76,881 90,031 Department of Energy 3.288 2.5852 2.5,424 Department of Health and Human Services 113,567 1,102,965 1,027,428 1,1 Department of Homeland Security 4,955 45,195 42,564 Department of Housing and Urban Development 3 2,6393 35,521 Department of Housing and Urban Development 3 2,6393 35,521 Department of Housing and Urban Development 3 2,6393 35,521 Department of Housing and Urban Development 3 2,6393 35,521 Department of Housing and Urban Development 3 2,6393 29,523 26,911 Department of Justice 2,330 29,523 26,911 Department of Justice 7,021 29,448 26,495 Department of State 7,021 29,448 26,495 Department of Transportation 9,626 78,19 75,453 Department of Transportation 9,626 78,19 75,453 Department of Transportation 9,626 78,19 75,453 Department of Veterans Affairs 19,109 429,963 402,184 4,400 Other 34,983 96,153 83,443 Department of Veterans Affairs 19,109 429,963 80,883 Other Oveterans Affairs 19,109 19,109 Other Oveterans Affai					10,225
Department of Education 6,153 76,881 90,031 Department of Energy 3,288 25,852 25,424 Department of Health and Human Services 113,567 1,102,965 1,027,428 1,1 Department of Homeland Security 4,955 45,193 45,644 1,24,644 Department of Housing and Urban Development 1-3 26,393 35,521 1 Department of Housing and Urban Development 2-330 29,523 26,111 2,477 1 2,477 3,478 3,438 2,618 3,438 3,618 3,438 3,438 3,433 3,433 3,433 3,433 3,433 3,433 3,433 3,433 3,433 3,433 3,433 3,433 3,433 3,433 3,433	Department of DefenseMilitary Programs	57,596	565,364		565,655
Department of Health and Human Services 113,667 1,02,965 1,027,428 1,1 Department of Homeland Security 4,955 45,195 42,564 42,564 Department of Housing and Urban Development 3 26,393 35,521 Department of Housing and Urban Development 1,137 12,564 12,347 Department of Justice 2,355 41,371 45,218 Department of Justice 2,655 41,371 45,218 Department of Transportation 9,626 78,419 75,453 Department of Urber and Affairs 19,109 429,963 402,184 4 Other 34,983 96,153 83,443 4 Department of Veterans Affairs 21,225 174,018 159,217 1 Chyps of Engineers 826 6,388 6,683 6,683 <tr< td=""><td>· · · · · · · · · · · · · · · · · · ·</td><td></td><td></td><td></td><td>75,663</td></tr<>	· · · · · · · · · · · · · · · · · · ·				75,663
Department of Health and Human Services 113,667 1,102,965 1,027,428 1,11 Department of Housing and Urban Development 3 26,393 35,521 Department of Housing and Urban Development 1,37 12,584 12,347 Department of Husering 1,137 12,584 12,347 Department of Lustice 2,330 29,523 26,911 Department of Lustor 2,655 41,371 45,218 Department of State 7,021 29,448 26,495 Department of Transportation 9,626 78,419 75,453 Department of Transportation 9,626 78,419 75,453 Department of Transportation 9,626 78,419 75,453 Department of the Treasury: 19,109 429,963 402,184 4 Other 34,983 96,153 38,443 4 Department of Veterans Affairs 21,225 174,018 159,217 1 Corps of Engineers 826 6,388 6,683 6,683 Cherice of Personal Management </td <td>Department of Energy</td> <td>3,288</td> <td>25,852</td> <td>25,424</td> <td>25,333</td>	Department of Energy	3,288	25,852	25,424	25,333
Department of Housing and Urban Development -3 26,933 35,521 Department of Interior 1,137 12,584 12,347 Department of Justice 2,330 29,523 26,911 Department of Labor 2,655 41,371 45,218 Department of State 7,021 29,448 26,495 Department of Transportation 9,626 78,419 75,453 Department of the Treasury: 19,109 429,963 40,2184 4 Interest on Treasury Debt Securities (Gross) 19,109 429,963 40,2184 4 Other -34,983 96,153 83,443 1 Department of Veterans Affairs 21,225 174,018 159,217 1 Other Orbidation 826 6,388 6,683 6,683 Other Defense Civil Programs 10,140 64,505 62,966 1 Executive Office of the President 32 395 394 394 394 394 394 394 394 394 394 394		113,567	1,102,965	1,027,428	1,108,457
Department of the Interior 1,137 12,584 12,347 Department of Justice 2,330 29,523 26,911 Department of Labor 2,655 41,371 45,218 Department of State 7,021 29,448 26,495 Department of Transportation 9,626 78,419 75,453 Department of Treasury 19,109 429,963 402,184 4 Other -34,983 96,153 83,443 1 Other -34,983 96,153 83,443 1 Other Defense Civil Programs 10,140 64,505 62,966 Environmental Protection Agency 692 8,729 7,005 Executive Office of the President 32 395 394 General Services Administration 1,701 18,829 18,272 <td< td=""><td>Department of Homeland Security</td><td>4,955</td><td>45,195</td><td>42,564</td><td>44,301</td></td<>	Department of Homeland Security	4,955	45,195	42,564	44,301
Department of Justice 2,380 29,523 26,911 Department of Labor 2,655 41,371 45,218 Department of State 7,021 29,488 26,495 Department of Transportation 9,626 78,419 75,453 Department of Treasury The Treasury Debt Securities (Gross) 19,109 429,963 402,184 4 Other 34,983 96,153 83,443 1 Department of Veterans Affairs 21,225 174,018 159,217 1 Corps of Engineers 826 6,388 6,683 6,683 Other Defense Civil Programs 10,140 64,505 62,966 Environmental Protection Agency 692 8,729 7,005 Executive Office of the President 32 395 394 General Services Administration -193 -735 -889 International Assistance Programs 754 16,241 21,161 National Science Foundation 647 6,904 6,837 Office of Personnel Management 8,99	· · · · · · · · · · · · · · · · · · ·				27,656
Department of Labor 2,655 41,371 45,218 Department of State 7,021 29,448 26,495 Department of Transportation 9,626 78,419 75,453 Department of the Treasury: Interest on Treasury Debt Securities (Gross) 19,109 429,963 402,184 4 Other 34,983 96,153 83,443 1 Department of Veterans Affairs 21,225 174,018 159,217 1 Corps of Engineers 826 6,388 6,683 Other Defense Civil Programs 10,140 64,505 62,966 Environmental Protection Agency 692 8,729 7,005 Executive Office of the President 32 395 394 General Services Administration 1,93 -735 -889 International Assistance Programs 764 16,241 21,161 National Science Foundation 647 6,904 6,837 Validation Programs 1,701 18,829 18,222 National Science Foundation 647 <td>Department of the Interior</td> <td>1,137</td> <td>12,584</td> <td>12,347</td> <td>12,937</td>	Department of the Interior	1,137	12,584	12,347	12,937
Department of State 7,021 29,488 26,495 Department of Transportation 9,666 78,419 75,453 Department of the Treasury: Interest on Treasury Debt Securities (Gross) 19,109 429,963 402,184 44 Other 3-4,983 96,153 83,443 -1 Department of Veterans Affairs 21,225 174,018 159,217 1 Corps of Engineers 826 6,388 6,683 Other Defense Civil Programs 10,140 64,505 62,966 Environmental Protection Agency 692 8,729 7,005 Executive Office of the President 32 395 394 General Services Administration -193 -735 -889 International Assistance Programs 754 16,241 21,161 National Aeronautics and Space Administration 1,701 18,829 18,272 National Science Foundation 467 6,904 6,837 Office of Personnel Management 8,093 91,316 91,735 Small Busine	Department of Justice	2,330	29,523	26,911	31,979
Department of Transportation 9,626 78,419 75,453 78,453 78,451 78,453 78,451 78,453 78,451 78,451 78,453 78,451 78,453 78,451 78,453	Department of Labor	2,655	41,371	45,218	44,246
Department of the Treasury:	Department of State	7,021	29,448	26,495	29,170
Interest on Treasury Debt Securities (Gross)	Department of Transportation	9,626	78,419	75,453	78,288
Other -34,983 96,153 83,443 Department of Veterans Affairs 21,225 174,018 159,217 1 Corps of Engineers 826 6,388 6,683 Other Defense Civil Programs 10,140 64,505 62,966 Environmental Protection Agency 692 8,729 7,005 Executive Office of the President 32 395 394 General Services Administration 193 -735 -889 International Assistance Programs 754 16,241 21,161 National Aeronautics and Space Administration 1,701 18,829 18,272 National Science Foundation 647 6,904 6,837 Office of Personnel Management 8,093 91,316 91,735 Small Business Administration 124 -444 -746 Social Security Administration 85,797 976,783 944,121 9 Independent Agencies 1,769 13,134 13,579 3 Surface Transportation Board 2 28 <	Department of the Treasury:				
Department of Veterans Affairs 21,225 174,018 159,217 17 Corps of Engineers 826 6,388 6,683 10,140 64,505 62,966 10,140 64,505 62,966 10,140 64,505 62,966 10,140 64,505 62,966 10,140 64,505 62,966 10,140 64,505 62,966 10,140 64,505 62,966 10,140 64,505 62,966 10,140 64,505 62,966 10,140 64,505 62,966 10,140 64,505 62,966 10,140 64,505 62,966 10,140 64,505 62,966 10,140 64,505 62,966 10,140 64,505 62,966 10,140 62,006 62,006 10,006 62,006 62,006 10,006 62,006 10,006<	Interest on Treasury Debt Securities (Gross)	19,109	429,963	402,184	431,059
Corps of Engineers 826 6,388 6,683 Other Defense Civil Programs 10,140 64,505 62,966 Environmental Protection Agency 692 8,729 7,005 Executive Office of the President 32 395 394 General Services Administration -193 -735 -889 International Assistance Programs 754 16,241 21,161 National Aeronautics and Space Administration 1,701 18,829 18,272 National Science Foundation 647 6,904 6,837 Office of Personnel Management 8,093 91,316 91,735 Small Business Administration 124 -444 -746 Social Security Administration 85,797 976,783 944,121 9 Surface Transportation Board 2 28 Allowances Undistributed Offsetting Receipts: Interest 475 -146,117 -141,793 -1	Other	-34,983	96,153	83,443	90,237
Other Defense Civil Programs 10,140 64,505 62,966 Environmental Protection Agency 692 8,729 7,005 Executive Office of the President 32 395 394 General Services Administration -193 -735 -889 International Assistance Programs 754 16,241 21,161 National Assistance Programs 754 16,241 21,161 National Assistance Programs 647 6,904 6,837 National Science Foundation 647 6,904 6,837 Volice of Personnel Management 8,093 91,316 91,735 Small Business Administration 124 -444 -746 Social Security Administration 85,797 976,783 944,121 95 Surface Transportation Board 2 28 Independent Agencies -1,769 13,134 13,579 Undistributed Offsetting Receipts:	Department of Veterans Affairs	21,225	174,018	159,217	176,401
Environmental Protection Agency 692 8,729 7,005 Executive Office of the President 32 395 394 General Services Administration -193 -735 -889 International Assistance Programs 754 16,241 21,161 National Aeronautics and Space Administration 1,701 18,829 18,272 National Science Foundation 647 6,904 6,837 Office of Personnel Management 8,093 91,316 91,735 Small Business Administration 124 -444 -746 Social Security Administration 85,797 976,783 944,121 95 Independent Agencies -1,769 13,134 13,579 Surface Transportation Board 2 28 Allowances Undistributed Offsetting Receipts: Undistributed Offsetting Receipts: Other 6,271 -95,251 -115,804	Corps of Engineers	826	6,388	6,683	6,444
Executive Office of the President 32 395 394 General Services Administration -193 -735 -889 International Assistance Programs 754 16,241 21,161 National Aeronautics and Space Administration 1,701 18,829 18,272 National Science Foundation 647 6,904 6,837 Office of Personnel Management 8,093 91,316 91,735 Small Business Administration 85,797 976,783 944,121 95 Social Security Administration 85,797 976,783 944,121 95 Independent Agencies -1,769 13,134 13,579 Surface Transportation Board 2 28 Allowances Undistributed Offsetting Receipts: Interest 475 -146,117 -141,793 -1 Other -6,271 -95,251 -115,804 - Total Outlays 323,178 3,854,100 3,687,	Other Defense Civil Programs	10,140	64,505	62,966	66,112
General Services Administration -193 -735 -889 International Assistance Programs 754 16,241 21,161 National Aeronautics and Space Administration 1,701 18,829 18,272 National Science Foundation 647 6,904 6,837 Office of Personnel Management 8,993 91,316 91,735 Small Business Administration 124 -444 -746 Social Security Administration 85,797 976,783 944,121 9 Independent Agencies -1,769 13,134 13,579 Surface Transportation Board 2 28 Allowances Undistributed Offsetting Receipts: 475 -146,117 -141,793 -1 Other -6,271 -95,251 -115,804 -1 Total Outlays 323,178 3,854,100 3,687,790 3,8 (On-Budget) 248,402 3,077,747 2,944,716 3,0 (Off-Budget) 74,776 776,353	Environmental Protection Agency	692	8,729	7,005	8,700
International Assistance Programs 754 16,241 21,161 National Aeronautics and Space Administration 1,701 18,829 18,272 National Science Foundation 647 6,904 6,837 Office of Personnel Management 8,093 91,316 91,735 Small Business Administration 124 -444 -746 Social Security Administration 85,797 976,783 944,121 99 13,134 13,579 Surface Transportation Board 2 28 1,769 13,134 13,579 Surface Transportation Board 2 28 1,769 1,76	Executive Office of the President	32	395	394	400
National Aeronautics and Space Administration 1,701 18,829 18,272 National Science Foundation 647 6,904 6,837 Office of Personnel Management 8,093 91,316 91,735 Small Business Administration 124 -444 -746 Social Security Administration 85,797 976,783 944,121 9 Independent Agencies -1,769 13,134 13,579 Surface Transportation Board 2 28 Allowances Undistributed Offsetting Receipts: Interest 475 -146,117 -141,793 -1 Other -6,271 -95,251 -115,804 - Total Outlays 323,178 3,854,100 3,687,790 3,8 (On-Budget) 74,776 776,353 743,074 7 Surplus (+) or Deficit (-) +33,359 -587,412 -439,089 -5 (On-Budget) +38,620 -621,239	General Services Administration				-817
National Science Foundation 647 6,904 6,837 Office of Personnel Management 8,093 91,316 91,735 Small Business Administration 124 -444 -746 Social Security Administration 85,797 976,783 944,121 9 Independent Agencies -1,769 13,134 13,579 Surface Transportation Board 2 28 Allowances Undistributed Offsetting Receipts: Interest 475 -146,117 -141,793 -1 Other -6,271 -95,251 -115,804 -1 Total Outlays 323,178 3,854,100 3,687,790 3,8 (On-Budget) 248,402 3,077,747 2,944,716 3,0 (Off-Budget) 74,776 776,353 743,074 7 Surplus (+) or Deficit (-) +33,359 -587,412 -439,089 -5 (On-Budget) +38,620 -621,239	International Assistance Programs		16,241	21,161	16,104
Office of Personnel Management 8,093 91,316 91,735 Small Business Administration 124 -444 -746 Social Security Administration 85,797 976,783 944,121 9 Independent Agencies -1,769 13,134 13,579 Surface Transportation Board 2 28 Allowances Undistributed Offsetting Receipts: 475 -146,117 -141,793 -1 Other -6,271 -95,251 -115,804 -1 Total Outlays 323,178 3,854,100 3,687,790 3,8 (On-Budget) 248,402 3,077,747 2,944,716 3,0 (Off-Budget) 74,776 776,353 743,074 7 Surplus (+) or Deficit (-) +33,359 -587,412 -439,089 -5 (On-Budget) +38,620 -621,239 -466,387 -6	•				19,153
Small Business Administration 124 -444 -746 Social Security Administration 85,797 976,783 944,121 9 Independent Agencies -1,769 13,134 13,579 Surface Transportation Board 2 28 Allowances Undistributed Offsetting Receipts: 475 -146,117 -141,793 -1 Other -6,271 -95,251 -115,804 -1 Total Outlays 323,178 3,854,100 3,687,790 3,8 (On-Budget) 248,402 3,077,747 2,944,716 3,0 (Off-Budget) 74,776 776,353 743,074 7 Surplus (+) or Deficit (-) +33,359 -587,412 -439,089 -5 (On-Budget) +38,620 -621,239 -466,387 -6					6,895
Social Security Administration 85,797 976,783 944,121 99 Independent Agencies -1,769 13,134 13,579 Surface Transportation Board 2 28 Allowances Undistributed Offsetting Receipts: 475 -146,117 -141,793 -1 Other 6,271 -95,251 -115,804 -1 Total Outlays 323,178 3,854,100 3,687,790 3,8 (On-Budget) 248,402 3,077,747 2,944,716 3,0 (Off-Budget) 74,776 776,353 743,074 7 Surplus (+) or Deficit (-) +33,359 -587,412 -439,089 -5 (On-Budget) +38,620 -621,239 -466,387 -6	<u> </u>				93,223
Independent Agencies -1,769 13,134 13,579 Surface Transportation Board 2 28 Allowances Undistributed Offsetting Receipts: Interest 475 -146,117 -141,793 -1 Other -6,271 -95,251 -115,804 -1 Total Outlays 323,178 3,854,100 3,687,790 3,8 (On-Budget) 248,402 3,077,747 2,944,716 3,0 (Off-Budget) 74,776 776,353 743,074 7 Surplus (+) or Deficit (-) +33,359 -587,412 -439,089 -5 (On-Budget) +38,620 -621,239 -466,387 -6					-378
Surface Transportation Board 2 28 Allowances Undistributed Offsetting Receipts: Interest 475 -146,117 -141,793 -1 Other -6,271 -95,251 -115,804 -1 Total Outlays 323,178 3,854,100 3,687,790 3,8 (On-Budget) 248,402 3,077,747 2,944,716 3,0 (Off-Budget) 74,776 776,353 743,074 7 Surplus (+) or Deficit (-) +33,359 -587,412 -439,089 -5 (On-Budget) +38,620 -621,239 -466,387 -6	•				978,606
Allowances	· · · · · · · · · · · · · · · · · · ·			13,579	18,842
Undistributed Offsetting Receipts: Interest 475 -146,117 -141,793 -1 Other -6,271 -95,251 -115,804 -1 Total Outlays 323,178 3,854,100 3,687,790 3,8 (On-Budget) 248,402 3,077,747 2,944,716 3,0 (Off-Budget) 74,776 776,353 743,074 7 Surplus (+) or Deficit (-) +33,359 -587,412 -439,089 -5 (On-Budget) +38,620 -621,239 -466,387 -6	•	2	28		
Interest 475 -146,117 -141,793 -1 Other -6,271 -95,251 -115,804 -1 Total Outlays 323,178 3,854,100 3,687,790 3,8 (On-Budget) 248,402 3,077,747 2,944,716 3,0 (Off-Budget) 74,776 776,353 743,074 7 Surplus (+) or Deficit (-) +33,359 -587,412 -439,089 -5 (On-Budget) +38,620 -621,239 -466,387 -6					500
Other -6,271 -95,251 -115,804 -115,804 Total Outlays 323,178 3,854,100 3,687,790 3,8 (On-Budget) 248,402 3,077,747 2,944,716 3,0 (Off-Budget) 74,776 776,353 743,074 7 Surplus (+) or Deficit (-) +33,359 -587,412 -439,089 -5 (On-Budget) +38,620 -621,239 -466,387 -6	5 .	175	440 447	444 700	440.74
Total Outlays 323,178 3,854,100 3,687,790 3,8 (On-Budget) 248,402 3,077,747 2,944,716 3,0 (Off-Budget) 74,776 776,353 743,074 7 Surplus (+) or Deficit (-) +33,359 -587,412 -439,089 -5 (On-Budget) +38,620 -621,239 -466,387 -6					-146,717
(On-Budget) 248,402 3,077,747 2,944,716 3,0 (Off-Budget) 74,776 776,353 743,074 7 Surplus (+) or Deficit (-) +33,359 -587,412 -439,089 -5 (On-Budget) +38,620 -621,239 -466,387 -6			<u> </u>	· · · · · · · · · · · · · · · · · · ·	-99,862
(Off-Budget) 74,776 776,353 743,074 77 Surplus (+) or Deficit (-) +33,359 -587,412 -439,089 -5 (On-Budget) +38,620 -621,239 -466,387 -6		·			3,875,970
Surplus (+) or Deficit (-) +33,359 -587,412 -439,089 -5 (On-Budget) +38,620 -621,239 -466,387 -6					3,099,879
(On-Budget) +38,620 -621,239 -466,387 -6			<u> </u>	•	776,091
	Surplus (+) or Deficit (-)	+33,359	-587,412	-439,089	-599,798
	(On-Budget)	+38,620	-621,239	-466,387	-633,887
(Off-Budget) -5,261 +33,827 +27,298 +	(Off-Budget)	-5,261	+33,827	+27,298	+34,089

¹ These estimates are based on the FY 2017 Mid-Session Review, released by the Office of Management and Budget on July 15, 2016.

2 Outlays decreased by \$2 million due to additional reporting for the month of September 2015.

^{...} No Transactions

Table 4. Receipts of the U.S. Government, September 2016 and Other Periods

[\$ millions]

		[\$ millio	ns]						
Oleaniffication	-	This Month		Current	Fiscal Year	to Date	Prior F	iscal Year to	Date
Classification	Gross Receipts	Refunds (Deduct)	Receipts	Gross Receipts	Refunds (Deduct)	Receipts	Gross Receipts	Refunds (Deduct)	Receipts
Individual Income Taxes									
Withheld	¹90,745			1,245,699			1,220,163		
Presidential Election Campaign Fund	(**)			29			30		
Other	173,045		450.000	551,633		4 5 40 075	554,963		4 5 40 000
Total Individual Income Taxes	163,790		•			1,546,075			
Corporation Income Taxes	69,807	3,315	66,492	345,982	46,411	299,571	390,292	46,495	343,797
Social Insurance and Retirement Receipts:									
Employment and General Retirement: Federal Old-Age and Survivors Insurance Trust Fund:									
Federal Insurance Contributions Act Taxes	¹52,982	2,700	50,282	624,013	2,700	621,313	618,333	2,413	615,919
Self-Employment Contributions Act Taxes	¹5,822		5,822			36,862			39,018
Adjustments Attributable to Prior Years-FICA	18		8			8,745			3,171
Adjustments Attrbutable to Prior Years-SECA	¹-1		-1			-1,249	434		434
Total Federal Old-Age and Survivors Insurance Trust Fund	58,812		56,111	668,372		665,672	660,956		658,543
Federal Disability Insurance Trust Fund:									
Federal Insurance Contributions Act Taxes	¹12,523	459	12,065	136,480	459	136,022	105,001	410	104,591
Self-Employment Contributions Act Taxes	¹1,338		1,338	7,216		7,216	6,627		6,627
Adjustments Attributable to Prior Years-FICA	¹1		1	1,483		1,483	540		540
Adjustments Attributable to Prior Years-SECA	1(**)		(**)	-213		-213	71		71
Total Federal Disability Insurance Trust Fund	13,862	459	13,404	144,966	459	144,508	112,239	410	111,829
Federal Hospital Insurance Trust Fund:									
Federal Insurance Contributions Act Taxes	¹19,552		19,552			226,672			214,210
Self-Employment Contributions Act Taxes	¹ 2,935		2,935			17,440			18,205
Receipts from Railroad Retirement Board	136	•••••	36	625		625			565
Adjustments Attributable to Prior Years-FICA Adjustments Attributable to Prior Years-SECA	1-1		-1			3,097 -1,022	1,193 16		1,193 16
Total Federal Hospital Insurance Trust Fund	22,522		22,522	· · · · · · · · · · · · · · · · · · ·		246,812			234,189
Railroad Retirement:				2.0,0.12		2.0,0.2	20 1,100		20 1,100
Rail Pension and Supplemental Annuity	245	(**)	245	3,125	3	3,122	3,337	1	3,336
Social Security Equivalent Account	199	. ,	199				2,531	1	2,530
Total Employment and General Retirement	95,640	. , ,		1,065,467		· · · · · · · · · · · · · · · · · · ·	-	2,825	1,010,426
Unemployment Insurance:	=======================================	-,	,	.,,,,,,,,,		-,,,,,,,,,	.,		.,,,,,,,,,,,,,,,,,,,,,,,,,,,,,,,,,,,,,,
Deposits by States	471		471	40,485		40,485	42,177		42,177
Federal Unemployment Taxes	35					8,250			8,926
Railroad Unemployment Taxes	(**)		(**)	117		117	75		75
Total Unemployment Insurance	506			49,043	190	48,853	51,359	182	51,177
Other Retirement:									
Federal Employees' RetirementEmployee Share	314		314	3,876		3,876	3,628		3,628
Non-Federal Employees Retirement	3		3	29		29	23		23
Total Other Retirement	317		317	3,905		3,905	3,651		3,651
Total Social Insurance and Retirement Receipts	96,463	3,178	93,285	1,118,415	3,353	1,115,063	1,068,262	3,007	1,065,255
Excise Taxes:									
Miscellaneous Excise Taxes	15,143	1,018	14,125	45,281	6,438	38,843	47,230	4,585	42,646
Airport and Airway Trust Fund	2,036	1	2,035	14,379	13	14,365	14,287	19	14,268
Highway Trust Fund	6,390					41,371	40,813		40,813
Black Lung Disability Trust Fund	78		78			466			552
Total Excise Taxes	23,647		· · · · · · · · · · · · · · · · · · ·				102,883		98,279
Estate and Gift Taxes	1,538	59	1,479	22,337		21,354	20,042	810	19,232
Customs Duties	3,309	164	3,145	36,468	1,630	34,837	37,706	2,665	35,041
Miscellaneous Receipts:									
Deposit of Earnings, Federal Reserve System	6,379		6,379			115,672			96,468
Universal Service Fund	836		836			9,922			9,556
All Other	2,730					29,149			
Total Miscellaneous Receipts	9,946								146,295
Total Receipts	368,500					3,266,688		·	3,248,701
Total On-Budget	295,827	8,804	287,022	2,763,583	307,074	2,456,509	2,767,475	289,145	2,478,330
Total Off-Budget	72,674	3,159	69,515	813,339	3,159	810,180	773,195	2,823	770,372

¹ In accordance with the Social Security Act as amended: Individual Income Taxes, Withheld have been decreased and Federal Insurance Contribution Act Taxes increased by \$46 million to correct estimates for the quarter ended December 2015. Individual Income Taxes, Other have been increased and Self-Employment Contribution Act Taxes decreased by \$2 million to correct estimates for calendar year 2013 and prior.

Note: Details may not add to totals due to rounding.

^{...} No Transactions

^(**) Less than absolute value of \$500,000

[\$ millions]

		[\$ millio	ns]						
·-		This Month		Current	Fiscal Year	to Date	Prior I	iscal Year to	Date
Classification	Gross Outlays	Applicable Receipts	Outlays	Gross Outlays	Applicable Receipts	Outlays	Gross Outlays	Applicable Receipts	Outlays
Legislative Branch:	•								
Senate	84	(**)	83	883	2	881	856	2	854
House of Representatives	115	(**)	115	1,280	2	1,278	1,233	2	1,232
Joint Items	1		1	18		18	18		18
Capitol Police	28		28	359					
Congressional Budget Office	4		4	47		47			
Architect of the Capitol	34	(**)	34	503					
Library of Congress	52		51	602		591	603		404
Government Printing Office	-11		-11	57					
Government Accountability Office United States Tax Court	43		43	530		530			
Other Legislative Branch Agencies	8	******	8	50 59		50 59			52 55
Proprietary Receipts from the Public			-1					11	
Intrabudgetary Transactions	 1-		-1 -1	-9		•			-
Offsetting Governmental Receipts		(**)	(**)		/++\	(**)		(**)	(**)
TotalLegislative Branch	360	3	357	4,380					
Judicial Branch:				.,		.,	.,,,,,		-,,,,,
Supreme Court of the United States	7		7	87	•	87	84		84
Courts of Appeals, District Courts, and Other Judicial							04	•••••	- 04
Services	702		702	7,698		7,698	7,368		7,368
Other	29		29	469		469			441
Proprietary Receipts from the Public		4	-4					147	
Intrabudgetary Transactions	-11		-11	-610		-610	-615		-615
TotalJudicial Branch	727	4	723	7,645	148	7,497	7,278		
Department of Agriculture:									
Agricultural Research Service	92		92	1,150		1,150	1,116		1,116
National Institute of Food and Agriculture:									
Research and Education Activities	76		76	740		740	742		742
Extension Activities	50		50	468		468	473		473
Other	10		10	113		113	109		109
Animal and Plant Health Inspection Service	108		108	1,461		1,461	1,711		1,711
Food Safety and Inspection Service	83		83	1,045		1,045	990		990
Agricultural Marketing Service	68		68	1,174		1,174	1,063		1,063
Risk Management Agency:									
Administrative and Operating Expenses	8		8	82					
Federal Crop Insurance Corporation Fund	353	2,924	-2,571	7,921	3,764	4,157	10,762	3,489	7,273
Farm Service Agency:									
Salaries and Expenses	-153		-153	1,223					
USDA Supplemental Assistance	(**)		(**)	2		2	2		2
Agricultural Disaster Relief Fund	(**)		(**)	1		1	1		
Commodity Credit Corporation	624	710	-86	15,897		_		5,768	
Tobacco Trust Fund				7					
Agricultural Credit Insurance Fund Other	247	4	243	721		440			
TotalFarm Service Agency	<u></u>	714	5 9					5,863	
	123	7 14	3	17,304	0,304	11,300	14,511	3,003	0,040
Natural Resources Conservation Service:	50		50	7.40		740	744		744
Conservation Operations Form Socurity and Pural Investment Programs	59		59	749					
Farm Security and Rural Investment Programs Other	193 6		193 6	2,796 128					
Other Rural Development	67		67	248		0.40		` '	000
Rural Housing Service:	07		07	240		240	220		220
Rural Housing Insurance Fund	9	48	-39	3,655	548	3,107	1,598	533	1,064
Rental Assistance Program	96		96	1,197					
Other	23		23	257					005
Rural Utilities Service:	20			201		201	200		200
Rural Electrification and Telecommunications Fund	740	763	-23	2,291	2,556	-265	2,848	2,390	458
Other	58			646					
Foreign Agricultural Service	91		91	1,656		4.050			4.0=0
Food and Nutrition Service:									
Supplemental Nutrition Assistance Program	5,959		5,959	73,081		73,081	76,142		76,142
Child Nutrition Programs	1,030		1,030	21,978		04.070			04.000
-	,,,,,,		, , , , ,			, , , , ,	,		
Special Supplemental Nutrition Program for Women,									
Infants, and Children (WIC)	500		500	5,964		5,964	6,349		6,349
· · · · · · · · · · · · · · · · · · ·	500 34		500 34	5,964 418		5,964 418			6,349 444

Classification		This Month			Fiscal Year	to Date		o Date	
Classification	Gross Outlays	Applicable Receipts	Outlays	Gross Outlays	Applicable Receipts	Outlays	Gross Outlays	Applicable Receipts	Outlays
Department of Agriculture: - Continued									
Forest Service:									
National Forest System	103		103	1,546		1,546	1,532		
Capital Improvement and Maintenance	30		30	342		342	346		3
Wildland Fire Management	503		503	3,298		3,298	2,624		
Forest Service Permanent Appropriations	21		21	452		452	465		
Other TotalForest Service	57 714		57 714	723 6,362		723 6,362	955 5,922		5,9
Other Proprietory Receipts from the Bublic	-13	74	-18 -71	778		719	740		
Proprietary Receipts from the Public Intrabudgetary Transactions	-56		-71	-39		-2,683 -39	 -2		-2,83
	11,080		6,548	154,284		138,162	154,422		139,1
TotalDepartment of Agriculture	11,000	4,552	0,340	134,204	10,122	130,102	134,422	10,311	139,1
Department of Commerce:	2.4	1 /**\	24	205	· /**\	205	222	_	2
Economic Development Administration Bureau of the Census	24	` ′	24 9	295 1,156	٠,	295 1,156	322 1,105		3 ⁻ 1,10
International Trade Administration	36		36	477		477	468		
National Oceanic and Atmospheric Administration	581		581	5,731		5,673	5,672		
National Institute of Standards and Technology	-129		-129	735		735	776		7
National Telecommunications and Information Administration	302		302	422		421	449		4
Other	28		10	656		469	512		
Proprietary Receipts from the Public		. 9	-9		. 48	-48		. 31	-:
Intrabudgetary Transactions	(**))	(**)	-11		-11	1-3	3	
Offsetting Governmental Receipts			-1		. 5	-5		4	
TotalDepartment of Commerce	851	29	823	9,461	298	9,162	9,301	347	8,9
Department of DefenseMilitary Programs:									
Military Personnel:									
Department of the Army	6,845		6,845	58,872		58,872	59,054		
Department of the Navy	5,068		5,068	47,001		47,001	45,794		
Department of the Air Force	3,826	·	3,826	35,162		35,162	34,161		
Defense Agencies	45.700		45.700	6,870		6,870	6,197		6,19
TotalMilitary Personnel	15,739	,	15,739	147,905		147,905	145,207		145,20
Operation and Maintenance:	0.000	,	0.000	04.044		04.044	00.040		00.0
Department of the Army	6,920		6,920	64,311		64,311	68,319		
Department of the Navy Department of the Air Force	4,450 4,945		4,450 4,945	54,617 53,149		54,617	54,332 53,946		
Defense Agencies	7,259		7,259	71,123		53,149 71,123	70,641		70,6
TotalOperation and Maintenance	23,575		23,575	243,200		243,200	247,237		247,2
International Reconstruction and Other Assistance:	20,010	,	20,010	2 10,200		210,200	211,201		2 17 ,2
Department of the Army				(**)	1	(**)	(**)		(1
				()		()	()		
Procurement: Department of the Army	1,894	1	1,894	16,850)	16,850	18,183		18,18
Department of the Navy	3,820		3,820	41,368		41,368	40,616		40.0
Department of the Air Force	4,602		4,602	38,216		38,216	35,828		
Defense Agencies	581		581	6,218		6,218	6,716		0.7
TotalProcurement	10,898		10,898	102,651		102,651	101,343		404.0
Research, Development, Test, and Evaluation:			<u> </u>						<u> </u>
Department of the Army	771		771	7,516		7,516	7,281		7,28
Department of the Navy	1,543		1,543	16,755		16,755	16,160		10.1
Department of the Air Force	2,774		2,774	22,612		22,612	22,757		
Defense Agencies	1,986	·····	1,986	17,989		17,989	17,927		17,92
TotalResearch, Development, Test, and Evaluation	7,075	5	7,075	64,873		64,873	64,125		64,12
Military Construction:									
Department of the Army	-162	2	-162	1,757		1,757	2,131		2,13
Department of the Navy	141		141	1,453		1,453	1,697		4.04
Department of the Air Force	86	····.	86	838		838	915		9
Defense Agencies	268		268	2,629		2,629	3,372		3,3
TotalMilitary Construction	333	3	333	6,677		6,677	8,116		8,1
Family Housing:									
Department of the Army	29		29	366		366	400		40
Department of the Navy	31		31	373		373	357		3
Department of the Air Force	52		52			319	365		
Defense Agencies	6	·	6	248	3	245	92	17	

Classification	_	This Month			Fiscal Year	to Date		Fiscal Year to	Date
Classification	Gross Outlays	Applicable Receipts	Outlays	Gross Outlays	Applicable Receipts	Outlays	Gross Outlays	Applicable Receipts	Outlays
epartment of DefenseMilitary Programs: - Continued									
Department of the Navy	-24		-24	537		537	706	····	7
Defense Agencies:									
Working Capital Fund	432		432	-852		-852	-3,405	i	-3,4
Other	-67		-67	150		150	1		,
Allowances	-9		-9	-60		-60	29		
Trust Funds:									
Department of the Army	2		2	14		14	6	i	
Department of the Navy	1		1	23		23	24		
Department of the Air Force	1		1	14		14	47	· (**)	
Defense Agencies	29		29	387		387	233	3	2
Proprietary Receipts from the Public:									
Department of the Army		. 5	-5		62	-62		. 800	-8
Department of the Navy		. 4	-4		18	-18		. 166	-1
Department of the Air Force		-369	369		-273	273		. 172	-1
Defense Agencies		15	15		957	-957		. 1,068	-1,0
Intrabudgetary Transactions:									
Department of the Army	-265		-265	-297		-297	-128	3	-1
Department of the Navy	-57		-57	-47		-47	-35	·	
Department of the Air Force	-346		-346	-98		-98	167	·	1
Defense Agencies	-216		-216	-250		-250	-158	3	-1
Offsetting Governmental Receipts:									
Department of the Army		. (**)	(**)		1	-1		. 1	
TotalDepartment of DefenseMilitary Programs	57,220	-376	57,596	566,132	769	565,364	564,729	2,223	562,5
epartment of Education:									
Office of Elementary and Secondary Education:									
Accelerating Achievement and Ensuring Equity	888		888	15,617		15,617	15,248	3	15,2
Impact Aid	12		12	1,252		1,252	1,401		1,4
Education Improvement Programs	376		376	4,356		4,356	4,264		4,2
State Fiscal Stabilization Fund, Recovery Act							1,103		1,1
Other	24		24	359		359	385		3
TotalOffice of Elementary and Secondary Education	1,300		1,300	21,584		21,584	22,402		22,4
Office of Innovation and Improvement	99		99	1,452		1,452	1,457		1,4
Office of English Language Acquisition	43		43	739		739	680		.,
Office of Special Education and Rehabilitative Services:	10		10	700	•••••	700	000	,	•
Special Education	846	·	846	12,560		12,560	12,267	,	12,2
Rehabilitation Services and Disability Research	250		250	3,163		3,163	3,324		3,3
Special Institutions for Persons with Disabilities	20		20	237		237	217		2
Office of Vocational and Adult Education	116		116	1,680		1,680	1,656		1,6
Office of Postsecondary Education:				-,,,,,,,			.,,,,,		-,,-
Higher Education	194		194	2,120		2,120	2,128	,	2,1
Other	194		194	2,120		2,120	2,120		2,
TotalOffice of Postsecondary Education	196	. ,	195	2,361		2,353	2,384		2,3
·		()	195	2,301		2,333	2,304	3	2,0
Office of Federal Student Aid:									
Student Financial Assistance	5,444		5,444	29,883		29,883	31,592		31,5
Student Aid Administration	93		93	1,510		1,510	1,388		1,3
Federal Student Loan Reserve Fund	633		633	357		357	-91		
Federal Direct Student Loans				9,878		9,878	23,661		23,6
Federal Family Education Loans	163		163	1,157		1,157	1,007		1,0
Other	6	. ,	5	18		11	16		
TotalOffice of Federal Student Aid	6,339		6,338	42,803		42,796	57,573		57,
nstitute of Education Sciences	57		57	585		585	622		(
Departmental Management	47		47	585		585	576		
Other							(**)		
Proprietary Receipts from the Public		3,127	-3,127		10,764	-10,764		. 13,082	-13,
Intrabudgetary Transactions	-32		-32	13		13	-24		
TotalDepartment of Education	9,280	3,127	6,153	87,761	10,779	76,981	103,131	13,100	90,
epartment of Energy:									
National Nuclear Security Administration:									
Naval Reactors	135	·	135	1,299		1,299	1,112		1,
Weapons Activities	763		763	8,186		8,186	7,553		7,
Defense Nuclear Nonproliferation	209		209	2,036		2,036	1,849		1,8

		[\$ millio	ns]	Current	Fiscal Year	to Date	Prior	o Date	
Classification	Gross Outlays	Applicable Receipts	Outlays	Gross Outlays	Applicable Receipts	Outlays	Gross Outlays	Applicable Receipts	Outlays
Department of Energy: - Continued									
Environmental and Other Defense Activities:									
Defense Environmental Cleanup	426		426	5,157		5,157	5,499		5,499
Other Defense Activities	89		89	797		797	832		832
Defense Nuclear Waste Disposal	(**)		(**)	2		2	3		•
Energy Programs: Science	513	i	513	5,098		5,098	4,932		4,93
Energy Supply	108		108	1,326		1,326	1,442		1,44
Energy Efficiency and Renewable Energy	154		154	1,736		1,736	1,878		1,87
Fossil Energy Research and Development	47		47	689		689	800		80
Uranium Enrichment Decontamination and Decommissioning Fund	62		62	763		763	633		63:
Advanced Technology Vehicles Manufacturing Loan Program	(**)		(**)	4		4	19		19
Title 17 Innovative Technology Loan Guarantee Program	3		3			71	103		103
Other TotalEnergy Programs	945		53 941	716 10,403		10,334	931 10,738		10,68
Power Marketing Administration	402		1,445	3,253		668	3,537		383
Departmental Administration	-2		-2			183	179		179
Proprietary Receipts from the Public		000	-622			-1,659		4.070	
Intrabudgetary Transactions	-123		-123	-1,517		-1,517	-1,931		-1,93°
Offsetting Governmental Receipts		. 10	-10	*****	16	-16	*****	17	-17
TotalDepartment of Energy	2,880	-408	3,288	30,182	4,330	25,852	29,726	4,302	25,424
Department of Health and Human Services:									
Food and Drug Administration	-285		-286	2,575		2,566	2,399		,
Health Resources and Services Administration Indian Health Service	977		977	10,263		10,263	9,125		9,12
Centers for Disease Control and Prevention	274 740		274 740	4,683 7,502		4,683 7,502	4,550 7,018		4,550 7,018
National Institutes of Health	2,456		2,456	29,255		29,255	29,294		29,29
Substance Abuse and Mental Health Services Administration	311		311	3,443		3,443	3,142		3,142
Agency for Healthcare Research and Quality Centers for Medicare and Medicaid Services:	21		21	269		269	174		174
Grants to States for Medicaid	30,773		30,773	368,280)	368,280	349,762	·	349,762
Payments to Health Care Trust Funds	26,309		26,309	323,021		323,021	284,814		284,814
Children's Health Insurance Fund	1,497		1,497	14,305		14,305	9,233		9,233
State Grants and Demonstrations	48		48	547		547	568		568
Federal Hospital Insurance Trust Fund:									
Benefit Payments	31,755		31,755	291,498		291,498	274,391		274,39
Administrative Expenses	377		377 32,132	5,703 297,201		5,703	7,543 281,934		7,543 281,93
TotalFederal Hospital Insurance Trust Fund					:	297,201			*
Health Care Fraud and Abuse Control	132		132	1,725		1,725	1,575		1,57
Federal Supplementary Medical Insurance Trust Fund: Benefit Payments	34,096		34,096	298,981		298,981	275,817		275,817
Administrative Expenses	1,080		1,080	5,035		5,035	5,148		5,148
Medicare Prescription Drugs:	1,000		1,000	0,000		0,000	0,1.10		0,1.1
Benefit Payments	13,203		13,203	95,234		95,234	75,456		75,456
Administrative Expenses	141		141	432		432	517		517
TotalFederal Supplementary Medical Insurance Trust	40.500		40.500	000 000		000 000	050.000		050.00
Fund	48,520		48,520	399,683		399,683	356,938		356,938
Other	2,711		2,711	12,578		12,578	11,907		11,907
TotalCenters for Medicare and Medicaid Services	142,122		142,122	1,417,340		1,417,340	1,296,731		1,296,73
Administration for Children and Families:	4 5-70		4 570	45.004		45.004	45.040		45.04
Temporary Assistance for Needy Families Contingency Fund	1,579 19		1,579 19	15,624 572		15,624 572	15,942 730		15,942 730
Payments to States for Child Support Enforcement and	13		19	312	······	372	730		730
Family Support Programs	930)	930	4,079		4,079	4,040		4,040
Low Income Home Energy Assistance	205	·	205	3,262	·	3,262	3,437		3,43
Refugee and Entrant Assistance	194		194	1,632		1,632			
Child Care Entitlement to States	320		320	2,788		2,788	2,820		2,820
Payments to States for the Child Care and Development	000		000	0.540		0.540	0.040		0.044
Block Grant Social Services Block Grant	268 110		268 110	2,518 1,780		2,518 1,780	2,313 1,834		2,31; 1,83
Children and Families Services Programs	916		916	10,393		10,393	9,986		9,986
Payments to States for Foster Care and Adoption				. 5,550		,			
Assistance	560		560	7,701		7,701	7,314		7,314
Other	45		45	556		556	558		558
TotalAdministration for Children and Families	5,147		5,147	50,905		50,905	50,244		50,24

Classift		This Month			Fiscal Year	to Date	Prior Fiscal Year to Date			
Classification	Gross Outlays	Applicable Receipts	Outlays	Gross Outlays	Applicable Receipts	Outlays	Gross Outlays	Applicable Receipts	Outlays	
Department of Health and Human Services: - Continued	•									
Administration for Community Living	139		139	1,973		1,973	1,681		1,6	
Departmental Management	269		269	2,510		2,510	2,700		2,70	
Other David Could David	114		114	588		588	690		69	
Proprietary Receipts from the Public		. 12,293	-12,293		105,183	-105,183		95,295	-95,29	
Intrabudgetary Transactions: Payments for Health Insurance for the Aged:										
Federal Supplementary Medical Insurance Trust Fund	-22,420	1	-22,420	-299,492		-299.492	-263,486		-263,48	
Payments for Tax and Other Credits:	-22,420)	-22,420	-233,432		-233,432	-203,400		-205,40	
Federal Hospital Insurance Trust Fund	-3,903	3	-3,903	-23,569		-23,569	-21,355		-21,3	
Other	-102		-102	-87		-87	-177		-17	
TotalDepartment of Health and Human Services	125,860		113,567	1,208,157		1,102,965	1,122,730			
-	123,000	12,233	113,307	1,200,137	103,132	1,102,303	1,122,730	95,502	1,021,42	
Department of Homeland Security:	0.4		04	4.405		4.405	4.040		4.04	
Departmental Management and Operations	91 313		91 313	1,105		1,105	1,018		1,01	
Citizenship and Immigration Services United States Secret Service	197	•	197	3,440 2,123		3,440 2,123	3,179 1,842		3,17 1,84	
Transportation Security Administration	312		312	5,215		5,215	5,151		5,15	
Immigration and Customs Enforcement	543		543	6,420		6,420	5,848		5,84	
U.S. Customs and Border Protection	1,373		1,371	13,193		13,180	12,614			
United States Coast Guard	1,009		1,009	10,260		10,260	10,525		10,52	
National Protection and Programs Directorate	133		133	1,619		1,619	1,475		1,47	
Federal Emergency Management Agency:		,	100	1,013		1,010	1,770		1,77	
State and Local Programs	175		175	2,123		2,123	2,284		2,28	
Firefighter Assistance Grants	43		43	559		559	635		2,20	
Disaster Relief	770		770	6,634		6,634	6,137		6,13	
National Flood Insurance Fund	661		579	2,196		712	1,138		-1,00	
Other	122		122	1,226		1,226	1,130	2,145	1,33	
TotalFederal Emergency Management Agency	1,771		1,689	12,738		11,253	11,526		9,38	
Science and Technology	78		78	866		866	810	-	81	
Domestic Nuclear Detection Office	23	,	23	231		231	302		30	
Other	32		32	393		393	385		38	
Proprietary Receipts from the Public		06	-96		4.000	-1,069		790	-79	
Intrabudgetary Transactions	-50		-50	9		9			11	
Offsetting Governmental Receipts		000	-689		0.054	-9,851			-9,28	
TotalDepartment of Homeland Security	5,824		4,955	57,612		45,195	54,792		42,56	
Department of Housing and Urban Development:			-,,	,	,	,	,	,	,	
Public and Indian Housing Programs:										
Tenant Based Rental Assistance	1,644		1,644	19,375		19,375	18,479		18,47	
Housing Certificate Fund	14		14	188		188	259		25	
Public Housing Capital Fund	152		152	2,116		2,116	1,928		1,92	
Public Housing Operating Fund	370		370	4,385		4,385	4,404		4,40	
Revitalization of Severely Distressed Public Housing				.,		.,	.,		.,	
(Hope VI)	7	,	7	73		73	113		11	
Native American Housing Block Grant	70		70	750		750	729		72	
Other	44		44	171		171	108		10	
TotalPublic and Indian Housing Programs	2,301		2,301	27,058		27,058	26,020		26,02	
Community Planning and Development:		:								
Housing Opportunities for Persons with AIDS	30)	30	348		348	301		30	
Community Development Fund	429		429	6,014		6,014	6,547		6,54	
Home Investment Partnership Program	101		101	1,154		1,154	1,212		1,21	
Neighborhood Stabilization Program	2		2	32		32	70		7	
Homeless Assistance Grants	180		180	1,886		1,886	1,898		1,89	
Other	11		11	65		65	83			
TotalCommunity Planning and Development	755		755	9,498		9,498	10,111	(**)	10,11	
Housing Programs:									<u> </u>	
Credit Accounts:										
FHA-Mutual Mortgage Insurance Fund, Program Account	7	,	7	3,613		3,613	13,010		13,01	
FHA-Mutual Mortgage Insurance Capital Reserve Account	-884		-884	-24,751		-24,751	-21,512		-21,51	
FHA-Mutual Mortgage and Cooperative Housing Insurance	304		334	_ 1,7 0 1		_ 1,7 5 1	_1,012		21,01	
		3 4	-1	43	33	10	244	238		
		, -								
Fund, Liquidating Account				3,282		3,282	2,080		2,08	
	9		-9							
Fund, Liquidating Account FHA-General and Special Risk Fund, Program Account				3,282		3,282	2,080			

Classification		This Month			Fiscal Year	to Date		Fiscal Year to	Date
Classification	Gross Outlays	Applicable Receipts	Outlays	Gross Outlays	Applicable Receipts	Outlays	Gross Outlays	Applicable Receipts	Outlays
Department of Housing and Urban Development: - Continued									
HUD Project-Based Rental Assistance	917		917	10,668		10,668	10,260)	10,26
Home Ownership Preservation Equity Fund				-1		-1			
Housing for the Elderly	51		51	721		721	772		77
Housing for Persons with Disabilities	9		9	171		171	186		18
Other Assisted Housing Programs	16		16	217		217	258		25
Other	8		2			1			2
TotalHousing Programs	121	39	82	-5,954	663	-6,616	5,437	1,016	4,42
Government National Mortgage Association:									
Guarantees of Mortgage-Backed Securities	-3,205	, ,	-3,205	-3,160		-3,160			-4,15
Management and Administration	147		147	1,695		1,695			1,75
Other	52		52	220		220	213	3	21
Proprietary Receipts from the Public:					2 222			. =.=	
FHA-General and Special Risk Fund			-60			-2,000			-2,79
Other			-71			-286			-2
Intrabudgetary Transactions	-4	4	-4	-5		-5			-1 -1
Offsetting Governmental Receipts			-1						
TotalDepartment of Housing and Urban Development	168	171	-3	29,354	2,961	26,393	39,371	3,850	35,52
Department of the Interior:									
Land and Minerals Management:									
Bureau of Land Management:									
Management of Lands and Resources	123		123	1,017		1,017	961		96
Other	23		-66	346		106			33
Bureau of Ocean Energy Management	10		10	100		100			7
Office of Surface Mining Reclamation and Enforcement	39		39	649 2,111		649			65
TotalLand and Minerals Management	196	89	106	2,111	239	1,872	2,065	9 47	2,01
Water and Science:									
Bureau of Reclamation:	4.07		407	0.50		050	000		0.0
Water and Related Resources	107		107	856		856			82
Other Control Utah Project	55 1		29	541		178 14			23
Central Utah Project United States Geological Survey	78		78	14 1,046		1,046		,	1,02
TotalWater and Science	241		215	2,457		2,094	2,466		2,09
Fish and Wildlife and Parks:			210	2,407		2,034	2,400	307	2,03
United States Fish and Wildlife Service	267		267	2.072		2.072	0.740	,	0.74
National Park Service	267 299		267	2,873		2,873			2,71
TotalFish and Wildlife and Parks	566		299 566	3,133 6,006		3,133 6,006			3,06 5,77
			300	0,000		0,000	3,770		5,77
Indian Affairs: Bureau of Indian Affairs and Bureau of Indian Education	050	(**)	050	0.757		0.750	0.700	\	0.70
TotalIndian Affairs	250	. ,	250 250	2,757 2,757		2,756			2,73
	250	(**)	250	2,131	1	2,756	2,733) !	2,73
Departmental Offices:	0.4		0.4	4.000		4.000	4 700		4 70
Mineral Leasing and Associated Payments	91		91	1,300		1,300			1,79
Other	59		59	1,066		1,066			93
Insular Affairs	300		300	617		617			61
Office of the Special Trustee for American Indians Department-Wide Programs	40 150		40 150	577 1,039		577 1,039			33 1,35
TotalDepartmental Offices	640		640	4,598		4,598			5,03
				· · · · · · · · · · · · · · · · · · ·					
Other Proprietary Receipts from the Public	24	=	24	259	4 =00	259			-5,37
· · · · · ·	-145		-520 -145	200					
Intrabudgetary Transactions				-280		-280			-16
TotalDepartment of the Interior	1,773	636	1,137	17,909	5,324	12,584	18,132	5,785	12,34
Department of Justice:									
General Administration	-145		-145	607		607	400)	40
Legal Activities and U.S. Marshals:									
General Legal Activities	101		101	843		843			92
United States Attorneys	153		153	1,943		1,943			1,89
United States Marshals Service	117		117	1,208		1,208			1,21
Assets Forfeiture Fund	173		173	1,223		1,223			2,41
Other	168		168	3,561		3,561	850		85
Federal Bureau of Investigation	729		729	8,520		8,520			8,15
_	0.54								
Drug Enforcement Administration Bureau of Alcohol, Tobacco, Firearms, and Explosives	251 100		251 100	2,474 1,255		2,474 1,255			2,38 1,19

Oleanitianitan		This Month			Fiscal Year	to Date	Prior Fiscal Year to Date			
Classification	Gross Outlays	Applicable Receipts	Outlays	Gross Outlays	Applicable Receipts	Outlays	Gross Outlays	Applicable Receipts	Outlays	
Department of Justice: - Continued										
Office of Justice Programs:										
State and Local Law Enforcement Assistance	87		87	1,026		1,026	1,015		1,01	
Community Oriented Policing Services	11		11	196		196	251		25	
Crime Victims Fund	113		113	918		918	702		70	
Other	81		81	947		947	859		85	
Other	84		84	761		761	807		80	
Proprietary Receipts from the Public			-3			-2,848				
Intrabudgetary Transactions	-200		-200	472		472	-943		-94	
Offsetting Governmental Receipts		40	-40			-530			-52	
TotalDepartment of Justice	2,396	65	2,330	33,250	3,727	29,523	29,541	2,629	26,91	
Department of Labor:										
Employment and Training Administration:										
Training and Employment Services	261		261	3,138		3,138	3,114			
Office of Job Corps	164		164	1,639		1,639	1,619		1,61	
Community Service Employment for Older Americans	34		34	428		428	434		43	
Federal Unemployment Benefits and Allowances	39		39	415		415	481		48	
Federal Additional Unemployment Compensation	/**\		(**\			0	4.4			
Program-Recovery Act	(**)		(**)	-8		-8	-11		-1	
State Unemployment Insurance and Employment Service	60		60	110		110	20		2	
Operations Payments to the Unemployment Trust Fund	68 -24		68 -24	116		116	26 12		2	
Program Administration	11		11	106		106	107		10	
-			11	100		100	107		10	
Unemployment Trust Fund:										
Federal-State Unemployment Insurance:	2.406		2.406	22.470		22.470	24 776		24 77	
State Unemployment Benefits	2,196 190		2,196	32,178		32,178	31,776		31,77	
State Administrative Expenses	23		190	3,473		3,473	3,765 482		3,76	
Federal Administrative Expenses Other	214		23 214	418 332		418 332	537		48 53	
TotalUnemployment Trust Fund	2,623		2,623	36,401		36,401	36,561		36,56	
Other	23		23	397		397	431		43	
TotalEmployment and Training Administration	3,199		3,199	42,639		42,639	42,775		42,77	
Pension Benefit Guaranty Corporation	514	,	-1,188	6,188		-5,225	6,084	7,147	-1,06	
Employment Standards Administration	(**)		(**)	1		1	1			
Office of Workers' Compensation Programs:										
Special Benefits	274		274	226		226	237		23	
Energy Employees Occupational Illness Compensation Fund	126		126	1,100		1,100	1,010		1,01	
Special Benefits for Disabled Coal Miners	8		8			102	117		11	
Black Lung Disability Trust Fund	142		142			313	322		32	
Other	23		23			368	356		35	
Wage and Hour Division	20		20	279		279	279		27	
Occupational Safety and Health Administration Mine Safety and Health Administration	40		40			559	557		55	
Bureau of Labor Statistics	28		28	382 532		382 532			38 53	
Departmental Management	45 52		45 52			510	435		43	
Other	33		33			326	332		33	
Proprietary Receipts from the Public		4.40	-140			-144			-27	
Intrabudgetary Transactions	-9		-9			-597	-787		-78	
5 /										
TotalDepartment of Labor	4,497	1,842	2,655	52,927	11,556	41,371	52,637	7,419	45,21	
Department of State:										
Administration of Foreign Affairs:	0.50		050	0.040		0.040	7.000		7.00	
Diplomatic and Consular Programs	852		852			8,242	7,983		7,98	
Educational and Cultural Exchange Programs	61		61	610		610				
Embassy Security, Construction, and Maintenance	334		334	1,529		1,529	1,479		1,47	
Payment to Foreign Service Retirement and Disability Fund				150	1	150	202		20	
	 78		78	159		159	283 924		28	
Foreign Service Retirement and Disability Fund Other	78 320		78 320	940 180		940 180	924		92 11	
TotalAdministration of Foreign Affairs	1,644		1,644	11,661		11,661	11,408		11,40	
-		:						:		
International Organizations and Conferences	2,402		2,402			3,838	3,602		3,60	
Global Health and Child Survival	1,702		1,702			8,973	6,919		6,91	
Migration and Refugee Assistance	1,016		1,016			3,407	3,253			
International Narcotics Control and Law Enforcement	216		216	1,243		1,243	1,336		1,33	

		[\$ million This Month	.5]	Current	Fiscal Year	to Date	Prior Fiscal Year to		Date
Classification	Gross Outlays	Applicable Receipts	Outlays	Gross Outlays	Applicable Receipts	Outlays	Gross Outlays	Applicable Receipts	Outlays
Department of State: - Continued	·								
Andean Counterdrug Programs	(**)		(**)	1		1	14		1
Other Proprietary Receipts from the Public	42	40	42 -10			500 -39	477	0.4	47 -8
Intrabudgetary Transactions			-10			-135	-429		-42
TotalDepartment of State	7,030		7,021	29,487		29,448	26,579		26,49
Department of Transportation:	1,555		-,						
Office of the Secretary	110		110	943		943	901		90
Federal Aviation Administration:	-	:							
Operations	812		812	1,838		1,838	1,094	ı	1,09
Airport and Airway Trust Fund:								·	
Grants-In-Aid for Airports	324		324	3,125		3,125	3,140)	3,14
Facilities and Equipment	243		243	2,591		2,591	2,620		2,62
Research, Engineering, and Development	10		10			158			15
Trust Fund Share of FAA Operations	(**)		(**)	7,922		7,922			8,59
TotalAirport and Airway Trust Fund	577		577	13,796		13,796	14,512		14,51
Other	-40		-41	-38			31		3
TotalFederal Aviation Administration	1,349	1	1,348	15,597	36	15,560	15,637	-7	15,64
Federal Highway Administration:									
Highway Trust Fund:	5,705		5,705	43,421		43,421	41,652)	41,65
Federal-Aid Highways Other	5,705		5,705	(**)		(**)	41,052		41,00
Highway Infrastructure Investment, Recovery Act							108		10
Other Programs	301		301	70,634		70,634	8,908		8,90
TotalFederal Highway Administration	6,007		6,007	114,055		114,055	50,674	i	50,67
Federal Motor Carrier Safety Administration	43		43	550		550	531		53
National Highway Traffic Safety Administration	-30		-30	845		845	889)	88
Federal Railroad Administration:	-								
Operating Subsidy Grants to the National Railroad									
Passenger Corporation				289		289	250)	25
Capital and Debt Service Grants to the National Railroad	440		440	4.000		4 000	000		00
Passenger Corporation	112		112	1,082		1,082	999)	99
Capital Assistance for High Speed Rail Corridors and Intercity Passenger Rail Service	227		227	1,945		1,945	1,003	3	1,00
Other	27		27	448		448			47
TotalFederal Railroad Administration	366		366	3,764		3,764	2,723		2,72
Federal Transit Administration:									
Formula Grants	5		5	33		33	43	3	4
Capital Investment Grants	523		523	1,985		1,985	2,253	3	2,25
Transit Formula Grants	1,242		1,242			9,466			8,86
Transit Capital Assistance, Recovery Act				(**)		(**)	142		14
Other TotalFederal Transit Administration	107		107	937		937	11 009		11.00
	1,877	:	1,877	12,421		12,421	11,908		11,90
Maritime Administration Other	67 37		67 34				385 391		37 35
Proprietary Receipts from the Public		400	-198		000			004	-36
Intrabudgetary Transactions:	•••••	100	100	•••••	000	000		. 001	00
Payment from the General Fund, Highway Trust Fund				-70,000		-70,000	-8,068	3	-8,06
Other	(**)		(**)	-101		-101	(**))	(*
Offsetting Governmental Receipts		-2	2		125	-125		. 123	-12
TotalDepartment of Transportation	9,826	199	9,626	79,003	584	78,419	75,971	518	75,45
Department of the Treasury:		:						·	
Departmental Offices:									
Exchange Stabilization Fund	9	4	5	49	104	-55	24	63	-3
Grants for Specified Energy Property in Lieu of Tax	-		_				0.000	`	0.00
Credit Housing and Economic Recovery Programs	(**)		(**)			94		•	2,00
Housing and Economic Recovery Programs Troubled Asset Relief Program	(**) 280		(**) 280			4,961	4,215		17 4,21
Other	158		158	1,604		1,604			1,72
Bureau of the Fiscal Service:				.,,			.,. 20		.,
Payment to the Resolution Funding Corporation				2,628		2,628	2,628	3	2,62
Financial Agent Services	64		64	712		712			63
Interest Paid to Credit Financing Accounts	7,364		7,364	7,364		7,364	8,115		8,11
Claims, Judgements, and Relief Acts	239		239			4,337	3,034		3,03
Other	200		200	3,949			1,468		1,45
TotalBureau of the Fiscal Service	7,867	(**)	7,867	18,990	2	18,988	15,882	2 12	15,87

		[\$ millio		Current	Fiscal Year	to Date	Prior I	Date	
Classification	Gross Outlays	Applicable Receipts	Outlays	Gross Outlays	Applicable Receipts	Outlays	Gross Outlays	Applicable Receipts	Outlays
Department of the Treasury: - Continued	•								
Federal Financing Bank	626		626	-414		-414	-339		-33
Alcohol and Tobacco Tax and Trade Bureau:									
Salaries and Expenses	9		9	104		104	97		9
Internal Revenue Collections for Puerto Rico	19		19	417		417	343		34
Bureau of Engraving and Printing	-1		-1	-30		-30	-38		-3
United States Mint	347	-203	550	3,540	3,320	219	3,241	3,479	-23
Internal Revenue Service:									
Taxpayer Services	174		174	2,354		2,354	2,218		2,21
Enforcement	359		359	4,650		4,650	4,801		4,80
Operations Support	317		317	4,011		4,011	4,010		4,01
Build America Bond Payments, Recovery Act	129		129	3,646		3,646	3,499		3,49
Refundable Premium Tax Credits and Cost Sharing Reductions	3,299		3,299	30,827		30,827	27,214		27,21
Payment Where Earned Income Credit Exceeds Liability for									
Tax	48		48	60,580		60,580	60,084		60,08
Payment Where Child Tax Credit Exceeds Liability for Tax	41		41	20,188		20,188	20,592		20,59
Payment Where American Opportunity Tax Credit Exceeds									
Liability for Tax	4		4	3,993		3,993	4,153		4,15
Refunding Internal Revenue Collections, Interest	127		127	1,530		1,530	1,061		1,06
Other	113		113	1,348		1,348	1,251	(**)	1,25
TotalInternal Revenue Service	4,610		4,610	133,126		133,126	128,882		128,88
Comptroller of the Currency	83	574	-491	1,044	1,170	-126	994	1,596	-602
Interest on the Public Debt:		37-4	701	1,044	1,170	120	337	1,000	00.
Interest on Treasury Debt Securities (Gross):	40.400		40.400	007 700		007 700	040.470		040.47
Public Issues (Accrual Basis)	19,433		19,433	267,726		267,726	248,170		248,170
Special Issues (Cash Basis)	-324		-324	162,237		162,237	154,014		154,01
TotalInterest on Treasury Debt Securities (Gross)	19,109		19,109	429,963		429,963	402,184		402,18
TotalInterest on the Public Debt	19,109		19,109	429,963		429,963	402,184		402,18
Other	8		8	109		109	100		10
Proprietary Receipts from the Public		46,103	-46,103		57,951	-57,951		64,574	-64,57
Intrabudgetary Transactions	-2,525		-2,525	-4,895		-4,895	-4,146		-4,140
TotalDepartment of the Treasury	30,604	46,478	-15,874	588,663	62,547	526,116	555,351	69,725	485,62
Department of Veterans Affairs:									
Joint DOD-VA Medical Facility Demonstration Fund Veterans Health Administration:	30		30	388		388	381		38
Veterans Choice Fund, Veterans Health Administration	178		178	2,517		2,517	1,235		1,23
Medical Services	4,654		4,654	52,144		52,144	50,357		50,35
Medical Support and Compliance	4,034 516		516	5,875		5,875	5,807		5,80
Medical Facilities	460		460	5,207		5,207	5,065		5,06
Other	92		58			676	1,163		698
	52	. 04		1,110		070	1,100	700	000
Benefits Programs:									
Public Enterprise Funds:	/**\	4	4			40		47	4
Housing Accounts	(**)		-1	2		-12	4		-14
Other	113		16	964		46	957		5-
Compensation and Pensions	12,969		12,969	85,737		85,737	75,231		75,23
Readjustment Benefits	1,805		1,805	14,250		14,250	13,236		13,23
Veterans Housing Benefit Program Fund	128		128	1,125		1,125	1,024		1,02
Insurance Funds:									
National Service Life	86		86	915		915	1,013		1,01
Veterans Special Life	21		20	186		85	182		7:
Other	12		12			82	68		6
TotalBenefits Programs	15,133	100	15,033	103,261	1,032	102,228	91,715	1,030	90,68
Departmental Administration:	·								
Construction	117		117	1,926		1,926	1,718		1,718
Information Technology Systems	341		341	3,827		3,827	3,827		3,82
General Operating Expenses	225	(**)	225	2,453	(**)	2,453	2,603	(**)	2,60
Other	-39		-39	909		909	840		84
Proprietary Receipts from the Public:									
National Service Life		5	-5		69	-69		78	-78
Other		336	-336		4,065	-4,065		3,916	-3,910
							_		
Intrabudgetary Transactions	-8		-8	3		3	-6		-(

01!#!#!-		This Month			Fiscal Year	to Date		Fiscal Year to	Date
Classification	Gross Outlays	Applicable Receipts	Outlays	Gross Outlays	Applicable Receipts	Outlays	Gross Outlays	Applicable Receipts	Outlays
Corps of Engineers:									
Construction	186		186	1,599		1,599	2,064		2,06
Operation and Maintenance	143		143	1,965		1,965	2,080		2,08
Flood Control and Coastal Emergencies	30		30			454	663	3	66
Harbor Maintenance Trust Fund	210		210	1,263		1,263	1,107		
Rivers and Harbors Contributed Funds	45		45			440	440		44
Other	307		307	1,281		1,281	1,126		1,12
Proprietary Receipts from the Public			-95			-615			
Intrabudgetary Transactions	(**)		(**)	(**)		(**)	(**)		(*
TotalCorps of Engineers	921	95	826	7,003	615	6,388	7,481	797	6,68
Other Defense Civil Programs: Military Retirement:									
Payment to Military Retirement Fund				79,289		79,289	75,562	2	75,56
Military Retirement Fund	9,148		9,148	61,589		61,589	56,729)	56,72
Retiree Health Care:									
Payment to Department of Defense Medicare-Eligible Retiree Health Care Fund				3,324		3,324	4,005	i	4,00
Department of Defense Medicare-Eligible Retiree Health				- , -		-,-	,		,
Care Fund	684		684	9,765		9,765	9,963	3	9,96
Educational Benefits	19		19	297	,	297	333	3	33
Other	25		25	274		274	249		24
Proprietary Receipts from the Public		. 2	-2		. 21	-21		. 21	-2
Intrabudgetary Transactions	266		266	-90,013		-90,013	-83,854		-83,85
TotalOther Defense Civil Programs	10,142	. 2	10,140	64,526	21	64,505	62,986	21	62,96
Environmental Protection Agency:		-							
Science and Technology	69		69	748		748	746	·····	74
Environmental Programs and Management	238		238	2,597		2,597	2,577		2,57
State and Tribal Assistance Grants	297		297	3,981		3,981	4,291		4,29
Payment to the Hazardous Substance Superfund				812	·	812	981		98
Hazardous Substance Superfund	113		113	1,218		1,218	919		91
Other	16	(**)	15	288	28	260	238	31	20
Proprietary Receipts from the Public		. 2	-2		. 51	-51		. 1,707	-1,70
Intrabudgetary Transactions	-37		-37	-812	!	-812	-982		-98
Offsetting Governmental Receipts	<u></u>		-1			-24			
TotalEnvironmental Protection Agency	695	3	692	8,831	102	8,729	8,770	1,765	7,00
Executive Office of the President:									
The White House	4		4	55	·	55	56		5
Office of Management and Budget	8		8	95		95	91		9
Unanticipated Needs	3		3			25	13		1
Other	16		16	220		220	234		23
Proprietary Receipts from the Public			(**)			-1			
Intrabudgetary Transactions	(**)		(**)	(**)		(**)	(**)		(**
TotalExecutive Office of the President	32	! (**)	32	396	1	395	394	(**)	39
General Services Administration:									
Real Property Activities	-204		-204	-1,086		-1,086	-997		-99
Supply and Technology Activities	-88		-88			220	7		
General Activities	29		29			232	219		
Proprietary Receipts from the Public			58						
Intrabudgetary Transactions	12		12			-9	-6		
TotalGeneral Services Administration	-250	-58	-193	-643	92	-735	-777	112	-88
International Assistance Programs:									
Millennium Challenge Corporation	63		63	717		717	726		72
International Security Assistance:									
Pakistan Counterinsurgency Capability Fund							19)	1
Foreign Military Financing Program	108		108	4,461		4,461	6,705	i	6,70
Economic Support Fund	502		502	5,422	·····	5,422	5,020)	5,02
Other	262		262			1,424	1,196		1,16
TotalInternational Security Assistance	872	! (**)	872	11,325	18	11,307	12,939	31	12,90
Multilateral Assistance:									
Contribution to the International Development									
Association				1,197		1,197	1,288	3	1,28
Other	50		50	1,449		1,449	1,907		1,90
TotalMultilateral Assistance	50		50	2,646		2,646	3,195		3,19

Ole and the second		This Month			Fiscal Year	to Date	Prior I	Fiscal Year to	o Date
Classification	Gross Outlays	Applicable Receipts	Outlays	Gross Outlays	Applicable Receipts	Outlays	Gross Outlays	Applicable Receipts	Outlays
nternational Assistance Programs: - Continued									
Agency for International Development:									
Development Assistance Program	167		167			2,581	2,535		
Assistance for Europe, Eurasia and Central Asia	9		9			51	128		
International Disaster Assistance	100		100			2,221	2,488		2,48
Operating Expenses Other	129 -63		129 -63			1,292 -102			1,20 1,06
Proprietary Receipts from the Public		705	-03 -785			-789		`	
Intrabudgetary Transactions	-5		-705 -5			-709			-17
TotalAgency for International Development	337		-449			5,248			
Overseas Private Investment Corporation:			110	0,001		0,210	7,100		,,
Overseas Private Investment Corporation. Overseas Private Investment Corporation Accounts	16	5 16	-1	501	164	337	481	196	28
Proprietary Receipts from the Public		F	-5		. 576	-576		=	
TotalOverseas Private Investment Corporation	16		-6			-239			-43
Peace Corps	42		42			395			
International Monetary Programs	-91		-91	86		86			
Military Sales Program:	-91		-91	OC.		00	1,007		1,00
Foreign Military Sales Trust Fund	2,608	3	2,608	28,237	,	28,237	28,417		28,41
Other	2,000		-3			-204			
Proprietary Receipts from the Public		0.040	-2,340			-32,052			-32,42
Other	7		7			101	106		
TotalInternational Assistance Programs	3,904		754			16,241	54,820		
	3,304	3,131	7.54	30,003	33,047	10,241	34,020	33,033	21,10
National Aeronautics and Space Administration:	450		450	F 47		F 474	F 470		F 47
Science	456 55		456			5,174			
Aeronautics Exploration	391		55 391	609 4,237		609 4,237	4,836		57 4,83
Cross Agency Support	182		182			2,673			0.70
Space Operations	475		475			4,949			
Other	143	,	143			1,192			4.00
Proprietary Receipts from the Public		4	-1	1,102	_	-5		_	
Intrabudgetary Transactions	(**)		(**)	-1		-1	-2		-
TotalNational Aeronautics and Space Administration	1,702		1,701	18,833		18,829			
National Science Foundation:		:			:				
Research and Related Activities	518	3	518	5,486		5,486	5,416		5,41
Education and Human Resources	85		85			909			86
Other	45	i	45	537		537	598		59
Proprietary Receipts from the Public		. 1	-1		. 29	-29		38	-3
TotalNational Science Foundation	648	1	647	6,933	29	6,904	6,874	38	6,83
Office of Personnel Management:									
Government Payment for Annuitants, Employees Health and									
Life Insurance Benefits	1,051		1,051	12,161		12,161	11,677		11,67
Payment to Civil Service Retirement and Disability Fund	36,664		36,664	36,664		36,664	36,115		36,11
Civil Service Retirement and Disability Fund	6,849		6,849	82,956		82,956	81,898		81,89
Employees Life Insurance Fund	248	3 264	-16	2,980	4,094	-1,115	2,952	3,713	-76
Employees and Retired Employees Health Benefits Fund	4,519	4,217	302	50,471	51,135	-664	48,672	48,146	52
Other	-89		-89			-470	-25		-2
Proprietary Receipts from the Public		. (**)	(**)		. 7	-7		7	
Intrabudgetary Transactions:									
Postal Service Contributions				-1,501		-1,501	-1,525		-1,52
Civil Service Retirement and Disability Fund:									
General Fund Contributions	-36,664		-36,664			-36,664			-36,11
Other	-3		-3			-43			
TotalOffice of Personnel Management	12,575	4,482	8,093	146,553	55,237	91,316	143,602	51,866	91,73
Small Business Administration:									
Salaries and Expenses	83		83		` '	286		,	25
Business Loans Program	2		6			444			
Disaster Loans Program	7	()	7			244			
Other	31					234			
Proprietary Receipts from the Public			(**)			-1,652			-1,87
Intrabudgetary Transactions	(**)		(**)			(**)	(**)		-
TotalSmall Business Administration	122	-1	124	1,231	1,675	-444	1,189	1,935	-74
Social Security Administration:									
Payments to Social Security Trust Funds	20)	20	32,463		32,463	30,925		30,92

		[\$ million This Month	ns]	Current	Fiscal Year	to Date	Prior	o Date	
Classification	Gross Outlays	Applicable Receipts	Outlays	Gross Outlays	Applicable Receipts	Outlays	Gross Outlays	Applicable Receipts	Outlays
Social Security Administration: - Continued									
Supplemental Security Income Program	9,371		9,371	63,351		63,351	58,901		58,901
Federal Old-Age and Survivors Insurance Trust Fund									
(Off-Budget):									
Benefit Payments	64,414		64,414	762,126		762,126	733,716		733,716
Administrative Expenses	252		252	3,393		3,393	3,485		3,485
Payment to Railroad Retirement Account				4,287		4,287	4,258		4,258
TotalFederal Old-Age and Survivors Insurance Trust Fund (Off-Budget)	64,665		64,665	769,806		769,806	741,459)	741,459
Federal Disability Insurance Trust Fund (Off-Budget):		<u> </u>		<u> </u>				· · · · · · · · · · · · · · · · · · ·	
Benefit Payments	11,884		11,884	143,130		143,130	143,009		143,009
Administrative Expenses	230		230	2,766		2,766	2,877	·	2,877
Payment to Railroad Retirement Account				376		376	419		419
Other							(**)		(**)
TotalFederal Disability Insurance Trust Fund									
(Off-Budget)	12,114		12,114	146,272		146,272	146,305		146,305
Other	23		23	225		225	223	3	223
Proprietary Receipts from the Public:									
On-Budget		374	-374		2,801	-2,801		. 2,689	-2,689
Off-Budget		3	-3		72	-72		. 81	-81
Intrabudgetary Transactions:									
Off-Budget ²	-19		-19	-32,460		-32,460	-30,923	3	-30,923
TotalSocial Security Administration	86,173	377	85,797	979,656	2,873	976,783	946,890	2,770	944,121
Independent Agencies:									
Broadcasting Board of Governors	69	(**)	69	745	(**)	745	724	(**)	723
Bureau of Consumer Financial Protection	55		55	640		640	507		507
Corporation for National and Community Service	78	(**)	78	969		968	959		958
Corporation for Public Broadcasting				485		485	445	i	445
District of Columbia:									
Courts	28	(**)	28	301	(**)	301	302	(**)	302
General and Special Payments	54		54	619	57	562	621	47	573
Equal Employment Opportunity Commission	31	(**)	30	365	3	362	367	7 5	362
Export-Import Bank of the United States	295	284	10	264	1,767	-1,504	1,303	1,326	-24
Federal Communications Commission:									
Universal Service Fund	853		853	10,011		10,011	9,141		9,141
Spectrum Auction Program Account	(**)		(**)	(**)		(**)	(**)		(**)
Other	-352	4	-356	-55	40	-95	-10) 21	-32
Federal Deposit Insurance Corporation:		-							
Deposit Insurance Fund	-2,505		-2,505	-11,393		-11,393	-11,344		-11,344
FSLIC Resolution Fund	(**)		-2	518		514	2		-1
Office of Inspector General	33		33	33		33	30		30
TotalFederal Deposit Insurance Corporation	-2,472	2	-2,474	-10,843	4	-10,846	-11,312	2 4	
Federal Drug Control Programs	19		19	234		234	321		321
Federal Housing Finance Agency	17		17	240		240	242	2	242
Institute of Museum and Library Services	24	(**)	24	225	(**)	225	229	(**)	229
Intelligence Community Management Account	(**)		(**)	374		374	490)	490
Legal Services Corporation	68		68	379		379	401		401
National Archives and Records Administration	29		27	398			375		
National Credit Union Administration	22		-139	1,120		-2,080	390		-895
National Endowment for the Arts	16	. ,	16	149		149	147		146
National Endowment for the Humanities	15	, ,	15	146		145	147	. ,	146
National Labor Relations Board	21	٠,	21	271	(**)	271	271	, ,	271
Nuclear Regulatory Commission	85	120	-36	988	869	119	1,039	912	127
Postal Service:									
Off-Budget:				70.00	70.04		70 10-	7	
Public Enterprise Funds	5,329		-423	79,966		55	72,463		
Other	(**)		(**)	264		264	258		258
Other				96		96	100)	100
Railroad Retirement Board:									
Federal Windfall Subsidy	2		2	28		28	32		32
Federal Payments to the Railroad Retirement Accounts	(**)		(**)	763		763	724		724
Railroad Unemployment Insurance Trust Fund:									
Benefit Payments	10		10	131		131	82		82

		This Month			Fiscal Year	το Date	Prior I	iscal Year to	Date
Classification	Gross Outlays	Applicable Receipts	Outlays	Gross Outlays	Applicable Receipts	Outlays	Gross Outlays	Applicable Receipts	Outlays
ndependent Agencies: - Continued	•	•	'			•			
Transfer To Administrative Funds	1		1	17		17	14		1
Rail Industry Pension Fund:									
Benefit Payments	295		295	5,081		5,081	4,958		4,95
OASDI Certifications	(**)		(**)	-1		-1	-18		-1
Transfer to Administrative Funds	6		6	73		73	72		7
Other	(**)		(**)	(**)		(**)	-1		-
National Railroad Retirement Investment Trust:									
Administrative Expenses	4		4	67		67	66		6
Transfers to the Railroad Retirement Trust Funds from									
the National Railroad Retirement Investment Trust	214		214	1,410		1,410	1,191		1,19
Railroad Social Security Equivalent Benefit Account:	720		720	7 225		7 225	7 204		7.00
Benefit Payments	738 3		738 3	7,335 30		7,335 30	7,301 33		7,30
Transfer To Administrative Funds Other	(**)		(**)	-3		-3	-8		3
Proprietary Receipts from the Public	, ,	200	-200		4 000	-1,266			45
Intrabudgetary Transactions:		200	-200		1,200	-1,200		-451	40
Payments from Other Funds to the Railroad Retirement									
Trust Funds				-4,663		-4,663	-4,677		-4,67
Other	-214		-214	-2,173		-2,173	-1,915		-1,91
TotalRailroad Retirement Board	1,059	200	859	8,094		6,828	7,855		8,30
Securities and Exchange Commission	-845	(**)	-845	241	1,200	240	34		3
Smithsonian Institution	88		88	1,004		1,004	971	(**)	97
Tennessee Valley Authority	4,861	4,859	2	44,746		68	43,816		3
Other	175		172	3,058		2,545	2,861	482	2,38
TotalIndependent Agencies	9,621	11,388	-1,767	145,495		13,162	135,455		13,57
· -	3,021	11,500	-1,707	175,735	132,333	13,102	100,400	121,073	13,57
Undistributed Offsetting Receipts: Other Interest					/**\	/**\		/**\	/*:
					(**)	(**)		(**)	(**
Employer Share, Employee Retirement: Department of Health and Human Services: Federal Hospital Insurance Trust Fund:									
Federal Employer Contributions	-320		-320	-3,625		-3,625	-3,450		-3,45
Postal Service Employer Contributions	-57		-57	-660		-660	-623		-62
Department of State:	22		00	055		055	005		00
Foreign Service Retirement and Disability Fund	-38		-38	-355		-355	-335		-33
Other Defense Civil Programs:	-1,591		-1,591	26 120		-26,130	-25,888		-25,88
Military Retirement Fund Department of Defense Medicare-Eligible Retiree Health Care Fund	-1,591		-1,591	-26,130 -6,825		-6,825	-7,229		-7,22
Office of Personnel Management:				· · · · · ·		<u> </u>	,		· ·
Civil Service Retirement and Disability Fund Social Security Administration:	-2,421		-2,421	-29,496		-29,496	-27,583		-27,58
Federal Old-Age and Survivors Insurance Trust Fund:									
Federal Employer Contributions	-1,218		-1,218	-13,871		-13,871	-13,684		-13,68
Federal Disability Insurance Trust Fund:									
Federal Employer Contributions	-288		-288	-3,065		-3,065	-2,324		-2,32
Other	(**)		(**)	-4		-4	-3		-
TotalEmployer Share, Employee Retirement	-5,934		-5,934	-84,031		-84,031	-81,120		-81,12
Interest Received by Trust Funds:									
Judicial Branch:									
Judicial Survivors Annuity Fund	2		2	8		8	16		1
Department of Health and Human Services:									
Federal Hospital Insurance Trust Fund	-50		-50	-8,043		-8,043	-8,624		-8,62
Federal Supplementary Medical Insurance Trust Fund	-35		-35	-2,020		-2,020	-2,482		-2,48
Department of Homeland Security:									_
Oil Spill Liability Trust Fund	-2		-2			-34	-35		-3
Other	-1		-1	-12		-12	-6		-
Department of Labor:				4.044		4.044	000		00
Unemployment Trust Fund	-11		-11	-1,044		-1,044	-890		-89
Department of State:	/++\		/++\	500		500	000		00
Foreign Service Retirement and Disability Fund	(**)		(**)	-596		-596	-629		-62
Department of Transportation:			-1	-261		-261	-273		-27
Airport and Airway Trust Fund			-1	-∠o1		-20T	-213		-21
Airport and Airway Trust Fund	-1								
Department of Veterans Affairs:			4	100		100	220		22
	-1 -1 (**)		-1 (**)	-188 (**)		-188 (**)	-229 (**)		-22 (*'

Table 5. Outlays of the U.S. Government, September 2016 and Other Periods - Continued

		[\$ million This Month		Current	Fiscal Year	to Date	Prior F	iscal Year to	Date
Classification	Gross Outlays	Applicable Receipts	Outlays	Gross Outlays	Applicable Receipts	Outlays	Gross Outlays	Applicable Receipts	Outlays
Undistributed Offsetting Receipts: - Continued									
Other Defense Civil Programs:									
Military Retirement Fund	682		682	-14,708		-14,708	-3,134		-3,134
Educational Benefits Fund	1		1	-62		-62	-64		-64
Armed Forces Retirement Home	(**)		(**)	-2		-2	-2		-2
Environmental Protection Agency	(**)		(**)	-35		-35	-32		-32
Office of Personnel Management:									
Civil Service Retirement and Disability Fund	-28		-28	-28,189		-28,189	-29,244		-29,244
Social Security Administration:									
Federal Old-Age and Survivors Insurance Trust Fund	-47		-47	-89,069		-89,069	-93,234		-93,234
Federal Disability Insurance Trust Fund	-6		-6	-1,506		-1,506	-2,733		-2,733
Independent Agencies:									
Railroad Retirement Board	-6		-6	-22		-22	-35		-35
Other	(**)		(**)	-17		-17	-18		-18
Other	-20		-20	-237		-237	-53		-53
TotalInterest Received by Trust Funds	475		475	-146,117		-146,117	-141,793		-141,793
Rents and Royalties on the Outer Continental Shelf Lands		338	-338		2,784	-2,784		4,556	-4,556
Spectrum Auction Proceeds				-8,436		-8,436	-18,628		-18,628
Spectrum Relocation Activities								11,500	-11,500
TotalUndistributed Offsetting Receipts	-5,458	338	-5,796	-238,584	2,784	-241,368	-241,541	16,056	-257,597
Total Outlays	412,905	89,727	323,178	4,326,153	472,053	3,854,100	4,157,174	469,384	3,687,790
Total On-Budget	332,375	83,973	248,402	3,469,818	392,071	3,077,747	3,339,587	394,871	2,944,716
Total Off-Budget	80,529	5,754	74,776	856,336	79,983	776,353	817,587	74,513	743,074
Total Surplus (+) or Deficit (-)			+33,359			-587,412			-439,089
Total On-Budget			+38,620			-621,239			-466,387
Total Off-Budget		=	-5,261		=	+33,827		=	+27,298

MEMORANDUM

Receipts Offset Against Outlays (In Millions)

	Current Fiscal Year to Date	Comparable Period Prior Fiscal Year	
Proprietary Receipts	239,468	252,298	
Intrabudgetary Transactions	801,207	686,304	
Governmental Receipts	19,869	29,535	
Total Receipts Offset Against Outlays	1,060,544	968,137	

¹ Outlays decreased by \$2 million due to additional reporting for September 2015.

Note: Details may not add to totals due to rounding.

² Includes FICA and SECA tax credits, non-contributory military service credits, special benefits for the aged and credit for the unnegotiated OASI benefit checks.

^{...} No Transactions

^(**) Less than absolute value of \$500,000

Table 6. Means of Financing the Deficit or Disposition of Surplus by the U.S. Government, September 2016 and Other Periods
[\$ millions]

Assets and Liabilities Directly Related to	(-) denote	Net Transactions es net reduction o ity or asset accou			ccount Balances irrent Fiscal Year	
Budget Off-Budget Activity	This Month	Fiscal Yea		Beginni	Close of	
		This Year	Prior Year	This Year	This Month	This Month
Liability Accounts:						
Borrowing from the Public:						
Treasury Securities, Issued Under General Financing Authorities:						
Debt Held by the Public	69,310	1,049,576	338,876	13,123,847	14,104,113	14,173,423
Intragovernmental Holdings	-6,161	373,251	-12,330	5,026,770	5,406,183	5,400,021
Total Treasury Securities Outstanding	63,148	1,422,827	326,546	18,150,618	19,510,296	19,573,445
Plus Premium on Treasury Securities	-274	-820	-401	33,809	33,263	32,989
Less Discount on Treasury Securities	405	2,721	543	90,661	92,978	93,382
Total Treasury Securities Net of Premium and Discount	62,470	1,419,285	325,602	18,093,765	19,450,580	19,513,050
Agency Securities, Issued Under Special Financing Authorities (See Schedule B; for Other Agency Borrowing, See Schedule C)	-15	267	240	24,100	24,382	24,367
Total Federal Securities	62,455	1,419,553	325,841	18,117,865	19,474,962	19,537,417
Deduct:		-			·	
Federal Securities Held as Investments of Government Accounts (See Schedule D)	-6,153	368,833	-12,398	5,026,867	5,401,852	5,395,699
Less Discount on Federal Securities Held as Investments of						
Government Accounts	-128	1,103	-1,071	25,603	26,834	26,706
Net Federal Securities Held as Investments of Government				,		
Accounts	-6,025	367,730	-11,328	5,001,263	5,375,017	5,368,993
Total Borrowing from the Public	68,480	1,051,823	337,169	13,116,602	14,099,945	14,168,425
Accrued Interest Payable to the Public	12,541	1,380	1,903	55,742	44,581	57,122
Allocations of Special Drawing Rights	52	-280	-2,784	49,574	49,242	49,294
Deposit Funds	-342	-212,821	216,396	228,549	16,070	15,728
Miscellaneous Liability Accounts (Includes Checks Outstanding Etc.)	711	2,346	13	8,179	9,813	10,525
Total Liability Accounts	81,442	842,447	552,697	13,458,646	14,219,651	14,301,093
Asset Accounts (Deduct)					·	
Cash and Monetary Assets:						
U.S. Treasury Operating Cash:						
Federal Reserve Account ¹	64,365	154,595	40,414	198,716	288,946	353,312
Balance	64,365	154,595	40,414	198,716	288,946	353,312
Special Drawing Rights:		:	<u> </u>			
Total Holdings	53	-278	-2,817	50,332	50,001	50,054
SDR Certificates Issued to Federal Reserve Banks				-5,200	-5,200	-5,200
Balance	53	-278	-2,817	45,132	44,801	44,854
Reserve Position on the U.S. Quota in the IMF:				·	÷	
U.S. Subscription to International Monetary Fund:						
Direct Quota Payments		57,205	(**)	54,424	111,629	111,629
Maintenance of Value Adjustments	122	-490	-3,680	4,705	4,093	4,215
Letter of Credit Issued to IMF	1,521	-57,766	-57	-49,715	-109,002	-107,481
Dollar Deposits with the IMF	-5	-142	-6	-167	-304	-309
Receivable/Payable (-) for Interim Maintenance of Value						
Adjustments	-263	1,422	-1,705	93	1,778	1,515
Balance	1,376	229	-5,448	9,340	8,193	9,570
Loans to International Monetary Fund	699	-949	-3,043	11,169	9,521	10,220
Other Cash and Monetary Assets	-710	-320	-73	25,776	26,167	25,457
Total Cash and Monetary Assets	65,783	153,278	29,033	290,133	377,628	443,411
Non-Federal Securities of the National Railroad Retirement						
Investment Trust	-17	-14	-1,702	23,976	23,979	23,962
Net Activity, Guaranteed Loan Financing (See Schedule E)	5,218	16,338	9,219	11,212	22,332	27,550
Net Activity, Direct Loan Financing (See Schedule E)	46,154	86,817	78,482	1,140,279	1,180,943	1,227,096
Miscellaneous Asset Accounts	-1,166	-1,555	-454	330	-59	-1,225
Total Asset Accounts	115,971	254,864	114,579	1,465,930	1,604,823	1,720,794
Excess of Liabilities (+) or Assets (-)	-34,529	587,583	438,118	11,992,717	12,614,829	12,580,299
Transactions Not Applied to Current Year's Surplus or Deficit (See Schedule A for Details)	1,170	-171	971		-1,341	-171
Total Budget and Off-Budget Federal Entities (Financing of Deficit (+)						
or Disposition of Surplus (-))	-33,359	587,412	439,089	11,992,717	12,613,488	12,580,128

¹ Major sources of information used to determine Treasury's operating cash balance include Federal Reserve Banks, Treasury Regional Finance Centers, Internal Revenue Service Centers, various electronic systems, and information on the Public Debt. Information is presented on a modified cash basis. Deposits are

reflected as received and withdrawals are reflected as processed.

Note: Details may not add to totals due to rounding.

^{...} No Transactions

^(**) Less than absolute value of \$500,000

Table 6. Schedule A-Analysis of Change in Excess of Liabilities of the U.S. Government, September 2016 and Other Periods
[S millions]

Classification	This Month	Fiscal Yea	r to Date	
Classification	i nis Month	This Year	Prior Year	
Excess of Liabilities Beginning of Period:				
Based on Composition of Unified Budget in Preceding Period	12,614,835	11,992,531	11,554,591	
Adjustments During Current Fiscal Year for Changes in Composition of				
Unified Budget:				
Revisions by Federal Agencies to the Prior Budget Results	-7	185	7	
Excess of Liabilities Beginning of Period (Current Basis)	12,614,829	11,992,717	11,554,598	
Budget Surplus (-) or Deficit:				
Based on Composition of Unified Budget in Prior Fiscal Year	-33,359	587,412	439,089	
Total Surplus (-) or Deficit (Table 2)	-33,359	587,412	439,089	
Total-On-Budget (Table 2)	-38,620	621,239	466,387	
Total-Off-Budget (Table 2)	5,261	-33,827	-27,298	
Transactions Not Applied to Current Year's Surplus or Deficit:				
Seigniorage	-550	-550	-550	
Premium/Discount on Buyback of U.S. Treasury Securities		(**)	1	
Reclassification of Aged Unreconciled Accounts		632	(**)	
Other	-620	89	-421	
Total-Transactions Not Applied to Current Year's Surplus or Deficit	-1,170	171	-971	
Excess of Liabilities Close of Period	12,580,299	12,580,299	11,992,717	

(**) Less than absolute value of \$500,000

Table 6. Schedule B-Securities Issued by Federal Agencies Under Special Financing Authorities, September 2016 and Other Periods
[\$ millions]

Oleverification		Net Transactions notes net reducti liability accounts	on of	Account Balances Current Fiscal Year			
Classification	This Month	Fiscal Ye	ar to Date	Beginı	ning of	Close of	
	THIS MOTHER	This Year	Prior Year	This Year	This Month	This Month	

Agency Securities, Issued Under Special Financing Authorities:

Obligations Guaranteed by the United States, Issued By:						
Department of Housing and Urban Development:						
Federal Housing Administration				19	19	19
Obligations Not Guaranteed by the United States, Issued By:						
Legislative Branch:						
Architect of the Capitol	1	-8	1	107	98	98
Independent Agencies:						
Federal Communications Commission				(**)	(**)	(**)
National Archives and Records Administration		-21	-20	97	75	75
Tennessee Valley Authority	-15	297	258	23,878	24,190	24,175
Total Agency Securities	-15	267	240	24,100	24,382	24,367

Note: Details may not add to totals due to rounding.

(**) Less than absolute value of \$500,000

^{...} No Transactions

^{...} No Transactions

Table 6. Schedule C (Memorandum)-Federal Agency Borrowing Financed Through the Issue of Treasury Securities,

September 2016 and Other Periods [\$ millions] Account Balances Current Fiscal Year Transactions Classification Fiscal Year to Date Beginning of Close of This Month This Month This Year Prior Year This Year This Month

Borrowing from the US Treasury:						
Department of Agriculture:						
Farm Service Agency:						
Commodity Credit Corporation	1,025	7,021	-1,894	7,917	13,914	14,938
Agricultural Credit Insurance Fund	-853	-579	2,122	10,379	10,652	9,799
Farm Storage Facility Loans	1	-82	-34	960	877	878
Apple Loans Fund		(**)			(**)	(**)
Emergency Boll Weevil Loan Fund	(**)	(**)	4	5	5	5
Rural Housing Service:	()	. ,				
Rural Housing Insurance	4	206	13	16,382	16,584	16,587
Rural Community Facility Loans Fund	(**)	829	881	6,397	7,226	7,226
Multifamily Housing Revitalization Loan Account	8	39	37	278	309	317
Rural Business - Cooperative Service:						
Rural Business and Industry Loans	4	2	1	70	67	71
Rural Development Loan Fund	(**)	-19	1	317	298	298
Rural Economic Development Loan Fund		37	40	210	247	247
Renewable Energy Guaranteed Loan Account	4	4		(**)	(**)	4
Rural Microenterprise Investment Loans	(**)	2	7	29	31	31
Biorefinery Assistance Loan Account		3			3	3
Rural Utilities Service:	******		******	*****	<u> </u>	
Rural Water and Waste Disposal Fund		433	462	12,720	13,153	13,153
Rural Electrification and Telecommunications Fund	11	-2,030	-216	12,092	10,051	10,062
Rural Telephone Bank		-35	-45	248	213	213
Distance Learning and Telemedicine Program	(**)	-44	-145	1,201	1,157	1,157
Foreign Agricultural Service	1	-52	-60	688	635	636
Department of Commerce:	'	-52	-00	000	033	030
•						
National Oceanic and Atmospheric Administration: Fisheries Finance	-82	-29	-6	505	558	475
			-o -22			
State and Local Implementation Fund			-22			
National Telecommunications and Information Administration:			770			
Public Safety Trust Fund			-779			
Department of DefenseMilitary Programs:		400	440		4 000	
Family Housing Improvement Loans	-9	122	116	1,507	1,639	1,630
Department of Education:						
College Housing and Academic Facilities Loans	-4	-4	-4	29	29	25
Federal Direct Student Loans	-37,723	80,817	88,357	943,636	1,062,176	1,024,453
Teach Grant Loans	-9	67	91	646	722	713
Temporary Student Loan Purchase Authority	-3,925	-4,883	-3,465	62,809	61,850	57,925
Federal Family Education Loans				43,254	43,254	43,254
Department of Energy:						
Bonneville Power Administration Fund	-20	110	407	4,649	4,779	4,759
Western Area Power Administration - Recovery Act			5	97	97	97
Advanced Technology Vehicles Manufacturing Loans	7	7	3	30	30	37
Title 17 Innovative Technology Loans	49	131	94	186	267	316
Department of Health and Human Services:						
Consumer Operated and Oriented Plan	3	56	204	1,061	1,114	1,117
Consumer Operated and Oriented Plan Program Contingency Fund		49	207	244	293	293
Department of Homeland Security:						
National Flood Insurance Fund			-1,000	23,000	23,000	23,000
Disaster Assistance Loan Fund	-2	-3	-62	20	19	17
Department of Housing and Urban Development:						
Public and Indian Housing Programs:						
Low-Rent Public Housing - Loans and Other Expenses				116	116	116
Native Hawaiian Housing Loans	(**)	(**)	(**)	6	6	6
Housing Programs:	()	. ,	()			
Emergency Homeowners' Relief Fund	-1	-1	-1	2	2	1
Federal Housing Administration	-1,162	3,398	-607	26,921	31,481	30,318
Green Retrofit Program for Multifamily Housing-Recovery Act	2	2	-5	3	3	50,510
Department of the Interior:						
Bureau of Indian Affairs and Bureau of Indian Education		-1	1	6	4	4
Bureau of Reclamation Loan Fund	-1	-1	-1	33	33	32
Dareda of Necialitation Loan Failu	-1	-1	-1	33	33	32

Table 6. Schedule C (Memorandum)-Federal Agency Borrowing Financed Through the Issue of Treasury Securities, September 2016 and Other Periods - Continued

[\$ millions] Account Balances **Transactions Current Fiscal Year** Classification Fiscal Year to Date Beginning of Close of This Month This Year Prior Year This Year This Month This Month Borrowing from the US Treasury: - Continued Assistance to American Samoa Loan Fund (**) (**) Department of Labor: Black Lung Disability Trust Fund -71 -307 4,427 4,427 4,355 Department of State: (**) Repatriation Loans -1 (**) Department of Transportation: Federal Highway Administration: 8,014 Transportation Infrastructure Finance and Innovation Fund 90 1,779 671 9,703 9,792 Federal Railroad Administration: Railroad Rehabilitation and Improvement Loan Fund 72 117 116 959 1,004 1,076 Other (**) (**) (**) Department of the Treasury: Departmental Offices: Community Development Financial Institutions Fund 3 67 69 1 13 68 -1,008 7,026 Temporary Credit and Liquidity Program 1.046 6.018 6,018 Troubled Asset Relief Program 51 -886 418 469 469 Small Business Lending Financing Fund -2,000 -750 2,462 462 462 Federal Financing Bank Revolving Fund -129 993 1,522 58,050 59,172 59,043 Department of Veterans Affairs: -70 -106 605 570 500 Veterans Housing Benefit Program Fund -18 Native American Veteran Housing Fund -3 69 67 Vocational Rehabilitation Loan Fund -3 (**) (**) 1 4 Corps of Engineers: Washington Aqueduct (**) (**) (**) 1 1 Environmental Protection Agency: (**) (**) (**) (**) Abatement, Control, and Compliance Loan Program (**) International Assistance Programs: International Security Assistance: 2,457 2,457 2,457 Foreign Military Loan Program 2 Military Debt Reduction 2 2 39 39 41 Agency for International Development: International Debt Reduction -68 -68 478 478 410 (**) Development Credit Authority Loan Fund (**) (**) 3 Overseas Private Investment Corporation 93 334 -649 2,157 2,398 2,491 International Monetary Programs -7,197 -650 7,197 Small Business Administration: -46 213 1,715 1,974 1,928 Business Loan Fund Disaster Loan Fund 29 631 -590 5,461 6,063 6,092 Independent Agencies: Export-Import Bank of the United States 2,296 22,725 25,022 752 1,092 24,270 National Credit Union Administration -1,300 -300 2,300 1,000 1,000 Presidio Trust -2 -2 -2 48 48 Railroad Retirement Board: Social Security Equivalent Benefit Account 374 79 -34 3,498 3,203 3,577 Smithsonian Institution: John F. Kennedy Center Parking Facilities 20 **Total Borrowing from the US Treasury** -41,657 82,771 82,904 1,306,402 1,430,830 1,389,173 Borrowing from the Federal Financing Bank: Department of Agriculture: Rural Utilities Service: Rural Electrification and Telecommunications Fund -186 1,664 -1,050 41,675 43,525 43,339 Department of Education: Historically Black College and University Capital Financing 3 52 124 1,384 1,433 1,436 Fund Department of Energy: Advanced Technology Vehicles Manufacturing Loans -650 4,510 4,022 3,860 -163 -650 11,544 Title 17 Innovative Technology Loans 520 1,650 11,019 11,539 -5 Department of Health and Human Services: Health Maintenance Organization Loan and Loan Guarantee Fund (**) (**) (**) Department of Housing and Urban Development:

Housing Programs:

Table 6. Schedule C (Memorandum)-Federal Agency Borrowing Financed Through the Issue of Treasury Securities, September 2016 and Other Periods - Continued

	[\$ millio	ons]					
		Transactions		Account Balances Current Fiscal Year			
Classification		Fiscal Year to Date Beginning of		ing of	Close of		
	This Month	This Year	Prior Year	This Year	This Month	This Month	
Borrowing from the Federal Financing Bank: - Continued							
Federal Housing Administration	14	451	102	102	539	554	
Department of the Treasury:							
Departmental Offices:							
Community Development Financial Institutions Fund	2	202	88	125	325	328	
Department of Veterans Affairs:							
Guaranteed Transitional Housing Loans for Homeless Veterans		(**)	(**)	5	4	4	
Independent Agencies:							
Postal Service	(**)	(**)		15,000	15,000	15,000	

-334

Note: Details may not add to totals due to rounding.

Total Borrowing from the Federal Financing Bank

Note: This table includes lending by the Federal Financing Bank accomplished by the purchase of agency financial assets, by the acquisition of agency debt securities, and by direct loans on behalf of an agency. The Federal Financing Bank borrows from Treasury and issues its own securities and in turn may loan

these funds to agencies in lieu of agencies borrowing directly through Treasury or issuing their own securities.

73,820

76,392

76,058

264

- ... No Transactions
- (**) Less than absolute value of \$500,000

2,239

Table 6. Schedule D-Investments of Federal Government Accounts in Federal Securities, September 2016 and Other Periods [\$ millions]

	[\$ milli	ions]				
Classification	Net I	Purchases or Sale	s (-)		es Held as Invest urrent Fiscal Year	
	This Month	Fiscal Year	ar to Date Prior Year	Beginn This Year	ing of This Month	Close of This Month
Federal Funds:		Tills Teal	THOI Teal	Tilis Teal	THIS MOTHER	THIS WORLD
Department of Agriculture	12	12	39	182	182	194
Department of Commerce	-3				3	
Department of DefenseMilitary Programs:						
Defense Cooperation Account		(**)	(**)	8	8	8
Department of Energy	-393	-288	221	55,685	55,789	55,396
Department of Health and Human Services	-5,357	-1,482	-48	2,053	5,928	57
Department of Homeland Security		784	255	255	1,039	1,03
Department of Housing and Urban Development:						
Housing Programs:						
Federal Housing Administration Fund	1,018	21,709	8,353	14,733	35,423	36,44
Government National Mortgage Association:						
Guarantees of Mortgage-Backed Securities	3,213	3,031	12,772	12,923	12,741	15,95
Department of the Interior	-194	857	501	7,349	8,400	8,200
Department of Labor	995	5,201	1,043	18,534	22,739	23,73
Department of State: Foreign Service Potiroment and Disability Fund	1		1	1	2	
Foreign Service Retirement and Disability Fund	-116	-249	1 -11	2,168	2,035	1,920
Department of Transportation Department of the Treasury	-116 -18	-249 -2,092	2,260	2,168	25,503	25,48
Department of the Treasury Department of Veterans Affairs:	-10	-2,092	2,200	21,377	20,003	25,460
Veterans Reopened Insurance Fund	-3	-26	-29	170	147	144
Servicemen'S Group Life Insurance Fund		(**)	(**)	1,10	1	1-7-
Other Defense Civil Programs:		()	()	•	•	
Uniformed Services Retiree Health Care Fund	-849	7,689	5,421	205,793	214,331	213,482
Office of Personnel Management:		,,,,,	5,		_: ,,,,,,,,	,
Postal Service Contributions		6,258	-3,231	45,237	51,495	51,495
Independent Agencies:		,	,	,	•	,
Federal Deposit Insurance Corporation:						
Deposit Insurance Fund	2,472	11,428	11,346	60,096	69,052	71,524
FSLIC Resolution Fund	(**)	1	1	828	828	828
Federal Housing Finance Agency	-17	-2	-2	62	76	60
National Credit Union Administration	134	784	622	12,177	12,826	12,96
Postal Service	383	1,365	1,713	7,163	8,145	8,527
Tennessee Valley Authority	(**)	(**)		25	25	25
Other						
Treasury Securities	353	178	771	17,961	17,785	18,138
Other	-145	-77	-949	12,601	12,669	12,524
Total Treasury Securities	1,486	55,081	41,047	503,579	557,174	558,660
Total Federal Funds	1,486	55,081	41,047	503,579	557,174	558,660
Trust Funds:						
Legislative Branch:						
Library of Congress	(**)	1	-6	23	24	24
United States Tax Court		(**)	(**)	11	12	12
Other	-1	1	-2	28	29	29
Judicial Branch:	44	20	4	4.000	4.400	4 4 4 4
Judicial Retirement Funds	-11	36	-1	1,082	1,130	1,119
Department of Agriculture Department of Commerce	333	333		6	6	333
Department of Commerce Department of DefenseMilitary Programs:	333	333				33.
Voluntary Separation Incentive Fund	-9	-28	-39	182	163	154
Other	-6	532	-553	323	860	854
Department of Health and Human Services:		002	000	020	000	
Federal Hospital Insurance Trust Fund	-3,201	-3,249	-6,750	195,458	195,410	192,209
Federal Supplementary Medical Insurance Trust Fund	-16,711	-2,793	-2,263	66,128	80,047	63,330
Other	33	145	96	3,482	3,593	3,626
Department of Homeland Security	51	677	596	6,185	6,812	6,862
Department of the Interior	10	8	(**)	9	7	1
Department of Labor:						
Unemployment Trust Fund	-2,317	9,408	8,449	44,368	56,094	53,770
Other	-8	2	-7	56	65	57
Department of State:						
Foreign Service Retirement and Disability Fund	-36	201	352	18,144	18,382	18,346
Other	1	-1	4	47	46	47

Table 6. Schedule D-Investments of Federal Government Accounts in Federal Securities, September 2016 and Other Periods - Continued [\$ millions]

This Month 549 -4,060 481	Fiscal Yea This Year 685 56,962	r to Date Prior Year -43	Beginni This Year	urrent Fiscal Year ing of This Month	Close of This Month
549 -4,060 481	This Year 685 56,962	Prior Year	This Year	_	
549 -4,060 481	685 56,962	-43		This Month	
-4,060 481	56,962		12 746		
-4,060 481	56,962		12 716		
-4,060 481	56,962		10 716		
481	,	0.000	12,710	12,851	13,400
	237	-3,029	7,667	68,688	64,629
		765	2,409	2,166	2,646
	(**)	41	106	106	106
-82	-658	-726	4,903	4,327	4,246
(**)	-2	-2	6	4	4
-19	-85	-78	1,785	1,720	1,700
-60	90	321	8,760	8,911	8,850
-8,537	60,086	47,849	530,960	599,583	591,046
-16	-154	-204	1,420	1,281	1,265
-157	-433	1,845	5,731	5,455	5,298
(**)	(**)	(**)	16	16	16
32,578	155,894	-125,902	731,267	854,583	887,16
16	1,209	745	43,958	45,151	45,167
-305	708	-538	23,021	24,034	23,729
-7,557	30,063	53,844	2,766,649	2,804,269	2,796,712
1,447	4,242	-28,475	41,638	44,433	45,880
(**)	-1	-1	54	52	52
1	(**)		38	37	38
-31	-557	85	2,755	2,228	2,197
(**)	(**)	1	5	5	
, ,	. ,				
-15	192	179	1,892	2,099	2,084
-7,638	313,751	-53,446	4,523,283	4,844,673	4,837,035
(**)	(**)	1	5	5	
-7,639	313,751	-53,445	4,523,288	4,844,678	4,837,039
-6,153	368,833	-12,398	5,026,867	5,401,852	5,395,699
	-19 -60 -8,537 -16 -157 (**) 32,578 16 -305 -7,557 1,447 (**) 1 -31 (**) -7,638 (**) -7,639	-19 -85 -60 90 -8,537 60,086 -16 -154 -157 -433 (***) (***) 32,578 155,894 16 1,209 -305 708 -7,557 30,063 1,447 4,242 (**) -1 1 (***) -31 -557 (***) (***) -15 192 -7,638 313,751 (***) (***)	-19	-19	-19

Note: Investments are in Treasury securities unless otherwise noted.

... No Transactions

^(**) Less than absolute value of \$500,000

Table 6. Schedule E-Net Activity, Guaranteed and Direct Loan Financing, September 2016 and Other Periods
[\$ millions]

Net Transactions

(-) denotes net reduction of

Account Balances Current Fiscal Year

Classification	(-) de	notes net reduction asset accounts	on of	Current Fiscal Year		г	
Classification		Fiscal Yea	er to Date	Beginr	ning of	Close of	
	This Month	This Year	Prior Year	This Year	This Month	This Month	
Guaranteed Loan Financing Activity:							
Department of Agriculture:							
Farm Service Agency:			••				
Commodity Credit Corporation Export Fund	15	-20	23	262	228	24:	
Agricultural Credit Insurance Fund	-2	-18	-28	-205	-221	-223	
Natural Resources Conservation Service: Agricultural Resource Conservation Demonstration Program				(**)	(**)	(**	
Rural Housing Service:				()	()	(
Rural Community Facility Loans	-1	-6	40	-17	-23	-2:	
Rural Housing Insurance Fund	-159	-3,226	-34	-3,701	-6,768	-6,927	
Rural Business - Cooperative Service:		5,225		2,7.2.1	2,. 22	0,02	
Rural Business and Industry Loans	1	83	142	-346	-263	-262	
Renewable Energy Guaranteed Loan Account	-2	-10	(**)	-22	-30	-3:	
Biorefinery Assistance Loan Account	(**)	12	-7	-28	-15	-16	
Rural Utilities Service:							
Rural Water and Waste Disposal Fund	(**)	(**)	(**)	-25	-25	-2	
Department of Commerce:							
General Administration:							
Emergency Oil, Gas, and Steel Account				5	5	ŧ	
Department of DefenseMilitary Programs	-2	-13	-8	-67	-78	-80	
Department of Education:							
Office of Student Financial Assistance:							
Federal Family Education Loans	1,601	-891	-2,865	35,149	32,657	34,258	
Department of Energy:							
Title 17 Innovative Technology Loans	-5	67	4	-225	-153	-158	
Department of Health and Human Services:							
Health Resources and Services Administration:	/**\	/++\	/++\	•	•		
Health Center Loans	(**)	(**)	(**)	-2	-2	-2	
Health Education Assitance Loans				-70	-70	-70	
Department of Housing and Urban Development:							
Public and Indian Housing Programs:	25	40	2	-159	172	20-	
Indian Housing Loans Native Hawaiian Housing Loans	-35 (**)	-49 (**)	-3 (**)	-159	-173 2	-207	
Community Planning and Development:	()	()	()	2			
Community Planning and Development. Community Development Loans	52	51	-5	-114	-115	-63	
Housing Programs:	32	31	-5	-114	-113	-00	
FHA-Mutual Mortgage Insurance Loans	997	20,566	7,724	-8,107	11,462	12,459	
FHA-General and Special Risk Fund	78	177	2,985	-1,527	-1,428	-1,351	
Home Ownership Preservation Entity Fund	-1	(**)	2,000	-16	-16	-17	
Government National Mortgage Association:	<u>'</u>	()		10		• •	
Guarantees of Mortgage-Backed Securities	2,974	891	2,714	6,114	4,031	7,005	
Department of the Interior:	_,-,-		_,	2,	.,	.,,,,	
Bureau of Indian Affairs and Bureau of Indian Education	-2	-14	17	-42	-54	-56	
Department of Transportation:							
Office of the Secretary:							
Minority Business Resource Center Fund	(**)	(**)	(**)	(**)	(**)	(**	
Federal Highway Administration:							
Transportation Infrastructure Finance and Innovation Fund				(**)	(**)	(**	
Maritime Administration:							
Maritime Guaranteed Loan (Title XI) Fund	-7	-162	31	-200	-355	-362	
Department of the Treasury:							
Departmental Offices:							
Air Transportation Stabilization Fund				(**)	(**)	(**	
Troubled Assets Insurance Financing Fund				(**)	(**)	(**	
Troubled Asset Relief Program	(**)	2	2	-11	-8	-(
Department of Veterans Affairs:							
Veterans Benefits Administration:							
Veterans Housing Benefit Program Fund	-360	-1,787	-1,274	-9,008	-10,435	-10,795	
International Assistance Programs:							
Agency for International Development:							

Table 6. Schedule E-Net Activity, Guaranteed and Direct Loan Financing, September 2016 and Other Periods - Continued
[\$ millions]

Classification	Net Transactions (-) denotes net reduction of asset accounts			ccount Balances urrent Fiscal Year	,	
	Thio Month	Fiscal Yea	r to Date	Beginn	ing of	Close of
	This Month	This Year	Prior Year	This Year	This Month	This Month
Guaranteed Loan Financing Activity: - Continued	040	040	F7F	774	774	000
Ukraine Export Credit Insurance Fund	-219	-219	-575	-771	-771	-990
Loan Guarantees to Israel Urban and Environmental Credit Guaranteed Loans	-11	-11	-96	-1,321	-1,321	-1,332 -47
Microenterprise and Small Enterprise Development	(**)	2	6	-49 (**)	-47 (**)	-4 <i>/</i> (**)
Development Credit Authority Loan Fund	-4	-13	6	-66	-75	-79
Loan Guarantees to Egypt	555	555	-74	-555	-555	-73
Tunisia Loan Fund	-37	-37	-194	-447	-447	-484
Overseas Private Investment Corporation	2	65	138	287	349	352
Small Business Administration:	-	55	.00	20.	0.10	002
Business Loan Fund	-142	15	472	-1,752	-1,596	-1,738
Independent Agencies:				, -	,	,
Export-Import Bank of the United States	-68	327	76	-1,752	-1,357	-1,425
Net Activity, Guaranteed Loan Financing	5,218	16,338	9,219	11,212	22,332	27,550
Direct Loan Financing Activity:				<u>-</u>	<u> </u>	
Department of Agriculture:						
Farm Service Agency:						
Agricultural Credit Insurance Fund	298	727	981	8,434	8,863	9,161
Farm Storage Facility Loans	17	-28	5	780	735	752
Apple Loans Fund	(**)	(**)	(**)	(**)	(**)	(**)
Emergency Boll Weevil Loan Fund	(**)	(**)	4	5	5	5
Rural Housing Service:	()	()				
Rural Community Facility Loans Fund	222	804	344	5,301	5,883	6,105
Rural Housing Insurance Fund	597	172	97	15,361	14,936	15,533
Multifamily Housing Revitalization Loan Account	20	44	35	246	270	290
Rural Business - Cooperative Service:						
Rural Business and Industry Loan Fund	1	-9	-18	24	14	15
Rural Development Loan Fund	12	-6	-8	285	267	279
Rural Economic Development Loan Fund	5	8	23	168	171	176
Rural Microenterprise Investment Loans	1	2	6	26	28	29
Rural Utilities Service:						
Rural Water and Waste Disposal Loans	442	221	68	10,880	10,660	11,101
Rural Electrification and Telecommunications Fund	113	-81	-2,860	47,409	47,215	47,328
Rural Telephone Bank	6	-38	-33	215	171	177
Distance Learning and Telemedicine Program	20	35	-111	942	957	977
Rural Development Insurance Fund				1,065	1,065	1,065
Foreign Agricultural Service:						
P.L. 480 Direct Loan Fund	33	-48	-54	603	522	555
International Debt Reduction	-1	-6	-9	-14	-20	-20
Department of Commerce:						
National Oceanic and Atmospheric Administration:						
Fisheries Finance	18	-33	-8	503	451	470
Department of DefenseMilitary Programs	58	123	116	1,507	1,572	1,630
Department of Education:						
Office of Postsecondary Education:						
College Housing and Academic Facilities Loans	(**)	(**)	(**)	4	4	4
Historically Black College and University Capital Financing						
Fund	3	54	175	1,237	1,288	1,291
Office of Student Financial Assistance:	44.044	22.212	0= 000	202 442		.==
Federal Direct Student Loans	41,811	92,212	85,868	883,419	933,820	975,631
Teach Grant Loans	23	60	95	630	667	690
Temporary Student Loan Purchase Authority	1,889	-8,771	-6,162	95,063	84,403	86,292
Department of Energy:	4.40	005	004	4.000	0.000	0.77
Advanced Technology Vehicles Manufacturing Loans	-149	-625 671	-631	4,398	3,922	3,774
Title 17 Innovative Technology Loans	-63	671	1,843	10,149	10,883	10,820
Department of Health and Human Services:	400	204	220	007	4.000	605
Consumer Operated and Oriented Plan Consumer Operated and Oriented Plan Program Contingency Fund	-493 -95	-381	229	987	1,098	605
Department of Homeland Security:	-95	-31	168	199	263	168
Disaster Assistance Loan Fund	(**)	28	-78	-70	-42	40
Disaster Assistance Luan Fund	("")	28	-18	-70	-42	-42

Table 6. Schedule E-Net Activity, Guaranteed and Direct Loan Financing, September 2016 and Other Periods - Continued
[\$ millions]

Net Transactions

(-) denotes net reduction of

Account Balances Current Fiscal Year

Classification	()	asset accounts		Current riscar rear			
	T1 : 11	Fiscal Yea	r to Date	Beginı	ning of	Close of	
	This Month	This Year	Prior Year	This Year	This Month	This Month	
Direct Loan Financing Activity: - Continued							
Housing Programs:	/**\	4	4	(**)	(**)	/**	
Emergency Homeowners' Relief Fund	(**)	-1	-1	(**)	(**)	(**	
FHA-Mutual Mortgage Insurance Loans	(**)	(**)	(**)	-6	-6	-(
FHA-General and Special Risk Fund	34	517 7	112 -7	112 -2	595	628	
Green Retrofit Program for Multifamily Housing Fund	13	1	-/	-2	-8		
Department of the Interior:	2	-1	-1	34	31	3	
Bureau of Reclamation							
Bureau of Indian Affairs and Bureau of Indian Education	(**)	(**)	1	4	4	4	
Assistance to American Samoa Loan Fund	(**)	(**)	(**)	9	8		
Department of State:							
Administration of Foreign Affairs:	0	/**\	/**\	(**)	4		
Repatriation Loans	2	(**)	(**)	(**)	-1		
Department of Transportation:							
Federal Highway Administration:	005	4.755	0.40	7 440	0.700	0.47	
Transportation Infrastructure Finance and Innovation Fund	385	1,755	646	7,416	8,786	9,170	
Tiger Tifia Loan Fund	21	21	27	596	596	618	
Federal Railroad Administration:	400	440	400	200	074	4.05	
Railroad Rehabilitation and Improvement Loan Fund	182	116	102	936	871	1,052	
Department of the Treasury:							
Departmental Offices:	_	225	100	404	004	004	
Community Development Financial Institutions Fund	5	205	100	191	391	396	
GSE Mortgage-Backed Securities Purchase Program				4,613	4,613	4,613	
Temporary Credit and Liquidity Program	-19	-1,223	-1,024	6,881	5,678	5,658	
Troubled Asset Relief Program	4	140	-418	278	415	419	
Small Business Lending Program	-6	-1,925	-821	2,353	434	428	
Bureau of the Fiscal Service				(**)	(**)	(**	
Department of Veterans Affairs:							
Veterans Benefits Administration:	40	74	40	F44	407	4.44	
Veterans Housing Benefit Program Fund	13	-71	-19	511	427	440	
Native American Veteran Housing Fund	2	(**)	1	65	62		
Transitional Housing Loans	(**)	(**)	(**)	(**)	(**)	(**	
Vocational Rehabilitation Loan Fund	(**)	(**)	(**)	1	1	•	
Environmental Protection Agency:	(**)	/**\	/**\	/**\	(**)		
Abatement, Control, and Compliance Loan Program	(**)	(**)	(**)	(**)	(**)		
International Assistance Programs:							
International Security Assistance:	100	E7	11	16	100	7	
Foreign Military Loan Program	126	-57	11	-16	-198	-7:	
Military Debt Reduction	-10	-10	2	39	39	30	
Agency for International Development:	4	00	200	F.7	20	0.	
International Debt Reduction	-1	-26	-36	57	32		
Overseas Private Investment Corporation	47	246	128	1,519	1,718		
International Monetary Programs	-69	-2	-207	-276	-209	-278	
Small Business Administration:		/**\	40	100	454	40	
Business Loan Fund	6	(**) -219	12	160	154	160	
Disaster Loan Fund	160	-219	-425	5,147	4,768	4,928	
Independent Agencies:	400	0.000	04.4	40.000	04.074		
Export-Import Bank of the United States	468	2,239	214	19,902	21,674	22,14	
Federal Communications Commission:	/**\	2	/**\	2	/**\	/++	
Spectrum Auction Loan Fund	(**)	3	(**)	-3	1 190 042	1 227 006	
Net Activity, Direct Loan Financing	46,154	86,817	78,482	1,140,279	1,180,943	1,227,096	

Note: Details may not add to totals due to rounding.

Note: Federal credit programs provide benefits to the public in the form of direct loans and loan guarantees. This table reflects cash transactions and balances of the nonbudgetary financing fund accounts that result from the disbursement of loans, collection of fees, repayment of principal, sale of collateral, interest, and subsidy received from the credit program accounts at

net present value in accordance with the Credit Reform Act of 1990. Unreimbursed costs such as administrative expenses and subsidy payments are reported on a cash basis and included within each program's budgetary totals in Table 5.

^{...} No Transactions

^(**) Less than absolute value of \$500,000

Table 7. Receipts and Outlays of the U.S. Government by Month, Fiscal Year 2016

Classification	Oct.	Nov.	Dec.	Jan.	Feb.	March	April	Мау	June	July	Aug.	Sept.	Fiscal Year to Date	Com- parable Period Prior F.Y.
Receipts:														
Individual Income Taxes	109,220	,	,	181,230	64,732	,	266,172		133,828		,	,	1,546,075	, ,
Corporation Income Taxes	4,256	3,673	76,971	7,194	-3,457	33,271	35,667	4,542	61,272	8,554	1,137	66,492	299,571	343,79
Social Insurance and Retirement Receipts: Employment and General Retirement	74,382	80,442	77.872	99,198	78,850	03 038	109,529	82 860	110,489	80,169	82,095	02 /81	1,062,305	1 010 42
Unemployment Insurance	2,156	4,830	343	2,214	6,269		5,426	17,786	279	1,865	6,731	487	48,853	
Other Retirement	311	297	370	298	329		306	304	306	376	358	317	3,905	,
Excise Taxes	5,577	7,568	6,723	6,122	6,661	6,600	5,987	6,805	6,910	6,077	7,448	22,566	95,045	98,27
Estate and Gift Taxes	2,132	1,713	2,188	1,270	1,320	1,601	3,148	1,492	1,678	1,571	1,762	1,479	21,354	19,23
Customs Duties	3,435	2,887	2,891	3,047	2,540	2,873	2,798	2,427	2,781	3,059	2,953	3,145	34,837	35,04
Miscellaneous Receipts	9,577	9,944	33,546		11,902		9,400	11,431	12,028	8,461	13,886	9,942	154,743	
TotalReceipts This Year	211,046	204,968	349,631	313,579	169,147	227,848	438,432	224,604	329,572	209,998	231,327	356,537	3,266,688	
(On-Budget)	155,934	145,440	292,239	237,261	108,015	154,634	354,420	160,264	244,179	148,604	168,497	287,022	2,456,509	
(Off-Budget)	55,112	59,528	57,392	76,318	61,132	73,213	84,012	64,340	85,394	61,394	62,830	69,515	810,180	
TotalReceipts Prior Year	212,719	191,436	335,327	306,742	139,388	234,187	471,801	212,386	342,933	225,493	210,837	365,451		3,248,70
(On-Budget)	160.464	135,169	280.293	233.755	79.456	158,782	390.011	151.023	269.307	168.296	151.537	300.236		2,478,33
(Off-Budget)	52,255			72,987			81,790		73,626			65,216		770,37
	====	00,207		72,007		70,100	01,700	01,000	70,020	07,707		00,2 10		
Outlays: Legislative Branch	405	338	372	342	392	344	343	334	347	352	418	357	4,344	4,32
Judicial Branch	611	584	702		613		589	576	606	695	595	723	7,497	
Department of Agriculture:													, -	, -
Commodity Credit Corporation	4,881	4,225	2,063	793	115	-450	-674	-471	-404	-106	-299	-86	9,588	6,69
Foreign Agricultural Service	119	65	67	87	295	136	252	115	151	192	86	91	1,656	1,37
Other	12,388	11,698	12,202	10,086	10,704	11,230	9,759	10,527	10,531	8,911	12,339	6,543	126,918	131,04
Department of Commerce	644	748	781	662	980	695	652	829	686	689	973	823	9,162	8,95
Department of DefenseMilitary Programs:														
Military Personnel	27,854	6,582	14,976	6,459	10,856		14,403	7,132	11,287	11,154	11,228	15,739	147,905	145,20
Operation and Maintenance	17,085	19,149	21,082	17,999	18,885	23,472	20,266	19,186	21,377	20,247	20,809	23,575	243,131	247,23
International Reconstruction and Other		(44)			(44)	(++)							(++)	
Assistance	6 107	(**)		0.744	(**)	(**)	7 476	7 400		7 201		10 000	(**)	(*
Procurement Research, Development, Test, and Evaluation	6,107 4,190	11,111 4,356	10,382 6,690	8,741 4,586	7,191 4,718	9,254 7,416	7,476 5,348	7,429 4,584	8,309 5,765	7,201 4,827	8,554 5,318	10,898 7,075	102,651 64,873	
Military Construction	898	574	700	205	639		539	576	395	539	645	333	6,677	8,11
Family Housing	171	98	73	134	115		101	74	83	111	132	119	1,303	,
Revolving and Management Funds	425	-385	998	-693	-238	-253	-515	-397	-81	837	-204	341	-165	
Other	974	-57	-826	-68	424	189	-617	1,213	-861	-227	-673	-483	-1,011	-2,02
Total Department of DefenseMilitary Programs	57,705	41,427	54,075	37,363	42,591	51,039	47,001	39,797	46,273	44,688	45,810	57,596	565,364	562,50
Department of Education	3,470	5,500	5,063	8,668	9,016	5,640	4,882	5,122	12,096	3,980	7,391	6,153	76,981	90,03
Department of Energy	2,544	1,389	2,399	1,838	1,671	2,485	2,344	2,209	2,185	1,573	1,927	3,288	25,852	25,42
Department of Health and Human Services:														
National Institutes of Health	2,218	2,336	2,380	2,255	2,358	2,608	2,413	2,494	2,651	2,391	2,695	2,456	29,255	29,29
Centers for Medicare and Medicaid Services:	20.040	00.704	20.005	00.404	00.000	00.540	20.004	00.000	00.000	04.400	04 047	20.770	200,000	0.40.70
Grants to States for Medicaid Federal Hospital Insurance Trust Fund	32,349 30,085	26,704 14,894	32,335 23,795					29,930 17,294	29,639 24,617		31,247 26,758	30,773 32,132	368,280 297,201	349,76 281,93
Federal Supplementary Medical Insurance	30,063	14,094	23,793	21,013	23,497	20,030	30,443	17,294	24,017	25,234	20,730	32,132	297,201	201,93
Trust Fund	53,529	15,437	29,638	28,101	29,488	32,805	45,683	16,537	31,360	32,903	35,682	48,520	399,683	356,93
Other	33,999	18,861	27,828		23,589		36,094	23,692	30,244		29,112	30,698	352,176	
Administration for Children and Families	3,599	3,967	4,428	4,171	4,203	4,616	3,977	4,131	4,072	4,087	4,508	5,147	50,905	50,24
Other	-38,865	-21,258	-32,490	-30,838	-26,619	-47,308	-40,004	-28,316	-35,553	-28,769	-28,357	-36,158	-394,536	-348,84
Department of Homeland Security	3,812	3,158	4,083	3,011	4,461	3,545	3,531	2,779	3,700	3,363	4,796	4,955	45,195	42,56
Department of Housing and Urban Development	3,216	3,406	3,554	3,334	3,151	3,578	-6,689	3,325	3,294	3,240	2,987	-3	26,393	
Department of the Interior	915	780	939		927	1,364	957	776	1,489	1,075	1,337	1,137	12,584	
Department of Labor:	2,167	2,381	1,684	2,099	2,864	2,630	-632	5,536	2,750	2,477	3,237	2,330	29,523	26,91
Department of Labor:	2 522	2 704	2 205	3 222	2 F0F	2 024	3 030	2 1 40	2 224	2 101	2 112	2 622	26 404	36 E6
Unemployment Trust Fund Other	2,532 -5,681	2,704 1,117	3,395 1,637	3,332 1,393	3,585 592		3,028 986	3,149 1,023	2,834 1,199	2,181 707	3,113 842	2,623 32	36,401 4,970	36,56 8,65
Department of State	2,583	2,220	2,165		1,726		1,215	3,159	2,327	2,024	1,916	7,021	29,448	
Department of State Department of Transportation:	۷,505	۷,۵۷	۷, ۱۵۵	1,004	1,720	1,447	1,413	3,139	2,321	2,024	1,310	7,021	20, 44 0	20,49
Highway Trust Fund	2,238	4,499	3,281	2,400	2,591	2,950	2,897	3,476	4,422	3,679	5,281	5,707	43,421	41,65
Other	1,961	2,959	3,685		2,707	3,152	2,239	2,722	3,046	3,011	3,415	3,920	34,998	
Department of the Treasury:														

Table 7. Receipts and Outlays of the U.S. Government by Month, Fiscal Year 2016 - Continued

				[\$	millions]									Com-
Classification	Oct.	Nov.	Dec.	Jan.	Feb.	March	April	May	June	July	Aug.	Sept.	Fiscal Year to Date	parable Period Prior F.Y.
Outlove: Continued	•										•			
Outlays: - Continued Other	4,497	6,441	3,321	6,206	61,077	15,699	11,007	7,173	5,250	5,888	4,577	-34,983	96,153	83,443
Department of Veterans Affairs:	4,431	0,441	3,321	0,200	01,077	15,033	11,007	7,175	3,230	3,000	4,577	-54,305	30,133	00,44
Compensation and Pensions	12,313	596	12,441	472	6,533	6,645	12,654	567	6,929	6,662	6,958	12,969	85,737	75,23
National Service Life	68		75	66	57	97	63		70	64	68	81	846	
Other	8,252	6,051	8,615	6,353	6,979	7,486	7,358	6,449	6,583	7,903	7,229	8,176	87,435	83,05
Corps of Engineers	86	665	596	516	514	611	492	523	540	590	430	826	6,388	6,683
Other Defense Civil Programs	9,508	1,266	9,818	1,297	5,420		8,321	186	4,585	4,641	4,040	10,140	64,505	
Environmental Protection Agency	848			812			686		720	676	694	692	8,729	
Executive Office of the President	31	30		30			30		31	40	35	32	395	
General Services Administration	-34	-188	178	-251	-221	113	-38	-116	142	-168	42	-193	-735	-889
International Assistance Programs: International Security Assistance	672	1,376	1,025	2,626	730	1,219	405	502	521	513	847	872	11,307	12,908
Multilateral Assistance	19	,	1,023	2,020	-4	,	211	2			27	50	2,646	
Agency for International Development	-27	749	469	182			712		503	569	713	-449	5,248	
Other	-981	260	529	-799			435		-287	184	-763	280	-2,959	
National Aeronautics and Space Administration	1,318	1,560	2,265	1,206	1,473	1,478	1,711	1,319	1,595	1,520	1,682	1,701	18,829	
National Science Foundation	538	540	510	467	579	552	512	493	670	651	745	647	6,904	
Office of Personnel Management	8,129	7,339	7,090	7,827	7,350	7,758	8,105	7,420	7,286	7,362	7,559	8,093	91,316	91,73
Small Business Administration	68	66	74	70	79	-1,303	67	74	70	76	91	124	-444	-740
Social Security Administration:														
Federal Old-Age and Survivors Insurance Trust														
Fund (Off-Budget)	62,644	62,814	83,267	43,627	63,572	63,605	64,008	64,199	68,362	64,518	64,527	64,665	769,806	741,459
Federal Disability Insurance Trust Fund	40.44=		40.000	0.450	40.40=		40.000	40.400			40.400			
(Off-Budget)	12,117	,		6,150	,	12,106	12,380	,	12,494		12,139	12,114	146,272	,
Other	9,030	361	9,091	312	4,714	4,701	8,961	575	4,430	4,722	4,791	9,018	60,706	56,35
Independent Agencies: Deposit Insurance Fund	429	-867	-2,376	83	88	-3,736	264	-531	-2,503	141	121	-2,505	-11,393	-11,34
FSLIC Resolution Fund	(**)	(**)	514	(**)	(**)	(**)	(**)	(**)	(**)	(**)	121	-2,303 -2	514	
Office of Inspector General												33	33	
Postal Service:														
Off-Budget:														
Public Enterprise Funds	305	824	-267	-288	25	-774	-360	161	-509	1,255	106	-423	55	-1,970
Other	51		(**)	213			(**)	(**)				(**)	264	25
Other		41		55									96	100
Tennessee Valley Authority	-8	272	170	9	-181	-19	-84	109	35	-27	-208	2	68	
Other	3,136	1,624	2,625	3,167	3,378	1,497	1,226	2,009	-1,551	3,080	2,206	1,128	23,525	26,47
Undistributed Offsetting Receipts:														
Employer Share, Employee Retirement	-19,208	- / -	,	,	,		-5,750	,	-5,778		-6,173	-5,934	-84,031	
Interest Received by Trust Funds	3,580	-1,015	-64,689	-1,195	-718	-824	-3,585	-3,503	-66,775	-3,818	-4,051	475	-146,117	-141,79
Rents and Royalties on the Outer Continental Shelf Lands	12	-457	-255	56	-353	-152	-100	-347	-339	-97	-413	-338	-2,784	-4,556
Other	(**)	-43 <i>1</i> (**)	-200	(**)	-333		-8,101	(**)	(**)	-329	-413	-330	-8,436	,
							-0,101			-529	-0		-0,430	-30,120
Totals This Year: Total Outlays	247 604	260 517	264 075	259 416	261 757	225 901	221 077	277 111	333 330	222 917	220 /20	222 170	3,854,100	
•							· ·			· ·				
(On-Budget)													3,077,747	
(Off-Budget)		74,011				73,345								
Total-Surplus (+) or Deficit (-)	-136,558	-64,549	-14,444	55,163	-192,610	-108,043	106,455	-52,507	6,252	-112,819	-107,112	33,359	-587,412	
(On-Budget)	-126,178	-50,066	-16,810	21,274	-179,555	-107,912	87,828	-41,846	-45,225	-106,615	-94,753	38,620	-621,239	
(Off-Budget)	-10,380	-14,483	2,366	33,890	-13,055	-131	18,627	-10,661	51,477	-6,204	-12,359	-5,261	33,827	
Total Borrowing from the Public	-55,980	524,795	83,393	-14,755	127,058	138,698	-83,706	45,221	46,080	66,778	105,761	68,480	1,051,823	337,169
Total-Outlays Prior Year	334.432	248.254	333.463	324.289	331.747	287,105	315.092	296.454	292.447	374.680	275.248	274.580		3,687,79
(On-Budget)				-		214,910		-				-		2,944,71
· · · · · · · · · · · · · · · · · · ·														
(Off-Budget)	62,918					72,195						72,623		
Total-Surplus (+) or Deficit (-) Prior Year	-121,713	-56,818	1,864	-17,546	-192,358	-52,918	156,709	-84,068	50,487	-149,187	-64,412	90,871		-439,08
(On-Budget)		-43,347	-31,295	-23,755	-180,330	-56,128	138,514	-72,283	6,202	-140,804	-50,389	98,278		-466,38

... No Transactions

(**) Less than absolute value of \$500,000

Table 8. Trust Fund Impact on Budget Results and Investment Holdings as of September 30, 2016 [\$ millions]

Classification		This Month		Fis	cal Year to D	ate	Securities Held as Investm Current Fiscal Year			
0.000			_			_	Beginn	ning of	Close of	
	Receipts	Outlays	Excess	Receipts	Outlays	Excess	This Year	This Month	This Month	
Trust Receipts, Outlays, and Investments Held:										
Airport and Airway	2,036	590	1,446	14,626	13,965	661	12,716	12,851	13,400	
Black Lung Disability	78	142	-63	467	313	153				
Federal Disability Insurance	13,702	12,114	1,588	150,356	146,272	4,084	41,638	44,433	45,880	
Federal Employees Life and Health		286	-286		-1,779	1,779	66,979	69,185	68,896	
Federal Employees Retirement	39,470	6,948	32,521	99,550	84,034	15,516	750,505	874,106	906,637	
Federal Hospital Insurance	29,099	32,264	-3,166	295,380	298,926	-3,546	195,458	195,410	192,209	
Federal Old-Age and Survivors Insurance	57,394	64,665	-7,271	799,867	769,806	30,061	2,766,649	2,804,269	2,796,712	
Federal Supplementary Medical Insurance	34,698	48,520	-13,822	396,623	399,683	-3,060	66,128	80,047	63,336	
Hazardous Substance Superfund	2	113	-111	884	1,218	-334	5,206	4,949	4,797	
Highways	6,338	7,053	-715	111,595	54,260	57,335	7,667	68,688	64,629	
Military Advances	2,340	2,608	-268	32,052	28,237	3,815				
Military Retirement	909	9,148	-8,239	120,126	61,589	58,537	530,960	599,583	591,046	
Railroad Retirement	864	1,260	-396	13,432	13,993	-561	2,759	2,232	2,202	
Unemployment	632	2,635	-2,002	50,618	36,548	14,070	44,368	56,094	53,776	
Veterans Life Insurance	6	106	-100	257	1,001	-745	6,694	6,051	5,950	
All Other Trust	613	515	99	15,681	6,111	9,570	25,561	26,780	27,569	
Total Trust Fund Receipts and Outlays and Investments										
Held from Table 6-D	188,181	188,966	-785	2,101,514	1,914,177	187,338	4,523,288	4,844,678	4,837,039	
Less: Interfund Transactions	83,204	83,204		922,317	922,317					
Trust Fund Receipts and Outlays on the Basis of										
Tables 4 & 5	104,977	105,763	-785	1,179,198	991,860	187,338				
Total Federal Fund Receipts and Outlays	251,741	217,596	34,145	2,088,290	2,863,040	-774,749				
Less: Interfund Transactions	181	181		799	799					
Federal Fund Receipts and Outlays on the Basis of										
Table 4 & 5	251,560	217,415	34,145	2,087,491	2,862,240	-774,749				
Net Budget Receipts & Outlays	356,537	323,178	33,359	3,266,688	3,854,100	-587,412				

Note: Interfund receipts and outlays are transactions between Federal funds and trust funds such as Federal payments and contributions, and interest and profits on investments in Federal securities. They have no net effect on overall budget

receipts and outlays since the receipt side of such transactions is offset against budget outlays. In this table, Interfund receipts are shown as an adjustment to arrive at total receipts and outlays of trust funds respectively. ... No Transactions

Table 9. Summary of Receipts by Source, and Outlays by Function of the U.S. Government, September 2016 and Other Periods

Individual Income Taxes 159,628 1,546,075 1,540,802 Corporation Income Taxes 66,492 299,571 343,797 Social Insurance and Retirement Receipts: Employment and General Retirement 92,481 1,062,305 1,010,426 Unemployment Insurance 487 48,853 51,177 Other Retirement 317 3,905 3,651 Excise Taxes 22,566 95,045 98,279 Estate and Gift Taxes 1,479 21,354 19,232 Customs Duties 3,145 34,837 35,041 Miscellaneous Receipts 9,942 154,743 146,295 Total 356,537 3,266,688 3,248,701	[\$ millions]											
Individual Income Taxes 159,628 1,540,075 1,540,802 Corporation Income Taxes 66,492 299,571 343,797 Social Insurance and Retirement Receipts:	Classification	This Month		Comparable Period Prior Fiscal Year								
Corporation Income Taxes 66,492 299,571 343,797 Social Insurance and Retirement Receipts: Employment and General Retirement 92,481 1,062,305 1,010,426 Unemployment Insurance 487 48,853 51,177 Ofter Retirement 317 3,905 3,651 Exises Taxes 22,566 95,045 99,279 Estate and Gift Taxes 1,479 21,334 19,232 Customs Duties 3,145 34,837 35,041 Miscellaneous Receipts 9,942 154,743 146,295 Total 356,537 3,266,688 3,248,701 Net Outlays 8 3,248,701 Net Outlays National Defense 60,292 595,303 591,372 International Affairs 7,243 45,304 44,784 General Science, Space, and Technology 2,208 30,200 29,468 Energy 1,192 3,749 6,910 Natural Resources and Environment 3,776 37,792 33,988 Agriculture -	Receipts											
Social Insurance and Retirement Receipts: Employment and General Retirement 92,481 1,062,305 1,010,426	Individual Income Taxes	159,628	1,546,075	1,540,802								
Employment and General Retirement 92,481 1,062,305 1,010,426 Unemployment Insurance 487 48,853 51,177 Other Retirement 317 3,305 3,651 Excise Taxes 22,566 95,045 98,279 Estate and Gift Taxes 1,479 21,354 19,232 Customs Duties 1,479 21,354 19,232 Customs Duties 3,145 34,837 35,041 Miscellaneous Receipts 9,942 154,743 146,295 Total 356,537 3,266,688 3,248,701 Net Outlays 8 80,292 595,303 591,372 International Affairs 7,843 45,304 48,784 General Science, Space, and Technology 2,808 30,230 29,468 Energy 1,192 3,749 6,910 Natural Resources and Environment 3,776 37,792 33,988 Agriculture -2,173 20,175 20,229 Commerce and Housing Credit 12,134 -32,789 <	Corporation Income Taxes	66,492	299,571	343,797								
Unemployment Insurance 487 48,853 51,177 Other Retirement 317 3,905 3,651 Excise Taxes 22,566 95,045 98,279 Estate and Gift Taxes 1,479 21,354 19,232 Customs Duties 3,145 34,837 35,041 Miscellaneous Receipts 9,942 154,743 146,295 Total 356,537 3,266,688 3,248,701 Net Outlays 8 3,145 <t< td=""><td>Social Insurance and Retirement Receipts:</td><td></td><td></td><td></td></t<>	Social Insurance and Retirement Receipts:											
Other Retirement 317 3,905 3,651 Excise Taxes 22,666 95,045 98,279 Estate and Gift Taxes 1,479 21,354 19,232 Customs Duties 3,145 34,837 35,041 Miscellaneous Receipts 9,942 154,743 146,295 Total 356,537 3,266,688 3,248,701 Net Outlays State of Contract of Cont	Employment and General Retirement	92,481	1,062,305	1,010,426								
Excise Taxes 22,566 95,045 98,279 Estate and Gift Taxes 1,479 21,354 19,232 Customs Duties 3,145 34,837 35,041 Miscellaneous Receipts 9,942 154,743 146,295 Total 356,537 3,266,688 3,248,701 Net Outlays 8 80,292 595,303 591,372 International Affairs 7,843 45,304 48,784 General Science, Space, and Technology 2,808 30,230 29,468 Energy 1,192 3,749 6,910 Natural Resources and Environment 3,776 37,792 33,988 Agriculture -2,173 20,175 20,229 Commerce and Housing Credit -12,134 32,789 -38,335 Transportation 10,931 92,941 90,021 Community and Regional Development 2,474 21,052 21,649 Education, Training, Employment, and Social Services 8,485 108,058 120,391 Medicare 69,093	Unemployment Insurance	487	48,853	51,177								
Estate and Gift Taxes 1,479 21,354 19,232 Customs Duties 3,145 34,837 35,041 Miscellaneous Receipts 9,942 154,743 146,295 Total 356,537 3,266,688 3,248,701 Net Outlays National Defense 60,292 595,303 591,372 International Affairs 7,843 46,304 48,784 General Science, Space, and Technology 2,808 30,230 29,468 Energy 1,192 3,749 6,910 Natural Resources and Environment 3,776 37,792 33,988 Agriculture -2,173 20,175 20,229 Commerce and Housing Credit -12,134 -32,789 -38,335 Transportation 10,931 92,941 90,021 Community and Regional Development 2,474 21,052 21,649 Education, Training, Employment, and Social Services 8,485 108,058 120,391 Health 45,477 511,320 482,162 Medicare	Other Retirement	317	3,905	3,651								
Customs Duties 3,145 34,837 35,041 Miscellaneous Receipts 9,942 154,743 146,295 Total 356,537 3,266,688 3,248,701 Net Outlays National Defense 60,292 595,303 591,372 International Affairs 7,843 45,304 48,784 General Science, Space, and Technology 2,808 30,230 29,468 Energy 1,192 3,749 6,910 Natural Resources and Environment 3,776 37,792 33,988 Agriculture -2,173 20,175 20,229 Commerce and Housing Credit 10,931 92,941 90,021 Commerce and Feliopid Development 2,474 21,052 21,649 Education, Training, Employment, and Social Services 8,485 108,058 120,931 Health 45,477 511,320 482,162 Medicare 69,093 594,535 546,203 Income Security 45,477 511,320 482,162 Medicares 69,0	Excise Taxes	22,566	95,045	98,279								
Miscellaneous Receipts 9,942 154,743 146,295 Total 356,537 3,266,688 3,248,701 Net Outlays National Defense 60,292 595,303 591,372 International Affairs 7,843 45,304 48,784 General Science, Space, and Technology 2,808 30,230 29,468 Energy 1,192 3,749 6,910 Natural Resources and Environment 3,776 37,792 33,988 Agriculture -2,173 20,175 20,229 Commerce and Housing Credit 11,931 92,941 90,021 Community and Regional Development 2,474 21,052 21,649 Education, Training, Employment, and Social Services 8,485 108,058 120,391 Health 45,477 511,320 482,162 Medicare 69,093 594,535 546,203 Income Security 43,019 514,583 509,432 Veterans Benefits and Services 21,273 174,515 159,739 Administration of Justi	Estate and Gift Taxes	1,479	21,354	19,232								
Total 356,537 3,266,688 3,248,701 Net Outlays National Defense 60,292 595,303 591,372 International Affairs 7,843 45,304 48,784 General Science, Space, and Technology 2,808 30,230 29,468 Energy 1,192 3,749 6,910 Natural Resources and Environment 3,776 37,792 33,988 Agriculture -2,173 20,175 20,229 Commerce and Housing Credit 12,134 -32,789 -38,335 Transportation 10,931 92,941 90,021 Community and Regional Development 2,474 21,052 21,649 Education, Training, Employment, and Social Services 8,485 108,058 120,391 Health 45,477 511,320 482,162 Medicare 69,093 594,535 546,203 Income Security 76,779 916,078 887,748 Veterans Benefits and Services 21,273 174,515 159,739 Administration of Justice	Customs Duties	3,145	34,837	35,041								
Net Outlays Sample of the Comment of Space o	Miscellaneous Receipts	9,942	154,743	146,295								
National Defense 60,292 595,303 591,372 International Affairs 7,843 45,304 48,784 General Science, Space, and Technology 2,808 30,230 29,468 Energy 1,192 3,749 6,910 Natural Resources and Environment 3,776 37,792 33,988 Agriculture -2,173 20,175 20,229 Commerce and Housing Credit -12,134 -32,789 -38,335 Transportation 10,931 92,941 90,021 Community and Regional Development 2,474 21,052 21,649 Education, Training, Employment, and Social Services 8,485 108,058 120,391 Health 45,477 511,320 482,162 Medicare 69,093 594,535 546,203 Medicare 69,093 594,535 546,203 Social Security 76,779 916,078 887,748 Veterans Benefits and Services 21,273 174,515 159,739 Administration of Justice 5,068	Total	356,537	3,266,688	3,248,701								
International Affairs	Net Outlays											
General Science, Space, and Technology 2,808 30,230 29,468 Energy 1,192 3,749 6,910 Natural Resources and Environment 3,776 37,792 33,988 Agriculture -2,173 20,175 20,229 Commerce and Housing Credit -12,134 -32,789 -38,335 Transportation 10,931 92,941 90,021 Community and Regional Development 2,474 21,052 21,649 Education, Training, Employment, and Social Services 8,485 108,058 120,391 Health 45,477 511,320 482,162 Medicare 69,093 594,535 546,203 Income Security 43,019 514,583 509,432 Social Security 76,779 916,078 887,748 Veterans Benefits and Services 21,273 174,515 159,739 Administration of Justice 5,068 57,144 53,582 General Covernment 2,212 18,640 16,922 Net Interest -16,966 240,722 223,330 Undistributed Offsetting Receipts <	National Defense	60,292	595,303	591,372								
Energy	International Affairs	7,843	45,304	48,784								
Natural Resources and Environment 3,776 37,792 33,988 Agriculture -2,173 20,175 20,229 Commerce and Housing Credit -12,134 -32,789 -38,335 Transportation 10,931 92,941 90,021 Community and Regional Development 2,474 21,052 21,649 Education, Training, Employment, and Social Services 8,485 108,058 120,391 Health 45,477 511,320 482,162 Medicare 69,093 594,535 546,203 Income Security 43,019 514,583 509,432 Social Security 76,779 916,078 887,748 Veterans Benefits and Services 21,273 174,515 159,739 Administration of Justice 5,068 57,144 53,582 General Government 2,212 18,640 16,922 Net Interest -16,966 240,722 223,330 Undistributed Offsetting Receipts -6,271 -95,251 -115,803	General Science, Space, and Technology	2,808	30,230	29,468								
Agriculture -2,173 20,175 20,229 Commerce and Housing Credit -12,134 -32,789 -38,335 Transportation 10,931 92,941 90,021 Community and Regional Development 2,474 21,052 21,649 Education, Training, Employment, and Social Services 8,485 108,058 120,391 Health 45,477 511,320 482,162 Medicare 69,093 594,535 546,203 Income Security 43,019 514,583 509,432 Social Security 76,779 916,078 887,748 Veterans Benefits and Services 21,273 174,515 159,739 Administration of Justice 5,068 57,144 53,582 General Government 2,212 18,640 16,922 Net Interest -16,966 240,722 223,330 Undistributed Offsetting Receipts -6,271 -95,251 -115,803	Energy	1,192	3,749	6,910								
Commerce and Housing Credit -12,134 -32,789 -38,335 Transportation 10,931 92,941 90,021 Community and Regional Development 2,474 21,052 21,649 Education, Training, Employment, and Social Services 8,485 108,058 120,391 Health 45,477 511,320 482,162 Medicare 69,093 594,535 546,203 Income Security 43,019 514,583 509,432 Social Security 76,779 916,078 887,748 Veterans Benefits and Services 21,273 174,515 159,739 Administration of Justice 5,068 57,144 53,582 General Government 2,212 18,640 16,922 Net Interest -16,966 240,722 223,330 Undistributed Offsetting Receipts -6,271 -95,251 -115,803	Natural Resources and Environment	3,776	37,792	33,988								
Transportation 10,931 92,941 90,021 Community and Regional Development 2,474 21,052 21,649 Education, Training, Employment, and Social Services 8,485 108,058 120,391 Health 45,477 511,320 482,162 Medicare 69,093 594,535 546,203 Income Security 43,019 514,583 509,432 Social Security 76,779 916,078 887,748 Veterans Benefits and Services 21,273 174,515 159,739 Administration of Justice 5,068 57,144 53,582 General Government 2,212 18,640 16,922 Net Interest -16,966 240,722 223,330 Undistributed Offsetting Receipts -6,271 -95,251 -115,803	Agriculture	-2,173	20,175	20,229								
Community and Regional Development 2,474 21,052 21,649 Education, Training, Employment, and Social Services 8,485 108,058 120,391 Health 45,477 511,320 482,162 Medicare 69,093 594,535 546,203 Income Security 43,019 514,583 509,432 Social Security 76,779 916,078 887,748 Veterans Benefits and Services 21,273 174,515 159,739 Administration of Justice 5,068 57,144 53,582 General Government 2,212 18,640 16,922 Net Interest -16,966 240,722 223,330 Undistributed Offsetting Receipts -6,271 -95,251 -115,803	Commerce and Housing Credit	-12,134	-32,789	-38,335								
Education, Training, Employment, and Social Services 8,485 108,058 120,391 Health 45,477 511,320 482,162 Medicare 69,093 594,535 546,203 Income Security 43,019 514,583 509,432 Social Security 76,779 916,078 887,748 Veterans Benefits and Services 21,273 174,515 159,739 Administration of Justice 5,068 57,144 53,582 General Government 2,212 18,640 16,922 Net Interest -16,966 240,722 223,330 Undistributed Offsetting Receipts -6,271 -95,251 -115,803	Transportation	10,931	92,941	90,021								
Health 45,477 511,320 482,162 Medicare 69,093 594,535 546,203 Income Security 43,019 514,583 509,432 Social Security 76,779 916,078 887,748 Veterans Benefits and Services 21,273 174,515 159,739 Administration of Justice 5,068 57,144 53,582 General Government 2,212 18,640 16,922 Net Interest -16,966 240,722 223,330 Undistributed Offsetting Receipts -6,271 -95,251 -115,803	Community and Regional Development	2,474	21,052	21,649								
Medicare 69,093 594,535 546,203 Income Security 43,019 514,583 509,432 Social Security 76,779 916,078 887,748 Veterans Benefits and Services 21,273 174,515 159,739 Administration of Justice 5,068 57,144 53,582 General Government 2,212 18,640 16,922 Net Interest -16,966 240,722 223,330 Undistributed Offsetting Receipts -6,271 -95,251 -115,803	Education, Training, Employment, and Social Services	8,485	108,058	120,391								
Income Security 43,019 514,583 509,432 Social Security 76,779 916,078 887,748 Veterans Benefits and Services 21,273 174,515 159,739 Administration of Justice 5,068 57,144 53,582 General Government 2,212 18,640 16,922 Net Interest -16,966 240,722 223,330 Undistributed Offsetting Receipts -6,271 -95,251 -115,803	Health	45,477	511,320	482,162								
Social Security 76,779 916,078 887,748 Veterans Benefits and Services 21,273 174,515 159,739 Administration of Justice 5,068 57,144 53,582 General Government 2,212 18,640 16,922 Net Interest -16,966 240,722 223,330 Undistributed Offsetting Receipts -6,271 -95,251 -115,803	Medicare	69,093	594,535	546,203								
Veterans Benefits and Services 21,273 174,515 159,739 Administration of Justice 5,068 57,144 53,582 General Government 2,212 18,640 16,922 Net Interest -16,966 240,722 223,330 Undistributed Offsetting Receipts -6,271 -95,251 -115,803	Income Security	43,019	514,583	509,432								
Administration of Justice 5,068 57,144 53,582 General Government 2,212 18,640 16,922 Net Interest -16,966 240,722 223,330 Undistributed Offsetting Receipts -6,271 -95,251 -115,803	Social Security	76,779	916,078	887,748								
General Government 2,212 18,640 16,922 Net Interest -16,966 240,722 223,330 Undistributed Offsetting Receipts -6,271 -95,251 -115,803	Veterans Benefits and Services	21,273	174,515	159,739								
Net Interest -16,966 240,722 223,330 Undistributed Offsetting Receipts -6,271 -95,251 -115,803	Administration of Justice	5,068	57,144	53,582								
Undistributed Offsetting Receipts -6,271 -95,251 -115,803	General Government	2,212	18,640	16,922								
	Net Interest	-16,966	240,722	223,330								
Total 323,178 3,854,100 3,687,790	Undistributed Offsetting Receipts	-6,271	-95,251	-115,803								
	Total	323,178	3,854,100	3,687,790								

Explanatory Notes

1. Flow of Data into Monthly Treasury Statement

The Monthly Treasury Statement (MTS) is assembled from data in the central accounting system. The major sources of data include monthly accounting reports by Federal entities and disbursing officers, and daily reports from the Federal Reserve banks. These reports detail accounting transactions affecting receipts and outlays of the Federal Government and off-budget Federal entities, and their related effect on the assets and liabilities of the U.S. Government. Information is presented in the MTS on a modified cash basis.

2. Notes on Receipts

Receipts included in the report are classified into the following major categories: (1) budget receipts and (2) offsetting collections (also called applicable receipts). Budget receipts are collections from the public that result from the exercise of the Government's sovereign or governmental powers, excluding receipts offset against outlays. These collections, also called governmental receipts, consist mainly of tax receipts (including social insurance taxes), receipts from court fines, certain licenses, and deposits of earnings by the Federal Reserve System. Refunds of receipts are treated as deductions from gross receipts.

Offsetting collections are from other Government accounts or the public that are of a business-type or market-oriented nature. They are classified into two major categories: (1) offsetting collections credited to appropriations or fund accounts, and (2) offsetting receipts (i.e., amounts deposited in receipt accounts). Collections credited to appropriation or fund accounts normally can be used without appropriation action by Congress. These occur in two instances: (1) when authorized by law, amounts collected for materials or services are treated as reimbursements to appropriations and (2) in the three types of revolving funds (public enterprise, intra governmental, and trust); collections are netted against spending, and outlays are reported as the net amount.

Offsetting receipts in receipt accounts cannot be used without being appropriated. They are subdivided into two categories: (1) proprietary receipts - these collections are from the public and they are offset against outlays by agency and by function, and (2) intra governmental funds - these are payments into receipt accounts from Governmental appropriation or fund accounts. The transactions may be intrabudgetary when the payment and receipt both occur within the budget or from receipts from off-budget Federal entities in those cases where payment is made by a Federal entity whose budget authority and outlays are excluded from the budget totals.

Intrabudgetary transactions are subdivided into three categories: (1) interfund transactions, where the payments are from one fund group (either Federal funds or trust funds) to a receipt account in the other fund group; (2) Federal intrafund transactions, where the payments and receipts both occur within the Federal fund group; and (3) trust intrafund transactions, where the payments and receipts both occur within the trust fund group.

Offsetting receipts are generally deducted from budget authority and outlays by function, by subfunction, or by agency. There are four types of receipts, however, that are deducted from budget totals as undistributed offsetting receipts. They are: (1) agencies' payments (including payments by off-budget Federal entities) as employers into employees retirement funds, (2) interest received by trust funds, (3) rents and royalties on the Outer Continental Shelf lands, and (4) other interest (i.e., interest collected on Outer Continental Shelf money in deposit funds when such money is transferred into the budget).

3. Notes on Outlays

Outlays are generally accounted for on the basis of checks issued, electronic funds transferred, or cash payments made. Certain outlays do not require issuance of cash or checks. An example is charges made against appropriations for that part of employees' salaries withheld for taxes or savings bond allotments - these are counted as payments to the employee and credits for whatever purpose the money was withheld. Outlays are stated net of offsetting collections (including receipts of revolving and management funds) and of refunds. Interest on the public debt (public issues) is recognized on the accrual basis. Federal credit programs subject to the Federal Credit Reform Act of 1990 use the cash

basis of accounting and are divided into two components. The portion of the credit activities that involve a cost to the Government (mainly subsidies) is included within the budget program accounts. The remaining portion of the credit activities are in non-budget financing accounts. Outlays of off-budget Federal entities are excluded by law from budget totals. However, they are shown separately and combined with the on-budget outlays to display total Federal outlays.

4. Processing

The data on payments and collections are reported by account symbol into the central accounting system. In turn, the data are extracted from this system for use in the preparation of the MTS.

There are two major checks which are conducted to assure consistency of the data reported:

- 1. Verification of payment data. The monthly payment activity reported by Federal entities on the Statements of Transactions is compared to the payment activity of Federal entities as reported by disbursing officers.
- Verification of collection data. Reported collections appearing on Statements of Transactions are compared to deposits as reported by Federal Reserve Banks.

5. Other Sources of Information About Federal Government Financial Activities

- A Glossary of Terms Used in the Federal Budget Process, 2005
 (Available from the U.S. Government Accountability Office, at calling 202-512-6000. This glossary provides a basic reference document of standardized definitions of terms used by the Federal Government in the budget making process).
- Daily Treasury Statement (Available on the internet at http://www.fms.treas.gov/dts/). The Daily Treasury Statement is published each working day of the Federal Government and provides data on the cash and debt operations of the Treasury.
- Monthly Statement of the Public Debt of the United States (Available
 on the internet at http://www.treasurydirect.gov/govt/reports/pd/
 mspd/mspd.htm). This publication provides detailed information
 concerning the public debt.
- Treasury Bulletin (Available from GPO, Washington, D.C. 20401 on a subscription or single copy and on the internet at http://www.fiscal.treasury.gov/fsreports/rpt/treasBulletin/treasBulle tin_home.htm). Quarterly, contains a mix of narrative, tables, and charts on Treasury issues, Federal financial operations, international statistics, and special reports.
- Budget of the United States Government, Fiscal Year 20_ (Available from GPO, Washington, D.C. 20401 on a subscription basis only and on the internet at http://www.access.gpo.gov/usbudget). This publication is a single volume which provides budget information and contains:
 - Appendix, The Budget of the United States Government, FY 20__
 - The United States Budget in Brief, FY 20 ___
 - Analytical Perspectives
 - Historical Tables
- Combined Statement of Receipts, Outlays, and Balances of the United States Government (Available from Bureau of the Fiscal Service, U.S. Department of Treasury, Washington, D.C. 20227 and on the internet at http://www.fiscal.treasury.gov/fsreports/rpt/ combStmt/combStmt_home.htm). This report includes budgetary results at the summary level and presents individual receipt and appropriation accounts at the detail level.

Scheduled Release

The release date for the October 2016 Statement will be 2:00 p.m. EST November 10, 2016.

Internet service subscribers can access the current issue of the Monthly Treasury Statement through the Bureau of the Fiscal Service's website:

 $http://www.fiscal.treasury.gov/fsreports/rpt/mthTreasStmt/mthTreasStmt_home.htm$