
Monthly Treasury Statement

Receipts and Outlays of the United States Government

For Fiscal Year 2022 Through August 31, 2022, and Other Periods





Highlight

The budget estimates provided in Tables 2 and 3 are based on the Mid-Session Review of the FY 2023 Budget, which was released by the Office of Management and Budget on August 23, 2022.

August has been a deficit month 68 times out of 68 fiscal years since there are no major tax due dates in this month.

Contents

Summary	Page 5
Receipts	Page 10
Outlays	Page 11
Means of Financing	Page 25
Receipts/Outlays by Month	Page 35
Federal Trust Funds/ Securities	-
Receipts by Source/Outlays by Function	
Explanatory Notes	Page 39

Introduction

The Monthly Treasury Statement of Receipts and Outlays of the United States Government (MTS) is prepared by the Bureau of the Fiscal Service, Department of the Treasury and, after approval by the Fiscal Assistant Secretary of the Treasury, is normally released on the 8th workday of the month following the reporting month. The publication is based on data provided by Federal entities, disbursing officers, and Federal Reserve banks.

AUDIENCE

The *MTS* is published to meet the needs of those responsible for or interested in the cash position of the Treasury, those who are responsible or interested in the Government's budget results; and individuals and businesses whose operations depend upon or are related to the Government's financial operations.

DISCLOSURE STATEMENT

This statement summarizes the financial activities of the Federal Government and off-budget Federal entities conducted in accordance with the Budget of the U.S. Government, i.e., receipts and outlays of funds, the surplus or deficit, and the means of financing the deficit or disposing of the surplus. Information is presented on a modified cash basis; receipts are accounted for on the basis of collections; refunds of receipts are treated as deductions from gross receipts; revolving and management fund receipts, reimbursements and refunds of monies previously expended are treated as deductions from gross outlays; and interest on the public debt (public issues) is recognized on the accrual basis. Major information sources include accounting data reported by Federal entities, disbursing officers, and Federal Reserve banks.

TRIAD OF PUBLICATIONS

The *MTS* is part of a triad of Treasury financial reports. The *Daily Treasury Statement* is published each working day of the Federal Government. It provides data on the cash and debt operations of the Treasury based upon reporting of the Treasury account balances by Federal Reserve banks. The *MTS* is a report of Government receipts and outlays, based on agency reporting. The *Combined Statement of Receipts, Outlays, and Balances of the United States Government* is the official publication of the detailed receipts and outlays of the Government. It is published annually in accordance with legislative mandates given to the Secretary of the Treasury.

DATA SOURCES AND INFORMATION

The Explanatory Notes section of this publication provides information concerning the flow of data into the *MTS* and sources of information relevant to the *MTS*.

Figure 1. Receipts, Outlays, and Surplus/Deficit for August 2022

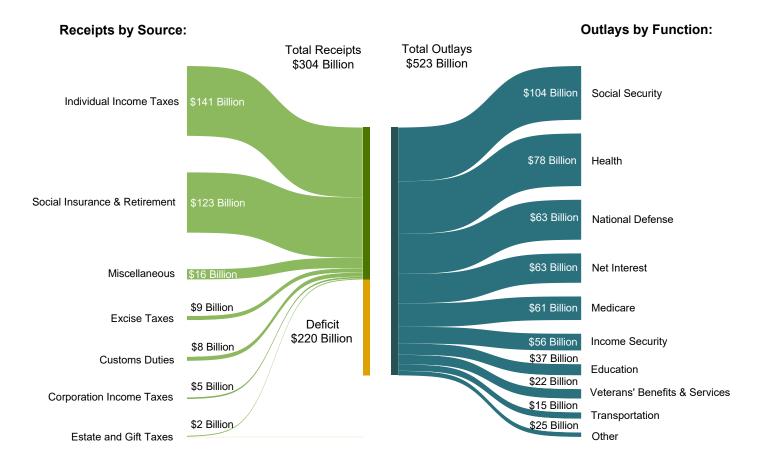


Figure 2. Cumulative Receipts, Outlays, and Surplus/Deficit through Fiscal Year 2022

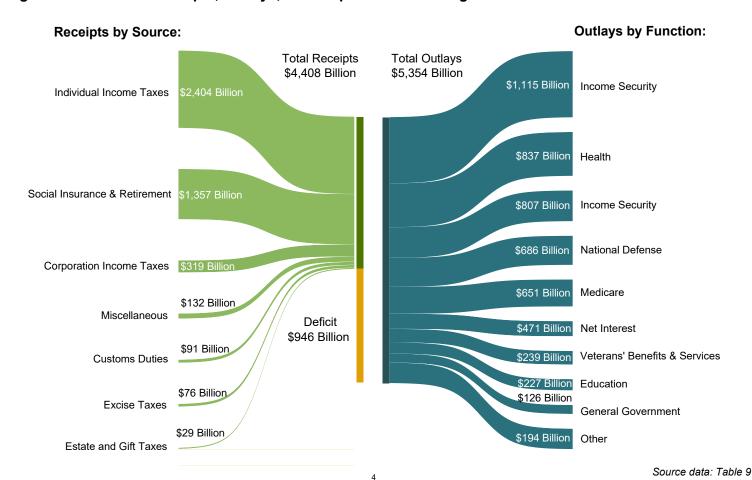


Table 1. Summary of Receipts, Outlays, and the Deficit/Surplus of the U.S. Government, Fiscal Years 2021 and 2022, by Month [\$ millions]

	[# IIIIIIOIIS]						
Period	Receipts	Outlays	Deficit/Surplus (-)				
FY 2021							
October	237,697	521,768	284,071				
November	219,553	364,819	145,266				
December	346,119	489,682	143,562				
January	384,651	547,483	162,832				
February	248,314	559,236	310,922				
March	267,614	927,217	659,603				
April	439,186	664,766	225,579				
May	463,745	595,698	131,953				
June	449,199	623,359	174,161				
July	262,000	564,050	302,050				
August	268,378	439,013	170,635				
September	459,523	524,463	64,940				
Year-to-Date	4,045,979	6,821,554	2,775,575				
Y 2022							
October	283,927	448,983	165,055				
November	281,208	472,543	191,335				
December	486,738	508,041	21,303				
January	465,079	346,380	-118,699				
February	289,863	506,453	216,590				
March	315,172	507,806	192,634				
April	863,649	555,434	-308,215				
May	388,993	455,216	66,223				
June	460,761	549,603	88,842				
July	269,335	480,387	211,052				
August	303,726	523,323	219,596				
Year-to-Date	4,408,452	5,354,167	945,715				

Table 2. Summary of Budget and Off-Budget Results and Financing of the U.S. Government, August 2022 and Other Periods

Classification	This Month			Comparable Prior Period Year to Date (2021)	Budget Estimates Next Fiscal Year (2023) ¹
Total On-Budget and Off-Budget Results:					
Total Receipts	303,726	4,408,452	4,940,674	3,586,456	4,732,711
On-Budget Receipts	217,548	3,436,007	3,873,852	2,721,520	3,596,220
Off-Budget Receipts	86,178	972,444	1,066,822	864,936	1,136,491
Total Outlays	523,323	5,354,167	5,972,228	6,297,090	6,032,427
On-Budget Outlays	422,047	4,373,014	4,887,495	5,385,804	4,826,410
Off-Budget Outlays	101,276	981,152	1,084,733	911,286	1,206,017
Total Surplus (+) or Deficit (-)	-219,596	-945,715	-1,031,554	-2,710,635	-1,299,716
On-Budget Surplus (+) or Deficit (-)	-204,498	-937,007	-1,013,643	-2,664,284	-1,230,190
Off-Budget Surplus (+) or Deficit (-)	-15,098	-8,708	-17,911	-46,351	-69,526
Total On-Budget and Off-Budget Financing	219,596	945,715	1,031,554	2,710,635	1,299,716
Means of Financing:					
Borrowing from the Public	308,281	1,947,505	2,062,990	1,238,003	1,367,375
Reduction of Operating Cash, Increase (-)	-50,638	-454,751	-434,840	1,425,695	
By Other Means	-38,047	-547,038	-596,596	46,939	-67,659

¹ These estimates are based on the FY 2023 Mid-Session Review, released by the Office of Management and Budget on August 23, 2022.

Note: Details may not add to totals due to rounding.

... No Transactions

Figure 3. Monthly Receipts, Outlays, and Budget Deficit/Surplus of the U.S. Government, Fiscal Years 2021 and 2022

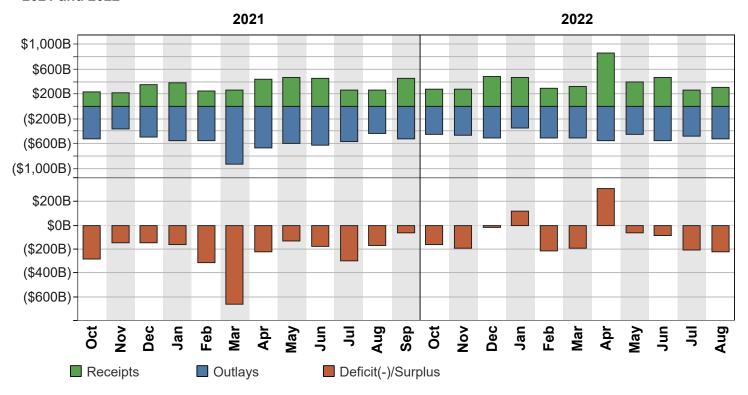
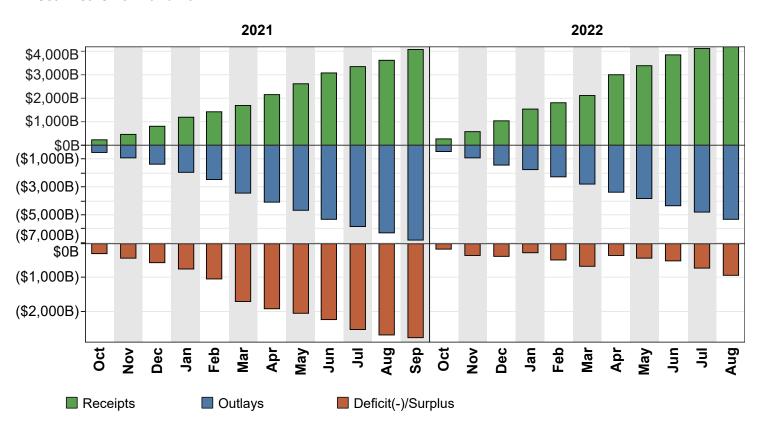


Figure 4. Monthly Receipts, Outlays, and Budget Deficit/Surplus of the U.S. Government, Cumulative, Fiscal Years 2021 and 2022



6

Source data: Table 1

Figure 5. Receipts of the U.S. Government, by Source, Fiscal Year 2022

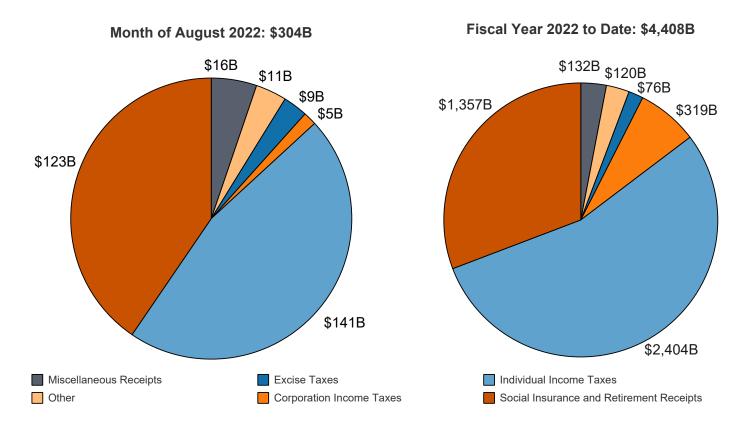
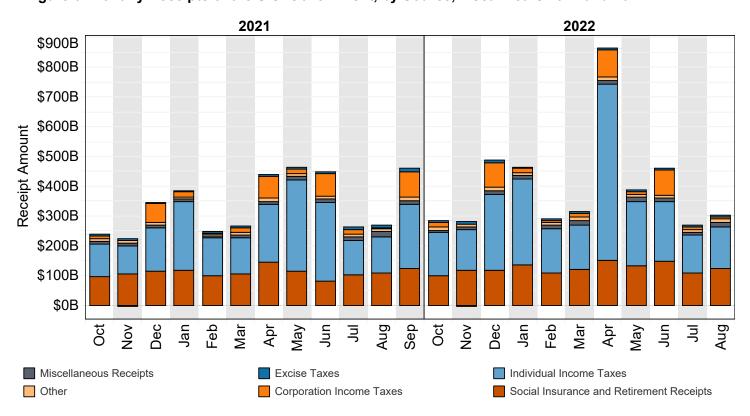


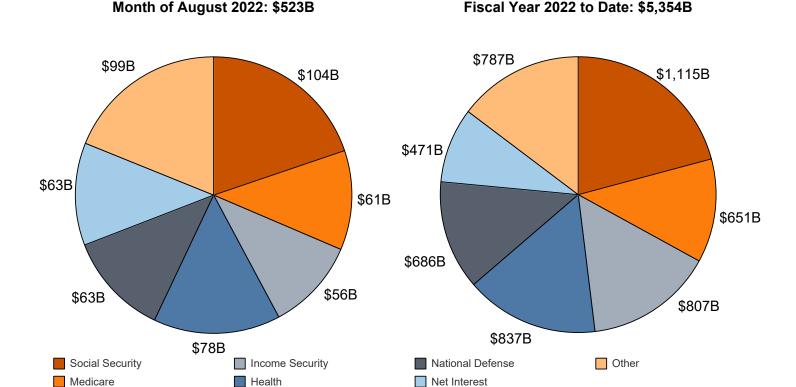
Figure 6. Monthly Receipts of the U.S. Government, by Source, Fiscal Years 2021 and 2022



[&]quot;Other" Includes: Customs Duties and Estate and Gift Taxes

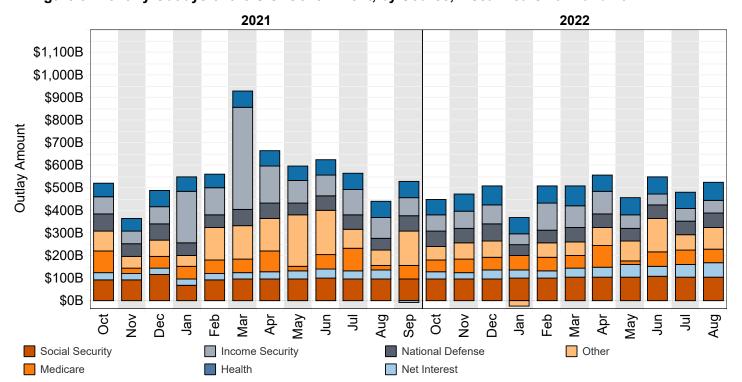
^{*}Disclaimer: Other category is subject to change due to negative balances held.

Figure 7. Outlays of the U.S. Government, by Source, Fiscal Year 2022



*Disclaimer: Other category is subject to change due to negative balances held.

Figure 8. Monthly Outlays of the U.S. Government, by Source, Fiscal Years 2021 and 2022



"Other" Includes: Administration of Justice, Agriculture, Community and Regional Development, Education, Training, Employment, and Social Services, Energy, General Government, General Science, Space, and Technology, International Affairs, Natural Resources and Environment, Transportation, Undistributed Offsetting Receipts, Veterans' Benefits and Services.

Note: Details may not add to totals due to rounding

Table 3. Summary of Receipts and Outlays of the U.S. Government, August 2022 and Other Periods
[\$ millions]

[\$ millions]											
Classification	This Month	Current Fiscal Year to Date	Comparable Prior Period Year to Date	Budget Estimates Full Fiscal Year ¹							
Budget Receipts											
Individual Income Taxes	140,936	2,404,419	1,829,589	2,701,451							
Corporation Income Taxes	4,636	318,924	285,119	404,183							
Social Insurance and Retirement Receipts:											
Employment and General Retirement (Off-Budget)	86,178	972,444	864,936	1,066,822							
Employment and General Retirement (On-Budget)	27,335	312,433	269,555	344,796							
Unemployment Insurance	8,873	66,098	50,939	48,386							
Other Retirement	487	5,668	5,176	6,362							
Excise Taxes	8,552	76,048	64,648	85,804							
Estate and Gift Taxes	2,426	29,088	24,708	30,339							
Customs Duties	8,456	91,167	72,128	101,014							
Miscellaneous Receipts	15,848	132,163	119,660	151,517							
Total Receipts	303,726	4,408,452	3,586,456	4,940,674							
(On-Budget)	217,548	3,436,007	2,721,520	3,873,852							
(Off-Budget)	86,178	972,444	864,936	1,066,822							
udget Outlays											
Legislative Branch	479	5,245	4,800	6,465							
Judicial Branch	732	7,849	7,621	9,022							
Department of Agriculture	19,577	229,353	216,597	259,176							
Department of Commerce	934	11,024	12,394	13,945							
Department of DefenseMilitary Programs	59,329	649,261	653,852	719,470							
Department of Education	33,544	193,711	152,071	231,346							
Department of Energy	377	20,881	30,384	23,019							
Department of Health and Human Services	137,354	1,467,475	1,340,131	1,660,606							
Department of Homeland Security	6,826	73,586	82,420	91,031							
Department of Housing and Urban Development	4,713	27,024	28,589	29,286							
Department of the Interior	1,139	12,416	13,784	15,509							
Department of Justice	3,642	36,103	35,455	41,460							
Department of Labor	4,518	51,066	389,487	103,387							
Department of State	4,556	29,025	31,833	36,646							
Department of Transportation	12,675	102,126	91,763	122,892							
Department of the Treasury:											
Interest on Treasury Debt Securities (Gross)	88,132	677,612	524,707	680,976							
Other	18,028	461,693	1,087,906	456,357							
Department of Veterans Affairs	22,270	238,152	212,582	281,470							
Corps of Engineers	931	7,706	7,554	8,315							
Other Defense Civil Programs	1,466	45,405	53,198	54,199							
Environmental Protection Agency	789	8,330	7,541	8,295							
Executive Office of the President	44	413	393	540							
General Services Administration	-102	-1,131	-1,183	-36							
International Assistance Programs	5,500	32,323	17,259	37,103							
National Aeronautics and Space Administration	2,221	20,812	20,450	23,795							
National Science Foundation	983	7,298	6,590	8,183							
Office of Personnel Management	9,957	104,757	98,872	114,504							
Small Business Administration Social Security Administration	387	22,977	319,954	23,845							
•	108,551	1,168,870	1,092,771	1,279,128 40,169							
Independent Agencies	2,551	27,774	14,040								
Allowances Undistributed Offsetting Receipts:	•••••		•••••	267							
Interest	-19,471	-182,729	-145,383	-174,064							
Other	-19,471	-202,238	-145,363	-234,078							
Total Outlays	523,323	5,354,167	6,297,090	5,972,228							
(On-Budget)	422,047	4,373,014	5,385,804	4,887,495							
(Off-Budget)	101,276	981,152	911,286	1,084,733							
Surplus (+) or Deficit (-)	-219,596	-945,715	-2,710,635	-1,031,554							
(On-Budget)	-204,498	-937,007	-2,664,284	-1,013,643							
(Off-Budget)	-15,098	-8,708	-46,351	-17,911							

¹ These estimates are based on the FY 2023 Mid-Session Review, released by the Office of Management and Budget on August 23, 2022.

^{...} No Transactions

Table 4. Receipts of the U.S. Government, August 2022 and Other Periods

[\$ millions]											
		This Month		Current	Fiscal Year	to Date	Prior I	iscal Year to	Date		
Classification	Gross Receipts	Refunds (Deduct)	Receipts	Gross Receipts	Refunds (Deduct)	Receipts	Gross Receipts	Refunds (Deduct)	Receipts		
Individual Income Taxes											
Withheld	139,167			1,613,005			1,378,998				
Presidential Election Campaign Fund	1			23			23				
Other	15,580			1,026,021			717,195				
Total Individual Income Taxes	154,748	13,812	140,936	2,639,050	234,630	2,404,419	2,096,215	266,626	1,829,589		
Corporation Income Taxes	6,369	1,734	4,636	366,827	47,903	318,924	329,903	44,784	285,119		
Social Insurance and Retirement Receipts:									-		
Employment and General Retirement:											
Federal Old-Age and Survivors Insurance Trust Fund:											
Federal Insurance Contributions Act Taxes	72,844		72,844	783,406		783,406	732,691	3,310	729,381		
Self-Employment Contributions Act Taxes	824		824			39,567	36,264		36,264		
Adjustments Attributable to Prior Years-FICA				7.040		7,648	-26,567		-26,567		
Adjustments Attrbutable to Prior Years-SECA				615		615	251		251		
Total Federal Old-Age and Survivors Insurance Trust Fund	73,668		73,668	831,235		831,235	742,639		739,329		
Federal Disability Insurance Trust Fund:											
Federal Insurance Contributions Act Taxes	12,370		12,370	133,033		133,033	124,420	562	123,858		
Self-Employment Contributions Act Taxes	140		140			6,720	6,160		6,160		
Adjustments Attributable to Prior Years-FICA				1 000		1,320	-4,466		-4,466		
Adjustments Attributable to Prior Years-SECA				136		136	55		55		
Total Federal Disability Insurance Trust Fund	12,510		12,510			141,209	126,168		125,606		
Federal Hospital Insurance Trust Fund:											
Federal Insurance Contributions Act Taxes	26,495		26,495	280,194		280,194	254,481		254,481		
Self-Employment Contributions Act Taxes	368		368			18,472			17,051		
Receipts from Railroad Retirement Board						505			552		
Adjustments Attributable to Prior Years-FICA				0.050		8,059	-6,982		-6,982		
Adjustments Attributable to Prior Years-SECA				128		128			176		
Total Federal Hospital Insurance Trust Fund	26,863		26,863	307,359		307,359	265,278		265,278		
Railroad Retirement:											
Rail Pension and Supplemental Annuity	253	-10	263	2,981	14	2,967	2,656	20	2,636		
Social Security Equivalent Account	200		209			2,107	1,659		1,641		
Total Employment and General Retirement	113,494		113,513			1,284,878	· · · · · · · · · · · · · · · · · · ·		1,134,490		
	110,101		110,010	1,201,000		1,201,070	1,100,100		1,101,100		
Unemployment Insurance:	0 225		0 225	E0 017		E0 017	44 742		44 742		
Deposits by States Federal Unemployment Taxes	8,235 623		8,235 616			58,917 6,904	44,713 6,249		44,713 6,115		
Railroad Unemployment Taxes	23		23			277	111		111		
Total Unemployment Insurance	8,881					66,098		134	50,939		
	0,001		0,073	00,200	100	00,030	31,073	104	30,333		
Other Retirement:	40.4		40.4	5.040		5.040	F 450		F 450		
Federal Employees' RetirementEmployee Share	484		484	,		5,646			5,152		
Non-Federal Employees Retirement	2		2			22			24		
Total Other Retirement	487		487	5,668		5,668	5,176		5,176		
Total Social Insurance and Retirement Receipts	122,862	-11	122,873	1,356,777	134	1,356,643	1,194,649	4,043	1,190,606		
Excise Taxes:											
Miscellaneous Excise Taxes	3,419					26,717	29,264		22,240		
Airport and Airway Trust Fund	3,655					9,538			10,315		
Highway Trust Fund	1,800					39,633			31,859		
Black Lung Disability Trust Fund	20		20			159			233		
Total Excise Taxes	8,894		8,552	82,412	6,364	76,048	72,059	7,412	64,648		
Estate and Gift Taxes	2,537	111	2,426	29,912	824	29,088	25,526	819	24,708		
Customs Duties	9,133	678	8,456	96,718	5,551	91,167	78,601	6,473	72,128		
Miscellaneous Receipts:											
Deposit of Earnings, Federal Reserve System	6,612		6,612	105,616		105,616	88,710		88,710		
Universal Service Fund	617		617			7,096			8,515		
All Other	8,620		8,619			19,451	22,447		22,434		
Total Miscellaneous Receipts	15,849					132,163			119,660		
Total Receipts	320,392		303,726			4,408,452			3,586,456		
Total On-Budget	234,214										
						3,436,007					
Total Off-Budget	86,178		86,178	972,444		972,444	868,808	3,872	864,936		

Note: Details may not add to totals due to rounding.

... No Transactions

Table 5. Outlays of the U.S. Government, August 2022 and Other Periods

		[\$ millio	nsj						
		This Month		Current	Fiscal Year	to Date	Prior I	iscal Year to	Date
Classification	Gross Outlays	Applicable Receipts	Outlays	Gross Outlays	Applicable Receipts	Outlays	Gross Outlays	Applicable Receipts	Outlays
Legislative Branch:	- '								
Senate	92	(**)	92	975	5	970	914	. 1	914
House of Representatives	141	(**)	141	1,521	3	1,518	1,358	2	1,356
Joint Items	3		3	24		24			23
Capitol Police	76			519					
Congressional Budget Office	5		5			55			52
Architect of the Capitol	33	` '	33					()	669
Library of Congress	58		57	711		400			
Government Publishing Office Government Accountability Office	55		8 55	103 640		0.40			
United States Tax Court	5		_						584 51
Other Legislative Branch Agencies	7		7	59					71
Proprietary Receipts from the Public		/++\	(**)					34	
Intrabudgetary Transactions	-1		4	-7		-7			-7
TotalLegislative Branch	481		479						
Judicial Branch:									,,,,,,,,,,,,,,,,,,,,,,,,,,,,,,,,,,,,,,,
Supreme Court of the United States	12		12	110		110	97		97
Courts of Appeals, District Courts, and Other Judicial	12		12			110	31		37
Services	722		722	8,050		8,050	7,801		7,801
Other	35		0.5			0.47			613
Proprietary Receipts from the Public		20			450				-134
Intrabudgetary Transactions	-4		-4	-808		-808	-756		-756
TotalJudicial Branch	764	32	732	8,000	152	7,849	7,755	134	7,621
Department of Agriculture:									
Agricultural Research Service	117	·	117	1,460		1,460	1,349		1,349
National Institute of Food and Agriculture:									
Research and Education Activities	111		111	777		777	694		694
Extension Activities	62		62	517	·	517	472		472
Other	17		17	138		138			109
Animal and Plant Health Inspection Service	166			1,706					
Food Safety and Inspection Service	106		106	1,052		1,052			979
Agricultural Marketing Service	220		220	1,788		1,788	1,832		1,832
Risk Management Agency:	6		6	64		64	59		59
Administrative and Operating Expenses Federal Crop Insurance Corporation Fund	1,953			15,046			6,704		
i i i i i i i i i i i i i i i i i i i	=======================================	024	1,323	13,040	3,373	3,411	0,704	092	0,012
Farm Service Agency: Salaries and Expenses	122		122	987		987	986		986
USDA Supplemental Assistance	(**)		(**)	201		_			2
Agricultural Disaster Relief Fund	(**)		(**)	(**)		/++\			/**\
Commodity Credit Corporation	403		-209	12,321					
Tobacco Trust Fund	(**)		(**)	1			1		1
Agricultural Credit Insurance Fund	3		1	332			632		603
Other	16		16	139		139	143		143
TotalFarm Service Agency	543	612	-69	13,781	5,662	8,119	19,037	6,772	12,266
Natural Resources Conservation Service:									
Conservation Operations	83		83	737		737	743		743
Farm Security and Rural Investment Programs	237		237	2,991		2,991	2,920		2,920
Other	28		28	244		244	324		324
Rural Development	75		75	243		243	160		160
Rural Housing Service:									
Rural Housing Insurance Fund	5	35	-30	468	332				
Rental Assistance Program	113								
Other	20		20	386		386	191		191
Rural Utilities Service:				,					
Rural Electrification and Telecommunications Fund	2								
Other	68		000			0.404			
Foreign Agricultural Service	288		288	2,404	• •••••	2,404	2,079		2,079
Food and Nutrition Service:			,				16.		15.
Supplemental Nutrition Assistance Program	12,905		12,905	136,657		136,657			120,912
Child Nutrition Programs	1,622		1,622	36,019		36,019	24,014		24,014
Special Supplemental Nutrition Program for Women,	F40		F10	E 004		E 004	1 ECE		1 ECE
Infants, and Children (WIC) Other	512 61		512 61	5,084 829		5,084 829			4,565 1,087
TotalFood and Nutrition Service	15,100		45.400			470 500			150,578
Total Tood and Nathtion Service	13,100		13,100	170,590		170,590	130,376		130,376

Table 5. Outlays of the U.S. Government, August 2022 and Other Periods - Continued
[\$ millions]

		[\$ million		Current	Current Fiscal Year to Date			Prior Fiscal Year to		
Classification	Grass				Applicable	to Date			Date	
Glassification	Gross Outlays	Applicable Receipts	Outlays	Gross Outlays	Receipts	Outlays	Gross Outlays	Applicable Receipts	Outlays	
Department of Agriculture: - Continued										
Forest Service:										
National Forest System	182	2	182	1,719		1,719	1,705		1,70	
Capital Improvement and Maintenance	21		21				208		20	
Wildland Fire Management	543		543	,		3,532	3,764		3,76	
Forest Service Permanent Appropriations	12		12				387		38	
Other	160		160	· · · · · · · · · · · · · · · · · · ·			1,289			
TotalForest Service	918		918				7,352		7,3	
Other	763					10,813	26,346		,	
Proprietary Receipts from the Public	(**)		-137	` '			(**)		-1,63	
Intrabudgetary Transactions	-11		-11	17		17	185		18	
TotalDepartment of Agriculture	20,992	1,415	19,577	244,229	14,876	229,353	226,222	9,625	216,59	
Department of Commerce:										
Economic Development Administration	89		89	866		866	703		70	
Bureau of the Census	136	····.	136	1,611		1,611	2,928		2,92	
International Trade Administration	46		46	494			491		49	
National Oceanic and Atmospheric Administration	576	, ,	576			-,	5,248		-, -	
National Institute of Standards and Technology	117		117				1,036		1,03	
National Telecommunications and Information Administration	24	` ,	24	,		,		. ,	1,60	
Other	-51									
Proprietary Receipts from the Public			1							
Intrabudgetary Transactions	1		1	1						
Offsetting Governmental Receipts		. ,	(**)	44.00				2		
TotalDepartment of Commerce	938	3 4	934	11,097	74	11,024	12,482	88	12,39	
Department of DefenseMilitary Programs:										
Military Personnel:										
Department of the Army	4,869		4,869	,			61,471			
Department of the Navy	4,413		4,413				49,421		49,42	
Department of the Air Force	3,697	······	3,697				38,444		38,44	
Defense Agencies						10,569	9,845		9,84	
TotalMilitary Personnel	12,979		12,979	161,492		161,492	159,181		159,18	
Operation and Maintenance:										
Department of the Army	5,898		5,898			60,180	66,416		66,41	
Department of the Navy	5,964		5,964						61,59	
Department of the Air Force	5,841		5,841				58,252			
Defense Agencies	8,610		8,610			78,281	73,943			
TotalOperation and Maintenance	26,312	· · · · · · · · · · · · · · · · · · ·	26,312	260,877	(**)	260,877	260,207		260,20	
International Reconstruction and Other Assistance:										
Department of the Army							1			
Procurement:										
Department of the Army	2,222		2,222						23,41	
Department of the Navy	4,448		4,448				52,063		52,06	
Department of the Air Force	2,989		2,989				44,312		44,31	
Defense Agencies	567						8,152		8,15	
TotalProcurement	10,225		10,225	119,974		119,974	127,942		127,94	
Research, Development, Test, and Evaluation:										
Department of the Army	-2,388		-2,388				11,815			
Department of the Navy	1,764						17,862			
Department of the Air Force	5,379		5,379				42,004		42,00	
Defense Agencies	2,424						22,814		22,81	
TotalResearch, Development, Test, and Evaluation	7,179	9	7,179	95,811		95,811	94,495		94,49	
Military Construction:										
Department of the Army	170)	170	1,678		1,678	1,498		1,49	
Department of the Navy	318		318			3,245			2,48	
Department of the Air Force	180		180			1,666	1,712			
Defense Agencies	286					2,500	2,821			
TotalMilitary Construction	953	3	953	9,089		9,089	8,514		8,51	
Family Housing:										
Department of the Army	42	2	42	450		450	509		50	
Department of the Navy	61		61	438		438	394		39	
Department of the Air Force	34	1	34	318		318	293		29	
Defense Agencies	29		29	86		86	124		12	
Revolving and Management Funds:										

Table 5. Outlays of the U.S. Government, August 2022 and Other Periods - Continued [\$ millions]

[\$ millions]										
		This Month		Current	Fiscal Year	to Date	Prior I	iscal Year to	Date	
Classification	Gross Outlays	Applicable Receipts	Outlays	Gross Outlays	Applicable Receipts	Outlays	Gross Outlays	Applicable Receipts	Outlays	
Department of DefenseMilitary Programs: - Continued	•									
Department of the Navy	49		49	204		204	21		2	
Defense Agencies:										
Working Capital Fund	1,166		1,166	1,228			3,362		3,36	
Other	1		1	-155		-155	-255		-25	
Allowances							(**)		(*	
Trust Funds:										
Department of the Army	2		2	3		3			1	
Department of the Navy	4		4 (**)	33		33			2	
Department of the Air Force Defense Agencies	(**)		(**) 50	496		4 496	23 436		43	
Proprietary Receipts from the Public:	50		50	490		490	430		40	
Department of the Army		43	-43		-9	9		305	-30	
Department of the Navy		30			450			470	-17	
Department of the Air Force		4						55		
Defense Agencies		147			4.050			4 000	-1,28	
Intrabudgetary Transactions:					,	,		,	,	
Department of the Army	-2		-2	-12		-12	-4			
Department of the Navy	-4		-4	-59		-59	436		43	
Department of the Air Force	478		478	285		285	-10		-1	
Defense Agencies	-3		-3	-20		-20	-30		-3	
Offsetting Governmental Receipts:										
Department of the Army		. 1	-1		. 2	-2		1		
Defense Agencies					(**)	(**)				
TotalDepartment of DefenseMilitary Programs	59,554	225	59,329	650,543	1,282	649,261	655,677	1,825	653,85	
Department of Education:										
Office of Elementary and Secondary Education:										
Accelerating Achievement and Ensuring Equity	1,306		1,306	15,655		15,655	15,040		15,04	
Impact Aid	16		16	1,355		1,355	1,489		1,48	
Education Improvement Programs	447		447	4,838		4,838	4,378		4,37	
Other	6,935		6,935	73,490		73,490	40,846		40,84	
TotalOffice of Elementary and Secondary Education	8,704		8,704	95,339		95,339	61,752		61,75	
Office of Innovation and Improvement	94		94	727		727	798		79	
Office of English Language Acquisition	55		55	709		709	627		62	
Office of Special Education and Rehabilitative Services:										
Special Education	1,160		1,160	13,566		13,566	11,710		11,71	
Rehabilitation Services and Disability Research	237		237	2,813		2,813	2,636		2,63	
Special Institutions for Persons with Disabilities	29		29	276		276	252		25	
Office of Vocational and Adult Education	176		176	1,728		1,728	1,659		1,65	
Office of Postsecondary Education:										
Higher Education	252		252	2,242		2,242	2,175		2,17	
Other	283		283	521	2	519	1,970	2	1,96	
TotalOffice of Postsecondary Education	535		535	2,763	2	2,761	4,145	2	4,14	
Office of Federal Student Aid:		:			-			<u> </u>		
Student Financial Assistance	3,233		3,233	22,901		22,901	23,548		23,54	
Student Aid Administration	181		181	1,834		1,834	1,658		1,65	
Federal Student Loan Reserve Fund	1,100		1,100	1,100		1,100	-54		-5	
Federal Direct Student Loans	18,218		18,218	63,732		63,732	42,498		42,49	
Federal Family Education Loans	-1		-1	12,601		12,601	2,733		2,73	
Other	19	(**)	19	126	2	124	155	2	15	
TotalOffice of Federal Student Aid	22,749	(**)	22,749	102,294	2	102,292	70,538	2	70,53	
Institute of Education Sciences	69		69	592		592	501		50	
Departmental Management	38		38	561		561	575		57	
Other	00		8	82		82	281		28	
	8		0							
Proprietary Receipts from the Public		202			27,824	-27,824		~	-3,4	
	8	302	-302	89		- 00		3,417		
Proprietary Receipts from the Public	8	302	-302 -10			89		3,417		
Proprietary Receipts from the Public Intrabudgetary Transactions	 -10	302	-302 -10	89		89	17	3,417		
Proprietary Receipts from the Public Intrabudgetary Transactions TotalDepartment of Education	 -10	302	-302 -10	89		89	17	3,417		
Proprietary Receipts from the Public Intrabudgetary Transactions TotalDepartment of Education Department of Energy:	 -10	302 302	-302 -10 33,544	89	27,827	193,711	17 155,492	3,417 3,422	152,0	
Proprietary Receipts from the Public Intrabudgetary Transactions TotalDepartment of Education Department of Energy: National Nuclear Security Administration:	-10 33,846	302 302	-302 -10 33,544	221,538	27,827	1,264	17 155,492	3,417 3,422	152,0 7	
Proprietary Receipts from the Public Intrabudgetary Transactions TotalDepartment of Education Department of Energy: National Nuclear Security Administration: Naval Reactors	-10 33,846	302 302	-302 -10 33,544 109 1,197	221,538 1,264	27,827	1,264 12,570	17 155,492 1,325	3,417 3,422	-3,4 152,07 1,32 11,37 1,74	

Table 5. Outlays of the U.S. Government, August 2022 and Other Periods - Continued [\$ millions]

[\$ millions]										
		This Month		Current	Fiscal Year	to Date	Prior l	iscal Year to	Date	
Classification	Gross Outlays	Applicable Receipts	Outlays	Gross Outlays	Applicable Receipts	Outlays	Gross Outlays	Applicable Receipts	Outlays	
Department of Energy: - Continued										
Environmental and Other Defense Activities:							= 000		= 000	
Defense Environmental Cleanup Other Defense Activities	477		477 66	6,230 846		6,230 846	5,623 810		5,623 810	
Defense Nuclear Waste Disposal	66 (**)		(**)	1		040	1		1	
Energy Programs:			()		·····	<u>'</u>				
Science	594		594	6,513		6,513	6,079		6,079	
Energy Supply	202		202			1,911	1,688		1,688	
Energy Efficiency and Renewable Energy	226		226	2,218		2,218	1,997		1,997	
Fossil Energy Research and Development	60		60	653		653	633		633	
Uranium Enrichment Decontamination and Decommissioning										
Fund	83		83			798	707		707	
Advanced Technology Vehicles Manufacturing Loan Program Title 17 Innovative Technology Loan Guarantee Program	1		1 5	58 58		8 58	18 321		18 321	
Other	-101			922		779	876	114	762	
TotalEnergy Programs	1,069			13,081		12,938	12,320	114	12,206	
Power Marketing Administration	175			3,700		-479	3,544		-92	
Departmental Administration	39		39	243		243	255		255	
Proprietary Receipts from the Public		0.007	-2,287			-12,934			-1,715	
Intrabudgetary Transactions	-194		-194	-2,157		-2,157	-1,552		-1,552	
TotalDepartment of Energy	3,185	2,809	377	38,137	17,257	20,881	35,848	5,464	30,384	
Department of Health and Human Services:		:			:					
Food and Drug Administration	489) 1	488	4,011	9	4,002	3,928	7	3,921	
Health Resources and Services Administration	1,514		1,514	14,546		14,546	12,730		12,730	
Indian Health Service	260		260			5,930	9,176		9,176	
Centers for Disease Control and Prevention	1,276		1,276	14,983		14,983	10,167		10,167	
National Institutes of Health Substance Abuse and Mental Health Services Administration	3,467 706		3,467 706	37,201 6,606		37,201 6,606	35,476 5,228		35,476 5,228	
Agency for Healthcare Research and Quality	34		34			308	299		299	
Centers for Medicare and Medicaid Services:										
Grants to States for Medicaid	51,394		51,394	540,535		540,535	475,299		475,299	
Payments to Health Care Trust Funds	37,938		0= 000	428,328		428,328	404,104		404,104	
Children's Health Insurance Fund	1,370		4.070	15,196		15,196	14,549		14,549	
State Grants and Demonstrations	41		41	320		320	323		323	
Federal Hospital Insurance Trust Fund:										
Benefit Payments	27,951		27,951	332,308		332,308	316,208		316,208	
Administrative Expenses	296		296	3,075		3,075	3,048		3,048	
TotalFederal Hospital Insurance Trust Fund	28,247		28,247	335,384		335,384	319,257		319,257	
Health Care Fraud and Abuse Control	237		237	2,066		2,066	1,938		1,938	
Federal Supplementary Medical Insurance Trust Fund:										
Benefit Payments	36,055			403,238		403,238			372,233	
Administrative Expenses Medicare Prescription Drugs:	310		310	3,558		3,558	3,507		3,507	
Benefit Payments	9,164		9,164	100,873		100,873	90,153		90,153	
TotalFederal Supplementary Medical Insurance Trust	0,101		0,101	100,070	•••••	100,070	00,100		00,100	
Fund	45,528		45,528	507,668		507,668	465,893		465,893	
Other	-111		-111	4,084		4,084	4,680		4,680	
TotalCenters for Medicare and Medicaid Services	164,644		164,644			1,833,581	1,686,044		1,686,044	
Administration for Children and Families:			,	.,,		1,000,000	.,,.		.,,.	
Temporary Assistance for Needy Families	1,641		1,641	14,241		14,241	14,264		14,264	
Contingency Fund	51		51	569		569	549		549	
Payments to States for Child Support Enforcement and										
Family Support Programs	320		320			3,281	3,000		3,000	
Low Income Home Energy Assistance	575			6,443		6,443	4,033		4,033	
Refugee and Entrant Assistance	1,238			6,478		6,478	4,642		4,642	
Child Care Entitlement to States Payments to States for the Child Care and Development	308		308	2,828		2,828	2,909		2,909	
Payments to States for the Child Care and Development Block Grant	1,906	1	1,906	21,097		21,097	10,546		10,546	
Social Services Block Grant	1,900		1,906	1,374		1,374	1,430		1,430	
Children and Families Services Programs	1,174		1,174	12,600		12,600	11,998		11,998	
Payments to States for Foster Care and Adoption	.,		,	-,230		,,	.,		,,,,,,,	
Assistance	757		757	8,449		8,449	8,833		8,833	
Other	85					642			508	
TotalAdministration for Children and Families	8,213		8,213	78,002		78,002	62,712		62,712	

Table 5. Outlays of the U.S. Government, August 2022 and Other Periods - Continued [\$ millions]

		[\$ millio	ns]						
		This Month		Curren	Fiscal Year	to Date	Prior I	iscal Year to	Date
Classification	Gross Outlays	Applicable Receipts	Outlays	Gross Outlays	Applicable Receipts	Outlays	Gross Outlays	Applicable Receipts	Outlays
Department of Health and Human Services: - Continued									
Administration for Community Living	246		246	2,471		2,471	2,453		2,453
Departmental Management	7,530		7,530	91,708		91,708	67,258		67,258
Other Proprietory Receipts from the Rublic	-26	40.004	-26 -13,001	731	400 == 4	731 -193,771	783	454 550	783 -151,556
Proprietary Receipts from the Public Intrabudgetary Transactions:	•••••	. 13,001	-13,001		. 193,771	-193,771		131,330	-101,000
Payments for Health Insurance for the Aged:									
Federal Supplementary Medical Insurance Trust Fund	-37,936		-37,936	-400,465	i	-400,465	-383,114		-383,114
Payments for Tax and Other Credits:									
Federal Hospital Insurance Trust Fund	-4		-4	-27,872		-27,872	-21,043		-21,043
Other	-57	·	-57	-487	·	-487	-401		-401
TotalDepartment of Health and Human Services	150,357	13,002	137,354	1,661,255	193,780	1,467,475	1,491,695	151,564	1,340,131
Department of Homeland Security:									
Departmental Management and Operations	176			1,920		1,920	1,912		1,912
Citizenship and Immigration Services	415			4,030		4,030	3,863		
United States Secret Service	218			2,505		2,505	2,403		2,403
Transportation Security Administration Immigration and Customs Enforcement	325 779		325 779	5,735 8,087		5,735 8,087	6,460 7,483		6,460 7,483
U.S. Customs and Border Protection	1,452			8,087 16,217		16,189	7,483 16,356		
United States Coast Guard	1,589		4 500	10,217		10,165	11,112		11,112
National Protection and Programs Directorate	210		210	1,850		1,850	1,620		1,620
Federal Emergency Management Agency:									
State and Local Programs	2	·	2	g)	9	11		11
Firefighter Assistance Grants	1		1	12		12	46		46
Disaster Relief	2,710		2,710	31,621		31,621	39,892		39,892
National Flood Insurance Fund	86			1,928		55			-354
Other	228			1,264		1,264	1,215		1,215
TotalFederal Emergency Management Agency	3,027			34,834		32,961	42,669		40,809
Science and Technology	69		69			690			686
Domestic Nuclear Detection Office	52					366			354
Other Proprietary Receipts from the Public	42	050	42 353	535		535 -605		4 0 4 =	49 ² -1,015
Intrabudgetary Transactions	-739		-739	972		972	-44		-1,010
Offsetting Governmental Receipts		004	-921			-11,898		40.004	-10,061
TotalDepartment of Homeland Security	7,615			87,990	· · · · · · · · · · · · · · · · · · ·	73,586	95,368		82,420
Department of Housing and Urban Development:	1,010		0,020	01,000	11,101	. 0,000	00,000	,	<u> </u>
Public and Indian Housing Programs:									
Tenant Based Rental Assistance	2,262	·	2,262	24,077		24,077	23,172		23,172
Housing Certificate Fund	(**)		(**)	10)	10	20		20
Public Housing Capital Fund	97	·	97	1,356		1,356	1,933		1,933
Public Housing Operating Fund	744		744	5,715	·	5,715	4,753		4,753
Revitalization of Severely Distressed Public Housing				_		_			
(Hope VI)	(**)		407	303	•	3			7.4
Native American Housing Block Grant Other	137 15		4.5	787 170		787 170	746 161		746 161
TotalPublic and Indian Housing Programs	3,256		3,256	32,117		32,117	30,786		30,786
Community Planning and Development:			0,200	02,111		02,111	00,700		00,700
Housing Opportunities for Persons with AIDS	53		53	360)	360	349		349
Community Development Fund	683		000			6,929			6,035
Home Investment Partnership Program	80		80			786			790
Neighborhood Stabilization Program	(**)		(**)	11		11	15		15
Homeless Assistance Grants	337	·	337	3,877	·	3,877	2,877		2,877
Other	32		32			249			238
TotalCommunity Planning and Development	1,185		1,185	12,211		12,211	10,304		10,304
Housing Programs:									
Credit Accounts:									
FHA-Mutual Mortgage Insurance Fund, Program Account	12					1,256			3,08
FHA-Mutual Mortgage Insurance Capital Reserve Account FHA-Mutual Mortgage and Cooperative Housing Insurance	-1,098		-1,098	-28,579)	-28,579	-28,564		-28,564
Fund, Liquidating Account	(**)	(**)	(**)	4	. 7	-2	3	3	(**
FHA-General and Special Risk Fund, Program Account				639		639			
FHA-General and Special Risk Fund, Liquidating Account	4					-178			
Housing for the Elderly or Handicapped Fund,									
Liquidating Account	(**)	9	-9	3	109	-106	2	128	-126

Table 5. Outlays of the U.S. Government, August 2022 and Other Periods - Continued
[\$ millions]

		[\$ millio	ns]							
		This Month		Current	Fiscal Year	to Date	Prior I	iscal Year to	Date	
Classification	Gross Outlays	Applicable Receipts	Outlays	Gross Outlays	Applicable Receipts	Outlays	Gross Outlays	Applicable Receipts	Outlays	
Department of Housing and Urban Development: - Continued										
HUD Project-Based Rental Assistance	1,169)	1,169	12,729		12,729	12,395		12,39	
Home Ownership Preservation Equity Fund							/**\		(**	
Housing for the Elderly	67		67			740			69	
Housing for Persons with Disabilities	19		19	201		201	192		19	
Other Assisted Housing Programs	4	1	4	46		46	59		5	
Other	10	3	7	44	22	22			2	
TotalHousing Programs	188	36	153	-12,847	409	-13,255	-9,984	396	-10,38	
Government National Mortgage Association:										
Guarantees of Mortgage-Backed Securities	-20) (**)	-20		1	-1,021	-8	(**)	-	
Management and Administration	156		156						1,79	
Other	22	2	22	208		208	189		18	
Proprietary Receipts from the Public:		07	07		4.005	4.005		0.000	0.00	
FHA-General and Special Risk Fund		1	-37						-3,33	
Other Intrabudgetary Transactions	(**		-1 (**)	-4				743	-74 -	
Offsetting Governmental Receipts		2	-2							
TotalDepartment of Housing and Urban Development	4,788		4,713					4,488	28,58	
	4,788	, 15	4,/13	32,309	3,464	21,024	33,077	4,468	20,38	
Department of the Interior:										
Land and Minerals Management: Bureau of Land Management:										
Management of Lands and Resources	77	7	77	1,103		1,103	1,015		1,01	
Other	15		7						25	
Bureau of Ocean Energy Management	12		12						11	
Office of Surface Mining Reclamation and Enforcement	50		50			747			78	
TotalLand and Minerals Management	153		145						2,16	
Water and Science:										
Bureau of Reclamation:										
Water and Related Resources	139	9	139	1,142		1,142	901		90	
Other	46	5 12	34	502	178	325	537	295	24	
Central Utah Project	(**))	(**)	70		70	27		2	
United States Geological Survey	115	5	115	1,176		1,176	1,110		1,11	
TotalWater and Science	300	12	288	2,890	178	2,712	2,575	295	2,28	
Fish and Wildlife and Parks:								-		
United States Fish and Wildlife Service	282	2	282	3,018		3,018	2,653		2,65	
National Park Service	305	. ,	305			3,411	3,192		3,19	
TotalFish and Wildlife and Parks	588	3 (**)	587	6,430	1	6,429	5,845	1	5,84	
Indian Affairs:										
Bureau of Indian Affairs and Bureau of Indian Education	232	2 (**)	232	3,763	(**)	3,763	2,392	(**)	2,39	
TotalIndian Affairs	232	2 (**)	232	3,763	(**)	3,763	2,392	(**)	2,39	
Departmental Offices:										
Mineral Leasing and Associated Payments	417		417						1,65	
Other	26		26						50	
Insular Affairs	16		16						28	
Office of the Special Trustee for American Indians	10		10						9	
Department-Wide Programs	283		283				1,950		1,95	
TotalDepartmental Offices	752		752						4,48	
Other	255		255					= 000	2,31	
Proprietary Receipts from the Public			-1,074						-5,60	
Intrabudgetary Transactions	-47		-47						-10-	
TotalDepartment of the Interior	2,233	3 1,094	1,139	23,971	11,555	12,416	19,742	5,958	13,78	
Department of Justice:										
General Administration	82	2	82	1,162		1,162	891		89	
Legal Activities and U.S. Marshals:										
General Legal Activities	151		151			0.400			2,51	
United States Attorneys	182		182						2,11	
United States Marshals Service Assets Forfeiture Fund	133 159		133 159			4 000			4.00	
Other	226		226			0.400			2,38	
Federal Bureau of Investigation	997		997			0.400			9,25	
Drug Enforcement Administration	250		250			0.000			2,64	
Bureau of Alcohol, Tobacco, Firearms, and Explosives	122		122							
Federal Prison System	729									
				. , . , . ,	,	.,.,.	. , . 20		. ,00	

Table 5. Outlays of the U.S. Government, August 2022 and Other Periods - Continued [\$ millions]

	[\$ millions]								
		This Month		Current	Fiscal Year	to Date	Prior F	iscal Year to	Date
Classification	Gross Outlays	Applicable Receipts	Outlays	Gross Outlays	Applicable Receipts	Outlays	Gross Outlays	Applicable Receipts	Outlays
Department of Justice: - Continued					<u> </u>			<u> </u>	
Office of Justice Programs:									
State and Local Law Enforcement Assistance	143		143	1,265		1,265	1,176		1,176
Community Oriented Policing Services	25		25	202	·	202	157		157
Crime Victims Fund	200		200	2,406		2,406	2,384		2,384
Other	112		112	978		978	809		809
Other	50		50	730		730	728		728
Proprietary Receipts from the Public		24	-24		138	-138		570	-570
Intrabudgetary Transactions	191		191	225		225	126		126
Offsetting Governmental Receipts		78	-78		715	-715		862	-862
TotalDepartment of Justice	3,753	111	3,642	37,050	947	36,103	37,260	1,805	35,455
Department of Labor:									
Employment and Training Administration:									
Training and Employment Services	326		326	3,174		3,174	3,068		3,068
Office of Job Corps	122		122			1,470	1,456		1,456
Community Service Employment for Older Americans	32		32			349	354		354
Federal Unemployment Benefits and Allowances	21		21	219		219	196		196
Federal Additional Unemployment Compensation				2.0		2.0	.00		
Program-Recovery Act	92		92	3,693		3,693	157,909		157,909
State Unemployment Insurance and Employment Service	32		32	3,033	• •••••	3,033	101,303		101,308
Operations	99		99	500)	500	-166		-166
Payments to the Unemployment Trust Fund				975		975	219,429		219,429
	9		9			105	102		102
Program Administration	8		9	100		105	102		102
Unemployment Trust Fund:									
Federal-State Unemployment Insurance:									
State Unemployment Benefits	2,043					25,059	213,549		213,549
State Administrative Expenses	304		304	•		4,810	6,646		6,646
Federal Administrative Expenses	19					411	473		473
Other	134		134			276	15		15
TotalUnemployment Trust Fund	2,500		2,500	30,556		30,556	220,683		220,683
Other	1		1	217		217	620		620
TotalEmployment and Training Administration	3,200		3,200	41,257		41,257	603,651		603,651
				· · · · · · · · · · · · · · · · · · ·					-1,655
Pension Benefit Guaranty Corporation	1,406	001	725	14,121	8,752	5,370	6,373	8,028	-1,000
Office of Workers' Compensation Programs:	400		400	450		450	70		70
Special Benefits	199		199			152	79		79
Energy Employees Occupational Illness Compensation Fund	165		165			1,639	1,562		1,562
Special Benefits for Disabled Coal Miners	4		4			44	51		51
Black Lung Disability Trust Fund	17		17			175	182		182
Other	52		52			326	320		320
Wage and Hour Division	27		27	281		281	274		274
Occupational Safety and Health Administration	41		41	557		557	538		538
Mine Safety and Health Administration	41		41	336		336	349		349
Bureau of Labor Statistics	61		61	547	·	547	522		522
Departmental Management	44		44	566		566	394		394
Other	40		40	307	·	307	303		303
Proprietary Receipts from the Public		45	-45		. 65	-65		7	-7
Intrabudgetary Transactions	-52		-52	-426		-426	-217,076		-217,076
TotalDepartment of Labor	5,244	725	4,518	59,882	8,816	51,066	397,522	8,035	389,487
Department of State:				,		<u> </u>			
Administration of Foreign Affairs:									
Diplomatic and Consular Programs	1,009		1,009	8,670	1	8,670	8,362		8,362
Educational and Cultural Exchange Programs	72		70			657	486		486
Embassy Security, Construction, and Maintenance	178								
Payment to Foreign Service Retirement and Disability Fund			178	1,485 159		1,485	1,013		1,013
Foreign Service Retirement and Disability Fund						974	935		935
Other	278		070			3,769	3,127		3,127
			1,627	15,713		15,713	14,082		14,082
			1,027						
TotalAdministration of Foreign Affairs	1,627					2,137	2,932		2,932
International Organizations and Conferences	129		129						
International Organizations and Conferences Global Health and Child Survival	129 2,055		2,055	9,101		9,101	12,084		
International Organizations and Conferences Global Health and Child Survival Migration and Refugee Assistance	129 2,055 1,194		2,055 1,194	9,101 4,727	·	9,101 4,727	12,084 3,932		3,932
International Organizations and Conferences Global Health and Child Survival Migration and Refugee Assistance International Narcotics Control and Law Enforcement	129 2,055 1,194 134		2,055 1,194 134	9,101 4,727 1,101	······	9,101 4,727 1,101	12,084 3,932 985		3,932 985
International Organizations and Conferences Global Health and Child Survival Migration and Refugee Assistance International Narcotics Control and Law Enforcement Other	129 2,055 1,194		2,055 1,194 134 65	9,101 4,727 1,101 693	······································	9,101 4,727 1,101 693	12,084 3,932		3,932 985 578
International Organizations and Conferences Global Health and Child Survival Migration and Refugee Assistance International Narcotics Control and Law Enforcement Other Proprietary Receipts from the Public	129 2,055 1,194 134 65	668	2,055 1,194 134 65 -668	9,101 4,727 1,101 693	 3,868	9,101 4,727 1,101 693 -3,868	12,084 3,932 985 578	 1,913	3,932 985 578 -1,913
International Organizations and Conferences Global Health and Child Survival Migration and Refugee Assistance International Narcotics Control and Law Enforcement Other	129 2,055 1,194 134 65	668	2,055 1,194 134 65 -668	9,101 4,727 1,101 693	 3,868	9,101 4,727 1,101 693	12,084 3,932 985 578	 1,913	12,084 3,932 985 578 -1,913

Table 5. Outlays of the U.S. Government, August 2022 and Other Periods - Continued [\$ millions]

		[\$ millio	ns]						
		This Month		Current	Fiscal Year	to Date	Prior I	iscal Year to	Date
Classification	Gross Outlays	Applicable Receipts	Outlays	Gross Outlays	Applicable Receipts	Outlays	Gross Outlays	Applicable Receipts	Outlays
Department of Transportation:									
Office of the Secretary	173		173	1,494		1,494	1,112		1,112
Federal Aviation Administration:									
Operations	878		878	2,939		2,939	678		678
Airport and Airway Trust Fund:									
Grants-In-Aid for Airports	492		492	5,249		5,249	5,601		5,601
Facilities and Equipment Research, Engineering, and Development	253 26		253 26	2,737 180		2,737 180	2,424 142		2,42 ⁴ 142
Trust Fund Share of FAA Operations				7,434		7 40 4	9,322		9,322
TotalAirport and Airway Trust Fund	771		771	15,600		45.000	17,489		17,489
Other	170			2,369		2,338	16,490	18	
TotalFederal Aviation Administration	1,818			20,908			34,658		
	1,010	3	1,010	20,300	31	20,011	34,030	10	34,040
Federal Highway Administration: Highway Trust Fund:									
Federal-Aid Highways	5,874	·	5,874	38,152		38,152	38,374		38,374
Other	1		1	34		34			60,07
Other Programs	822		822	123,314		400.044	17,007		17,007
TotalFederal Highway Administration	6,697		6,697	161,500		161,500	55,387		55,387
Federal Motor Carrier Safety Administration	88		88	638		638	534		534
National Highway Traffic Safety Administration	110		110	1,025		1,025	978		978
Federal Railroad Administration: Capital and Debt Service Grants to the National Railroad									
Passenger Corporation				(**)		(**)			
Other	1,594		1,594	2,723			5,095		5,095
TotalFederal Railroad Administration	1,594	•••••	1,594	2,723		2,723	5,095		5,095
Federal Transit Administration:				•			•		,
Formula Grants Capital Investment Grants	4 307		307	1,489			9 1,726		1 726
Transit Formula Grants	821		821	6,337		1,489 6,337	6,857		1,726 6,857
Other	951		951	23,398		23,398	12,086		12,086
TotalFederal Transit Administration	2,083		2,083	31,227		31,227	20,677		20,677
Maritime Administration	137	(**)	137	617	5	612	761	7	754
Other	5	, ,	5	373					
Proprietary Receipts from the Public		0.5	-25		155	-155		65	-65
Intrabudgetary Transactions:									
Payment from the General Fund, Highway Trust Fund				-118,000		-118,000	-13,600		-13,600
Other	-1		-1	-3			-14,005		-14,005
Offsetting Governmental Receipts			-1						
TotalDepartment of Transportation	12,704	29	12,675	102,502	376	102,126	92,037	274	91,763
Department of the Treasury:									
Departmental Offices:									44.00
Exchange Stabilization Fund				47					
Housing and Economic Recovery Programs Troubled Asset Relief Program	(**) 24		0.4	1 198		400			0.4
ESF - Economic Stabilization Program	40		40	59					243
Air Carrier Worker Support	3		3			0.5			30,743
Coronavirus Relief Fund	3,944		0.044	102,638		100.000	240,309		0.40.000
Emergency Capital Investment Program	36		00	8,407		8,407	1,030		4 000
Emergency Rental Assistance	728		728	8,922		8,922	33,236		33,236
Transportation Services	(**)		(**)	688					1,139
Other	410		410	11,013		11,013	2,202		2,202
Bureau of the Fiscal Service:									
Payment to the Resolution Funding Corporation				920					1,367
Financial Agent Services	87			935					
Claims, Judgements, and Relief Acts	218			2,581			8,034		
Other TotalBureau of the Fiscal Service	38		38	2,346 6,782		2,345 6,781	1,232 11,483		
Federal Financing Bank	-100		-100	-1,442					-1,488
	-100		-100	-1,442		-1,442	-1,488		-1,488
Alcohol and Tobacco Tax and Trade Bureau:									
Alcohol and Tobacco Tax and Trade Bureau: Salaries and Expenses	10		10	117		117	110		110
Alcohol and Tobacco Tax and Trade Bureau: Salaries and Expenses Internal Revenue Collections for Puerto Rico	10 26		10 26	117 392					110 484

Table 5. Outlays of the U.S. Government, August 2022 and Other Periods - Continued [\$ millions]

[\$ millions]										
		This Month		Current	Fiscal Year	to Date	Prior I	Fiscal Year to	Date	
Classification	Gross Outlays	Applicable Receipts	Outlays	Gross Outlays	Applicable Receipts	Outlays	Gross Outlays	Applicable Receipts	Outlays	
Department of the Treasury: - Continued										
United States Mint	346	306	39	4,663	5,128	-464	4,627	5,341	-713	
Internal Revenue Service:	245		245	2 067	,	2 067	2 027		2 027	
Taxpayer Services Enforcement	245 424		245 424			2,867 4,782	2,937 4,520		2,937 4,520	
Operations Support	408		408			4,647	4,322		4,322	
Build America Bond Payments, Recovery Act	83	3	83	2,103		2,103	2,804		2,804	
Refundable Premium Tax Credits and Cost Sharing Reductions	6,236	i	6,236	70,458		70,458	56,562		56,562	
Payment Where Earned Income Credit Exceeds Liability for										
Tax Payment Where Child Tax Credit Exceeds Liability for Tax	753 1,214		753 1,214			63,720 130,492	59,641 63,012		59,641 63,012	
Payment Where American Opportunity Tax Credit Exceeds Liability for Tax	1,214		57			3,744	3,899		3,899	
Refunding Internal Revenue Collections, Interest	393		393			3,102	2,816		2,816	
Other	¹3,493		3,493			50,943	586,439		586,438	
TotalInternal Revenue Service	13,306	6 (**)	13,305	336,860	2	336,858	786,952	1	786,951	
Comptroller of the Currency	86	8	78	1,022	641	381	973	601	372	
Interest on the Public Debt:		-								
Interest on Treasury Debt Securities (Gross):										
Public Issues (Accrual Basis)	59,971		59,971	452,108		452,108	356,325		356,325	
Special Issues (Cash Basis) TotalInterest on Treasury Debt Securities (Gross)	28,161 88,132		28,161 88,132	225,504 677,612		225,504 677,612	168,382 524,707		168,382 524,707	
, , ,		:		•						
TotalInterest on the Public Debt	88,132		88,132			677,612	524,707		524,707 124	
Other Proprietary Receipts from the Public		404	15 -491		40.00	-10,784	124		-4,809	
Intrabudgetary Transactions	-343		-343			-2,080	-2,221		-2,221	
TotalDepartment of the Treasury	107,012					1,139,305	1,635,114		1,612,613	
Department of Veterans Affairs:			<u> </u>						<u> </u>	
Joint DOD-VA Medical Facility Demonstration Fund Veterans Health Administration:	38	3	38	475		475	442		442	
Veterans Choice Fund, Veterans Health Administration	(**))	(**)	-11		-11	-76		-76	
Medical Services	7,326		7,326			78,380	76,818		76,818	
Medical Support and Compliance	745		745			7,439	7,163		7,163	
Medical Facilities Other	537 936		537 905			6,159 7,462	6,069 1,053		6,069 730	
	930) 31	905	1,113	311	7,402	1,000	323	730	
Benefits Programs: Public Enterprise Funds:										
Housing Accounts	(**)	(**)	(**)	(**)	4	-4	-1	5	-6	
Other	59					-595	303	1,580	-1,276	
Compensation and Pensions	10,796		10,796			117,113	105,391		105,391	
Readjustment Benefits	698		698			10,182	10,843		10,843	
Veterans Housing Benefit Program Fund Insurance Funds:	8		8			1,952	700		700	
National Service Life Veterans Special Life	32 13		32 13			413 128	508 190		508 138	
Other	1		1			137	115		115	
TotalBenefits Programs	11,608					129,326	118,050		116,413	
Departmental Administration:								:		
Construction	108	3	108	1,156		1,156	961		961	
Information Technology Systems	457	······	457	4,903		4,903	5,019		5,019	
General Operating Expenses	116		116			4,183	3,516		3,516	
Other	275		275	3,065		3,065	2,607		2,607	
Proprietary Receipts from the Public: National Service Life		. 3	-3		. 18	-18		22	-22	
Other		070			4.07.4	-4,274		=	-7,036	
Intrabudgetary Transactions	721		=0.4			-93	-22		-22	
TotalDepartment of Veterans Affairs	22,865			244,140		238,152	221,599		212,582	
Corps of Engineers:										
Construction	331		331			2,664	2,611		2,611	
Operation and Maintenance	455		455			2,624	2,450		2,450	
Flood Control and Coastal Emergencies	35		35	4 45 4		406	583		583	
Harbor Maintenance Trust Fund				1,154		1,154	1,297		1,297	

Table 5. Outlays of the U.S. Government, August 2022 and Other Periods - Continued [\$ millions]

		[\$ millio	ns]						
		This Month		Current	Fiscal Year	to Date	Prior I	Fiscal Year to	Date
Classification	Gross Outlays	Applicable Receipts	Outlays	Gross Outlays	Applicable Receipts	Outlays	Gross Outlays	Applicable Receipts	Outlays
Corps of Engineers: - Continued									
Rivers and Harbors Contributed Funds	37		37	428		428	442		44
Other	110		110	1,729		1,729	1,455		1,45
Proprietary Receipts from the Public			-33		1,300	-1,300			-1,28
Intrabudgetary Transactions	-4		-4	(**)	4 000	(**)	(**)		(**
TotalCorps of Engineers	965	33	931	9,006	1,300	7,706	8,839	1,285	7,55
Other Defense Civil Programs:									
Military Retirement:				444 400		444 400	00.400		00.40
Payment to Military Retirement Fund	 F C24		 F 604	114,463		114,463	98,106		98,10 57,78
Military Retirement Fund Retiree Health Care:	5,631		5,631	60,747		60,747	57,781		57,78
Payment to Department of Defense Medicare-Eligible Retiree Health Care Fund				7,503		7,503	6,983		6,98
Department of Defense Medicare-Eligible Retiree Health				,		,,,,,	-,		-,
Care Fund	659		659	10,416		10,416	10,469		10,46
Educational Benefits	7		7	141		141	145		14
Other	22		22	298		298	353		35
Proprietary Receipts from the Public		2	-2		39	-39		28	-28
Intrabudgetary Transactions	-4,850		-4,850	-148,124		-148,124	-120,611		-120,61
TotalOther Defense Civil Programs	1,469	2	1,466	45,444	39	45,405	53,226	28	53,19
Environmental Protection Agency:									
Science and Technology	66		66	676		676	676		67
Environmental Programs and Management	267		267	2,530		2,530	2,371		2,37
State and Tribal Assistance Grants	412		412	4,001		4,001	3,373		3,373
Payment to the Hazardous Substance Superfund				4,676		4,676	1,153		1,15
Hazardous Substance Superfund	126		126	1,267		1,267	1,246		1,246
Other	24		22	214		159	216		160
Proprietary Receipts from the Public			-94			-321			-250
Intrabudgetary Transactions	-8	^	-8	-4,632		-4,632	-1,163		-1,160
Offsetting Governmental Receipts TotalEnvironmental Protection Agency	887		-2 789	8,731		-25 8,330	7,872		-26 7,54
		30	103	0,731	401	0,330	1,012	331	1,54
Executive Office of the President:	0			0.4		0.4	F-7		-
The White House	6 10		6 10	64 99		64 99	57 98		57 98
Office of Management and Budget Unanticipated Needs	4		4	38		38	24		24
Other	24		24	213			24		214
Proprietary Receipts from the Public				2.0			214		
					(**)	213	214		
Intrabudgetary Transactions	(**)	(**)	(**)	 -1		(**) -1		(**)	(**
Intrabudgetary Transactions TotalExecutive Office of the President	(**) 44	(**)				(**)		(**)	
TotalExecutive Office of the President	(**)	(**)	(**) (**)	-1		(**) -1	(**)	(**)	(** (**
TotalExecutive Office of the President General Services Administration:	(**) 44	(**) (**)	(**) (**) 44	-1 414	(**)	(**) -1 413	(**) 393	(**)	(** (** 39 :
TotalExecutive Office of the President General Services Administration: Real Property Activities	(**) 44 -90	(**) 	(**) (**) 44 -90	-1	(**)	(**) -1 413 -898	(**)	(**)	(** (**
TotalExecutive Office of the President General Services Administration: Real Property Activities Supply and Technology Activities	(**) 44	(**) (**)	(**) (**) 44	-1 414 -898	(**)	(**) -1 413	(**) 393 -845	(**)	(** (** 39 3 -844 -462
TotalExecutive Office of the President General Services Administration: Real Property Activities	-90 5	(**) (**)	(**) (**) 44 -90 5	-1 414 -898 -228	(**)	-898 -228	(**) 393 -845 -462	(**)	(** (** 39 3
TotalExecutive Office of the President General Services Administration: Real Property Activities Supply and Technology Activities General Activities	-90 5	(**) (**)	(**) (**) 44 -90 5 -3	-1 414 -898 -228 242	(**)	(**) -1 413 -898 -228 242	(**) 393 -845 -462 234	(**) (**)	(** (** 39: -84! -462 234
TotalExecutive Office of the President General Services Administration: Real Property Activities Supply and Technology Activities General Activities Proprietary Receipts from the Public	-90 5	(**) (**) (**)	(**) (**) 44 -90 5 -3 -11	-1 414 -898 -228 242	(**)	(**) -1 413 -898 -228 242 -233	-845 -462 234	(**) (**)	-84! -46: 23 ²
TotalExecutive Office of the President General Services Administration: Real Property Activities Supply and Technology Activities General Activities Proprietary Receipts from the Public Intrabudgetary Transactions	(**) 44 -90 5 -3	(**) (**) (**)	(**) (**) 44 -90 5 -3 -11	-14 414 -898 -228 242 	(**)	-898 -228 242 -233 -14	-845 -462 234	(**) (**)	-844 -466 233 -9
TotalExecutive Office of the President General Services Administration: Real Property Activities Supply and Technology Activities General Activities Proprietary Receipts from the Public Intrabudgetary Transactions TotalGeneral Services Administration	(**) 44 -90 5 -3	(**) (**) 11 11	(**) (**) 44 -90 5 -3 -11	-14 414 -898 -228 242 	233	-898 -228 242 -233 -14	-845 -462 234	(**) (**) (**)	-849 -460 -230 -91 -1,180
TotalExecutive Office of the President General Services Administration: Real Property Activities Supply and Technology Activities General Activities Proprietary Receipts from the Public Intrabudgetary Transactions TotalGeneral Services Administration International Assistance Programs: Millennium Challenge Corporation	-90 5 -3 	(**) (**) 11 11	(**) (**) 44 -90 5 -3 -11 -1 -102	-1 414 -898 -228 242 -14 -898	233	(**) -1 413 -898 -228 242 -233 -14 -1,131	-845 -462 234 14086	(**) (**) (**)	-849 -460 -230 -91 -1,180
TotalExecutive Office of the President General Services Administration: Real Property Activities Supply and Technology Activities General Activities Proprietary Receipts from the Public Intrabudgetary Transactions TotalGeneral Services Administration International Assistance Programs: Millennium Challenge Corporation International Security Assistance:	-90 5 -3 -1 -90	(**) (**) 11 11	(**) (**) 44 -90 5 -3 -11 -1 -102	-1 414 -898 -228 242 -14 -898	233	(**) -1 413 -898 -228 242 -233 -14 -1,131	(**) 393 -845 -462 23414 -1,086	(**) 97	(** (** 39: -84! -46: 23: -9: -1,18:
TotalExecutive Office of the President General Services Administration: Real Property Activities Supply and Technology Activities General Activities Proprietary Receipts from the Public Intrabudgetary Transactions TotalGeneral Services Administration International Assistance Programs: Millennium Challenge Corporation	-90 5 -3 	(**) (**) 11 11	(**) (**) 44 -90 5 -3 -11 -1 -102	-1 414 -898 -228 242 -14 -898	233	(**) -1 413 -898 -228 242 -233 -14 -1,131	-845 -462 234 14086	(**) (**) (**) 97	-84! -462 234 -1,183 -21,482
TotalExecutive Office of the President General Services Administration: Real Property Activities Supply and Technology Activities General Activities Proprietary Receipts from the Public Intrabudgetary Transactions TotalGeneral Services Administration International Assistance Programs: Millennium Challenge Corporation International Security Assistance: Foreign Military Financing Program	-90 5 -3 -1 -90 57	(**) (**) 11 11	(**) (**) 44 -90 5 -3 -11 -1 -102 57	-14 -898 -228 242 	233	(**) -1 413 -898 -228 242 -233 -14 -1,131 632	-845 -462 234 -11,086	(**) (**) 97	-84! -462 234 -1,183 -93 -1,183 -1,185
TotalExecutive Office of the President General Services Administration: Real Property Activities Supply and Technology Activities General Activities Proprietary Receipts from the Public Intrabudgetary Transactions TotalGeneral Services Administration International Assistance Programs: Millennium Challenge Corporation International Security Assistance: Foreign Military Financing Program Economic Support Fund	(**) 44 -90 5 -31 -90 57 59 3,811	(**) (**) 11 11	(**) (**) 44 -90 5 -3 -11 -1 -102 57	-14 -898 -228 242 -14 -898 -632 6,563 15,659	233	(**) -1 413 -898 -228 242 -233 -14 -1,131 632 6,563 15,659	-845 -462 234 -11,086 629	(**) (**) 97 97	(** (** 39: -84! -46: 239: -1,18: 62: 4,926 1,554 91:
TotalExecutive Office of the President General Services Administration: Real Property Activities Supply and Technology Activities General Activities Proprietary Receipts from the Public Intrabudgetary Transactions TotalGeneral Services Administration International Assistance Programs: Millennium Challenge Corporation International Security Assistance: Foreign Military Financing Program Economic Support Fund Other	(**) 44 -90 5 -31 -90 57 59 3,811 105	(**) (**) 11 11	(**) (**) 44 -90 5 -3 -11 -1 -102 57 59 3,811 105	-1 414 -898 -228 242 -14 -898 -632 -6,563 15,659 906	233 233 111 184	(**) -1 413 -898 -228 242 -233 -14 -1,131 632 6,563 15,659 895	(**) 393 -845 -462 234144 -1,086 629 4,926 1,554 980	(**) (**) (**) 97 97 68 607	-84! -462 234 -1,183 629 4,926 1,554 912
TotalExecutive Office of the President General Services Administration: Real Property Activities Supply and Technology Activities General Activities Proprietary Receipts from the Public Intrabudgetary Transactions TotalGeneral Services Administration International Assistance Programs: Millennium Challenge Corporation International Security Assistance: Foreign Military Financing Program Economic Support Fund Other Proprietary Receipts from the Public TotalInternational Security Assistance Multilateral Assistance: Contribution to the International Development	(**) 44 -90 5 -31 -90 57 59 3,811 105	(**) (**) 11 11	(**) (**) 44 -90 5 -3 -11 -1 -102 57 59 3,811 105	-14 -898 -228 242	233 233 211 1184 195	(**) -1 413 -898 -228 242 -233 -14 -1,131 632 6,563 15,659 895 -184 22,933	-845 -462 234 -11,086 629 4,926 1,554 980	(**) 97 97 68 607 675	(** (** 39 -84 -46 23 -9 -1, -1,18 62 4,92 1,55 91 -60 6,78
TotalExecutive Office of the President General Services Administration: Real Property Activities Supply and Technology Activities General Activities Proprietary Receipts from the Public Intrabudgetary Transactions TotalGeneral Services Administration International Assistance Programs: Millennium Challenge Corporation International Security Assistance: Foreign Military Financing Program Economic Support Fund Other Proprietary Receipts from the Public TotalInternational Security Assistance Multilateral Assistance: Contribution to the International Development Association	(**) 44 -90 5 -31 -90 57 59 3,811 105 3,975	(**) (**) 11 11	(**) (**) 44 -90 5 -3 -11 -1 -102 57 59 3,811 105 3,975	-1 414 -898 -228 242 	233 233 233 111 184 195	(**) -1 413 -898 -228 242 -233 -14 -1,131 632 6,563 15,659 895 -184 22,933	(**) 393 -845 -462 234 -11,086 629 4,926 1,554 980 7,460	97 97 	(** (** 39: -84: -46: 23: -9: -1,18: 62: 4,92: 1,55: 91: -60: 6,78:
TotalExecutive Office of the President General Services Administration: Real Property Activities Supply and Technology Activities General Activities Proprietary Receipts from the Public Intrabudgetary Transactions TotalGeneral Services Administration International Assistance Programs: Millennium Challenge Corporation International Security Assistance: Foreign Military Financing Program Economic Support Fund Other Proprietary Receipts from the Public TotalInternational Security Assistance Multilateral Assistance: Contribution to the International Development Association Other	(**) 44 -90 5 -3 -1 -90 57 59 3,811 105 3,975	(**) (**) 11 11	(**) (**) 44 -90 5 -3 -11 -1 -102 57 59 3,811 105 3,975	-1 414 -898 -228 242 	233 233 233 111 184 195	(**) -1 413 -898 -228 242 -233 -14 -1,131 632 6,563 15,659 895 -184 22,933	(**) 393 -845 -462 234 -1,086 629 4,926 1,554 980 7,460 1,001 1,128	(**) (**) 97 97 68 607 675	(** (** 39: -84: -46: 23: -9: -1,18: 62: 4,92: 1,55: 91: -60: 6,78:
TotalExecutive Office of the President General Services Administration: Real Property Activities Supply and Technology Activities General Activities Proprietary Receipts from the Public Intrabudgetary Transactions TotalGeneral Services Administration International Assistance Programs: Millennium Challenge Corporation International Security Assistance: Foreign Military Financing Program Economic Support Fund Other Proprietary Receipts from the Public TotalInternational Security Assistance Multilateral Assistance: Contribution to the International Development Association Other TotalMultilateral Assistance	(**) 44 -90 5 -31 -90 57 59 3,811 105 3,975	(**) (**) 11 11	(**) (**) 44 -90 5 -3 -11 -1 -102 57 59 3,811 105 3,975	-1 414 -898 -228 242 	233 233 233 111 184 195	(**) -1 413 -898 -228 242 -233 -14 -1,131 632 6,563 15,659 895 -184 22,933	(**) 393 -845 -462 234 -11,086 629 4,926 1,554 980 7,460	(**) 97 68 607 675	(** (** 39: -84: -46: 23: -9: -1,18: 62: 4,92: 1,55: 91: -60: 6,78:
TotalExecutive Office of the President General Services Administration: Real Property Activities Supply and Technology Activities General Activities Proprietary Receipts from the Public Intrabudgetary Transactions TotalGeneral Services Administration International Assistance Programs: Millennium Challenge Corporation International Security Assistance: Foreign Military Financing Program Economic Support Fund Other Proprietary Receipts from the Public TotalInternational Security Assistance Multilateral Assistance: Contribution to the International Development Association Other TotalMultilateral Assistance Agency for International Development:	(**) 44 -90 5 -31 -90 57 59 3,811 105 3,975	(**) (**) 11 11	(**) (**) 44 -90 5 -3 -11 -1 -102 57 59 3,811 105 3,975	-1 414 -898 -228 242 	233 233 11 184 195	(**) -1 413 -898 -228 242 -233 -14 -1,131 632 -6,563 15,659 895 -184 22,933 -1,301 1,840 3,141	(**) 393 -845 -462 234 -1,086 629 4,926 1,554 980 7,460 1,001 1,128 2,129	(**) (**) 97 97 68 607 675	(** (** 39: -84: -46: 23: -9: -1,18: 62: 4,92: 1,55: 91: -60: 6,78: 1,00: 1,12: 2,12:
TotalExecutive Office of the President General Services Administration: Real Property Activities Supply and Technology Activities General Activities Proprietary Receipts from the Public Intrabudgetary Transactions TotalGeneral Services Administration International Assistance Programs: Millennium Challenge Corporation International Security Assistance: Foreign Military Financing Program Economic Support Fund Other Proprietary Receipts from the Public TotalInternational Security Assistance Multilateral Assistance: Contribution to the International Development Association Other TotalMultilateral Assistance Agency for International Development: Development Assistance Program	(**) 44 -90 5 -31 -90 57 59 3,811 105 3,975 342 342 342	(**) (**) 11 11	(**) (**) 44 -90 5 -3 -11 -1 -102 57 59 3,811 105 3,975 342 342	-1 414 -898 -228 242 	233 233 233 233 233 233	(**) -1 413 -898 -228 242 -233 -14 -1,131 632 6,563 15,659 895 -184 22,933 1,301 1,840 3,141 2,565	(**) 393 -845 -462 234 -1,086 629 4,926 1,554 980 7,460 1,001 1,128 2,129	(**) (**) 97 68 607 675	(** (** 39: -84! -46: 234 -9: -1,18: 629 4,920 1,554 912 -60: 6,789 1,00: 1,120 2,129
TotalExecutive Office of the President General Services Administration: Real Property Activities Supply and Technology Activities General Activities Proprietary Receipts from the Public Intrabudgetary Transactions TotalGeneral Services Administration International Assistance Programs: Millennium Challenge Corporation International Security Assistance: Foreign Military Financing Program Economic Support Fund Other Proprietary Receipts from the Public TotalInternational Security Assistance Multilateral Assistance: Contribution to the International Development Association Other TotalMultilateral Assistance Agency for International Development:	(**) 44 -90 5 -31 -90 57 59 3,811 105 3,975	(**) (**) 11 11	(**) (**) 44 -90 5 -3 -11 -1 -102 57 59 3,811 105 3,975	-1 414 -898 -228 242 	233 233 233 233 233 233	(**) -1 413 -898 -228 242 -233 -14 -1,131 632 -6,563 15,659 895 -184 22,933 -1,301 1,840 3,141	(**) 393 -845 -462 234 -1,086 629 4,926 1,554 980 7,460 1,001 1,128 2,129	(**) (**) (**) 97 97 68 607 675	(** (** 39: -84! -46: 234 -9: -1,18: 629 4,920 1,554 91: -60: 6,78: 1,00: 1,124 2,129

Table 5. Outlays of the U.S. Government, August 2022 and Other Periods - Continued [\$ millions]

	[\$ millions]			. .	Prior Fiscal Year to Date				
Classification	Gross	This Month Applicable		Gross	Fiscal Year Applicable				Date
Glacom value.	Outlays	Receipts	Outlays	Outlays	Receipts	Outlays	Gross Outlays	Applicable Receipts	Outlays
International Assistance Programs, Continued	I	<u> </u>							
International Assistance Programs: - Continued Operating Expenses	159)	159	1,402		1,402	1,318		1,318
Other	95		95	304		304	2,430		
Proprietary Receipts from the Public		400	-126		100	-163	2,		
Intrabudgetary Transactions	-2		-2			-3			
TotalAgency for International Development	1,251		1,125	10,293		10,130	11,518		
Overseas Private Investment Corporation:									
Overseas Private Investment Corporation Accounts	1		1	4		4	13		13
TotalOverseas Private Investment Corporation	1		1	4		4	13		13
Peace Corps	31	(**)	30	320	2	318	319	2	317
Proprietary Receipts		/**\	(**)		. (**)	(**)		. 1	
Military Sales Program:									
Foreign Military Sales Trust Fund	2,866		2,866	30,751		30,751	31,172	!	31,172
Other	20	-3	23	83	101	-18	-14	110	-124
Proprietary Receipts from the Public		. 2,918	-2,918		35,737	-35,737		32,969	-32,969
Other	51	53	-2	1,015	846	170	818	970	-152
TotalInternational Assistance Programs	8,594	3,095	5,500	69,367	37,044	32,323	54,044	36,785	17,259
National Aeronautics and Space Administration:									
Science	669)	669	6,497		6,497	6,118		6,118
Aeronautics	86	····	86	786		786	701		701
Exploration	639		639	5,851		5,851	5,781		5,78
Cross Agency Support	316		316	2,662		2,662	2,780		2,780
Space Operations	360		360	3,384		3,384	3,644		
Other	152		152	1,635		1,635	1,428		1,428
Proprietary Receipts from the Public			(**)			-1			
Intrabudgetary Transactions	-1		-1	-1		-1	-1		-1
TotalNational Aeronautics and Space Administration	2,221	(**)	2,221	20,813	1	20,812	20,451	2	20,450
National Science Foundation:						=	=		= 000
Research and Related Activities	822		822			5,896	5,269		
Education and Human Resources Other	112 50		112 50			882	817 537		817 537
Proprietary Receipts from the Public			-1		40	533 -13			
TotalNational Science Foundation	983		983	7,311		7,298	6,623		
Office of Personnel Management:		<u> </u>		7,011		1,200	0,020		0,000
Government Payment for Annuitants, Employees Health and									
Life Insurance Benefits	1,175	;	1,175	12,687		12,687	12,443		12,443
Postal Service Retiree Health Benefits Fund	350		350			3,804	3,700		0.700
Civil Service Retirement and Disability Fund	8,092		8,092	88,632		88,632	84,721		
Employees Life Insurance Fund	348		-551	3,552		-963	3,464		-1,054
Employees and Retired Employees Health Benefits Fund	5,958	5,047	911	56,579	55,337	1,242	54,210	54,383	-173
Other	-16	·	-16	299		299	345	·	345
Proprietary Receipts from the Public		. 1	-1		. 1	-1		. 55	-55
Intrabudgetary Transactions:									
Postal Service Contributions	-1		-1	-908		-908	-1,021		-1,021
Civil Service Retirement and Disability Fund:									
Other	-3		-3			-36	-35		-35
TotalOffice of Personnel Management	15,904	5,947	9,957	164,610	59,853	104,757	157,827	58,955	98,872
Small Business Administration:									
Salaries and Expenses	104		104			684	1,689		
Business Loans Program	29		29	9,886		9,885	296,150		· · · · · · · · · · · · · · · · · · ·
Disaster Loans Program	236	. ,	236	17,052		17,052		. ,	7,544
Other	55	0.5	52			7,270	42,344		
Proprietary Receipts from the Public			-25			-11,905			
Intrabudgetary Transactions TotalSmall Business Administration	-10 415		-10 387			-8 22,977	-2 347,725		
	410	, 20	301	34,303	11,320	22,311	341,123	21,110	313,33
Social Security Administration:	0.0		00	40, 400		40,400	04.700		04.700
Payments to Social Security Trust Funds Supplemental Security Income Program	5,222		5,222			48,489 55,752	34,788 55 101		34,788 55,100
Supplemental Security Income Program	5,222		5,222	55,752		55,752	55,101		55,10
Federal Old-Age and Survivors Insurance Trust Fund (Off-Budget):									
Benefit Payments	91,057		91,057	972,770		972,770	899,527		899,52
Administrative Expenses	297		297	3,872	·····	3,872	3,582		3,582
Payment to Railroad Retirement Account				5,316		5,316	4,792		4,792
TotalFederal Old-Age and Survivors Insurance Trust Fund (Off-Budget)	91,353	3	91,353	981,958		981,958	907,901		907,90
. (.,,,,,,,,,,,,,,,,,,,,,,,,,,,,,,,,,,,,,,	117,000		11.,000	,		227,00

Table 5. Outlays of the U.S. Government, August 2022 and Other Periods - Continued [\$ millions]

		[\$ millio	ns]						
		This Month		Current	Fiscal Year	to Date	Prior F	iscal Year to	Date
Classification	Gross Outlays	Applicable Receipts	Outlays	Gross Outlays	Applicable Receipts	Outlays	Gross Outlays	Applicable Receipts	Outlays
Social Security Administration: - Continued									
Federal Disability Insurance Trust Fund (Off-Budget):	44.050		44.050	100 500		400 500	100.011		100.01
Benefit Payments	11,956		11,956	130,582		130,582			129,244
Administrative Expenses Payment to Railroad Retirement Account	225		225	2,453 156		2,453 156			2,436 107
TotalFederal Disability Insurance Trust Fund	40.404		40.404						
(Off-Budget)	12,181		12,181	133,190		133,190			131,788
Other	30		30	171		171	186		186
Proprietary Receipts from the Public:		00.4	00.4		0.400	0.400		0.400	0.400
On-Budget			-234		40			00	-2,180
Off-Budget		. 2	-2		19	-19		26	-26
Intrabudgetary Transactions: Off-Budget ³	-23		-23	-48,488		-48,488	-34,787		-34,787
				· · · · · · · · · · · · · · · · · · ·					
TotalSocial Security Administration	108,787	236	108,551	1,171,072	2,202	1,168,870	1,094,976	2,206	1,092,77
Independent Agencies	•••••								
United States Agency for Global Media	101	٠,	101	744	()	744		` '	729
Bureau of Consumer Financial Protection	46		46	627				, ,	618
Corporation for National and Community Service	103	(**)	103	994					864
Corporation for Public Broadcasting				485		485	640		640
District of Columbia:									
Courts	28		28					` '	286
General and Special Payments	30	٠,	30	650					605
Equal Employment Opportunity Commission	31		30					3	358
Export-Import Bank of the United States	4	(**)	4	380	225	156	758	54	704
Federal Communications Commission:			222	= 0.40		= 0.10	= 00.4		= 00
Universal Service Fund	698		698	7,212		7,212			7,934
Other	680	4	676	6,897	38	6,859	2,447	32	2,415
Federal Deposit Insurance Corporation:									
Deposit Insurance Fund	-640		-640	-7,156		-7,156			-5,643
FSLIC Resolution Fund	(**)		-2	()			. ,	(**)	(**
TotalFederal Deposit Insurance Corporation	-640		-642						-5,643
Federal Drug Control Programs	30		30						386
Federal Housing Finance Agency	27		27	299					283
Institute of Museum and Library Services	40	, ,	40	325	()	325		` '	245
Intelligence Community Management Account	69		69	581					490
Legal Services Corporation				529		529			465
National Archives and Records Administration	30		30	375					356
National Credit Union Administration	23		-98	914		-2,117			-2,068
National Endowment for the Arts	22	` '	22						167
National Endowment for the Humanities	19		19	196	, ,	196		, ,	170
National Labor Relations Board	21	. ,	21		. ,			, ,	247
Nuclear Regulatory Commission	70	51	19	788	595	193	787	592	195
Postal Service:									
Off-Budget:	6 240	6 491	-232	02 724	02 127	597	05 206	97 0E9	2.572
Public Enterprise Funds	6,249			93,734					-2,572
Other Other				280 55					267 55
Railroad Retirement Board:						_			
Federal Windfall Subsidy	1		1 (**)	706					11
Federal Payments to the Railroad Retirement Accounts Railroad Unemployment Insurance Trust Fund:	(**)		(**)	786		786	1,137		1,137
Benefit Payments	6		6	85		85	155		155
Transfer To Administrative Funds	2		2	19		19	16		16
Other	(**)		(**)	(**)		(**)	61		61
Rail Industry Pension Fund:									
Benefit Payments	470		470	5,166		5,166	5,138		5,138
OASDI Certifications	(**)		(**)	-1		-1	-1		-1
Transfer to Administrative Funds	8		8	83		83	84		84
Other	(**)		(**)	(**)		(**)	4		4
National Railroad Retirement Investment Trust:									
Administrative Expenses	8		8	65		65	58		58
Transfers to the Railroad Retirement Trust Funds from									
the National Railroad Retirement Investment Trust	115		115	1,425		1,425	2,838		2,838

Table 5. Outlays of the U.S. Government, August 2022 and Other Periods - Continued [\$ millions]

		[\$ millio	ns]						
		This Month		Current	Fiscal Year	to Date	Prior	Fiscal Year to) Date
Classification	Gross Outlays	Applicable Receipts	Outlays	Gross Outlays	Applicable Receipts	Outlays	Gross Outlays	Applicable Receipts	Outlays
Independent Agencies - Continued Railroad Social Security Equivalent Benefit Account:									
Benefit Payments	655		655	7,227		7,227	7,009		7,009
Transfer To Administrative Funds	2		2	22					
Other Proprietary Receipts from the Public	2	074	-871	-5	4.007	-5 1,607			-6,075
Intrabudgetary Transactions:		0/1	-071		-1,007	1,007		. 0,073	-0,07
Payments from Other Funds to the Railroad Retirement Trust Funds				-5,471		-5,471	-4,900)	-4,90
Other	-116		-116	-2,211		0.044	-3,966		0.00
TotalRailroad Retirement Board	1,154		283	7,199	-1,607	8,806	7,699	6,075	1,623
Securities and Exchange Commission	183	, ,	183	1,833	, ,	1,833			,
Smithsonian Institution Tennessee Valley Authority	118 3,976	` '	118 -84	1,155 34,799				٠,	
Other	1,064			3,932					
TotalIndependent Agencies	14,177			159,347					
Undistributed Offsetting Receipts: Other Interest	(**)		(**)	-1		-1			(**
Employer Share, Employee Retirement:			()			•	()	()	
Department of Health and Human Services: Federal Hospital Insurance Trust Fund:									
Federal Employer Contributions	-396		-396	-4,066		-4,066			-3,910
Postal Service Employer Contributions	-57	•••••	-57	-570		-570	-548	3	-548
Department of State: Foreign Service Retirement and Disability Fund	-31		-31	-365		-365	-354	·	-354
Other Defense Civil Programs:	J.		<u> </u>	000					
Military Retirement Fund	-2,205		-2,205	-34,314		-34,314	-33,027		-33,027
Department of Defense Medicare-Eligible Retiree Health Care Fund				-9,609		-9,609	-8,622		-8,622
Office of Personnel Management:	2.575		0.577	44.007		44.007	20.400		20.400
Civil Service Retirement and Disability Fund Social Security Administration:	-3,577	•••••	-3,577	-41,967		-41,967	-38,422		-38,422
Federal Old-Age and Survivors Insurance Trust Fund:									
Federal Employer Contributions	-1,595		-1,595	-16,212		-16,212	-15,502	2	-15,502
Federal Disability Insurance Trust Fund:									
Federal Employer Contributions Other	-271 -4		-271 -4	-2,752 -8		-2,752 -8			-2,632 -t
TotalEmployer Share, Employee Retirement	-8,135		-8,135	-109,862		400.000			400.000
Interest Received by Trust Funds:									
Judicial Branch:									
Judicial Survivors Annuity Fund	-7		-7	-27	•	-27	-24		-24
Department of Health and Human Services:	20		20	2 022		2 022	2 444		2 44
Federal Hospital Insurance Trust Fund Federal Supplementary Medical Insurance Trust Fund	-29 -47		-29 -47	-3,032 -3,148		0 1 10			
Department of Homeland Security:				5,1.0		5,	2,00		2,00
Oil Spill Liability Trust Fund	-25			-92					
Other	-4		-4	-21		-21	-29)	-29
Department of Labor: Unemployment Trust Fund	-25		-25	-995		-995	-1,266	i	-1,266
Department of State:	20	•••••	20	000	•••••	000	1,200	,	1,200
Foreign Service Retirement and Disability Fund	(**)		(**)	-456		-456	-480)	-480
Department of Transportation:									
Airport and Airway Trust Fund Department of Veterans Affairs:	-1		-1	-169		-169	-257	······	-257
National Service Life Insurance Fund	(**)		(**)	-40		-40	-60)	-60
United States Government Life Insurance Fund	(**)		(**)	(**)		(++)			/++
Corps of Engineers	-21		-21	-64		-64			-62
Other Defense Civil Programs:									
Military Retirement Fund	-18,786		-18,786	-83,888					4,
Educational Benefits Fund Armed Forces Retirement Home	-11 (**)		-11 (**)	-51 -1					/**
Environmental Protection Agency	-50		-50	-1 -108		400			
Office of Personnel Management:				.50		.30			
Civil Service Retirement and Disability Fund	-9		-9	-22,305		-22,305	-23,187	·	-23,187
Social Security Administration:				_,					
Federal Old-Age and Survivors Insurance Trust Fund	-124 -11			-64,762 -2,642		0.040			
Federal Disability Insurance Trust Fund	-11		-11	-2,642		-2,642	-2,706		-2,706

 $\label{thm:continued} \textbf{Table 5. Outlays of the U.S. Government, August 2022 and Other Periods - Continued } \\$

		This Month		Current	Fiscal Year	to Date	Prior Fiscal Year to Date			
Classification	Gross Outlays	Applicable Receipts	Outlays	Gross Outlays	Applicable Receipts	Outlays	Gross Outlays	Applicable Receipts	Outlays	
Undistributed Offsetting Receipts: - Continued										
Independent Agencies:										
Railroad Retirement Board	1		1	-34		-34	-24		-24	
Other	-5		-5	-12		-12	-13		-13	
Other	-317		-317	-882		-882	-167		-167	
TotalInterest Received by Trust Funds	-19,471		-19,471	-182,729		-182,729	-145,383		-145,383	
Rents and Royalties on the Outer Continental Shelf Lands		1,175	-1,175		11,288	-11,288		3,841	-3,841	
Spectrum Auction Proceeds				-81,087		-81,087	-4,476		-4,476	
TotalUndistributed Offsetting Receipts	-27,607	1,175	-28,782	-373,679	11,288	-384,967	-252,881	3,841	-256,722	
Total Outlays	568,304	44,981	523,323	5,933,473	579,306	5,354,167	6,802,829	505,739	6,297,090	
Total On-Budget	460,544	38,498	422,047	4,859,164	486,150	4,373,014	5,803,559	417,755	5,385,804	
Total Off-Budget	107,759	6,483	101,276	1,074,308	93,156	981,152	999,270	87,984	911,286	
Total Surplus (+) or Deficit (-)			-219,596			-945,715			-2,710,635	
Total On-Budget			-204,498			-937,007			-2,664,284	
Total Off-Budget		-	-15,098		-	-8,708		-	-46,351	

MEMORANDUM

Receipts Offset Against Outlays (In Millions)

	Current Fiscal Year to Date	Comparable Period Prior Fiscal Year
Proprietary Receipts	338,194	263,365
Intrabudgetary Transactions	1,054,712	1,071,938
Governmental Receipts	94,521	16,206
Total Receipts Offset Against Outlays	1,487,427	1,351,508

¹ Includes \$348 million for Economic Impact Payments to individuals and families.

checks.

Note: Details may not add to totals due to rounding.

... No Transactions

(**) Less than absolute value of \$500,000

² Includes \$12.8 billion for Economic Impact Payments to individuals and families.

³ Includes FICA and SECA tax credits, non-contributory military service credits, special benefits for the aged and credit for the unnegotiated OASI benefit

Table 6. Means of Financing the Deficit or Disposition of Surplus by the U.S. Government, August 2022 and Other Periods [\$ millions]

Assets and Liabilities	(-) denote	Net Transactions es net reduction o ity or asset accou			ccount Balances urrent Fiscal Yea		
Directly Related to Budget Off-Budget Activity	This Month	Fiscal Yea		Beginn	ing of	Close of	
	This Worth	This Year	Prior Year	This Year	This Month	This Month	
Liability Accounts:							
Borrowing from the Public:							
Treasury Securities, Issued Under General Financing Authorities:							
Debt Held by the Public	314,972	1,984,651	1,235,591	22,282,899	23,952,578	24,267,550	
Intragovernmental Holdings	25,995	522,506	246,335	6,146,018	6,642,529	6,668,524	
Total Treasury Securities Outstanding	340,967	2,507,157	1,481,926	28,428,919	30,595,109	30,936,075	
Plus Premium on Treasury Securities	-600	1,896	17,505	64,875	67,372	66,772	
Less Discount on Treasury Securities	7,533	40,148	18,382	128,837	161,452	168,985	
Total Treasury Securities Net of Premium and Discount	332,833	2,468,905	1,481,049	28,364,956	30,501,028	30,833,861	
Agency Securities, Issued Under Special Financing Authorities (See Schedule B; for Other Agency Borrowing, See Schedule C)	-77	240	-575	19,502	19,819	19,741	
Total Federal Securities	332,756	2,469,144	1,480,474	28,384,458	30,520,847	30,853,602	
Deduct:							
Federal Securities Held as Investments of Government Accounts (See Schedule D)	25,850	523,817	242,473	6,123,040	6.621.007	6,646,856	
Less Discount on Federal Securities Held as Investments of Government Accounts	1,375	2,177	1	25,601	26,403	27,778	
Net Federal Securities Held as Investments of Government	1,070	2,117		20,001	20,400	21,110	
Accounts	24,475	521,640	242,472	6,097,438	6,594,604	6,619,078	
Total Borrowing from the Public	308,281	1,947,505	1,238,003	22,287,019	23,926,243	24,234,524	
Accrued Interest Payable to the Public	-39,368	-6,552	-16,045	69,214	102,030	62,663	
Allocations of Special Drawing Rights	-2,557	-12,351	113,884	161,825	152,031	149,474	
Uninvested Balances, Deposit Funds	-14	-214,585	337,870	263,989	49,418	49,405	
Miscellaneous Liability Accounts (Includes Checks Outstanding Etc.)	1,299	1,289	7,366	29,882	29,871	31,171	
Total Liability Accounts	267,642	1,715,306	1,681,077	22,811,930	24,259,594	24,527,236	
Asset Accounts (Deduct)		<u> </u>	<u>:</u>		<u> </u>		
Cash and Monetary Assets:							
U.S. Treasury Operating Cash:							
Federal Reserve Account 1	50,638	454,751	-1,425,695	215,160	619,273	669,911	
Balance	50,638	454,751	-1,425,695	215,160	619,273	669,911	
Special Drawing Rights:				i i	-		
Total Holdings	-2,585	-8,311	113,931	163,874	158,147	155,563	
SDR Certificates Issued to Federal Reserve Banks				-5,200	-5,200	-5,200	
Balance	-2,585	-8,311	113,931	158,674	152,947	150,363	
Reserve Position on the U.S. Quota in the IMF:				:			
U.S. Subscription to International Monetary Fund:							
Direct Quota Payments				111,629	111,629	111,629	
Maintenance of Value Adjustments	-1,847	-8,924	1,384	5,299	-1,778	-3,625	
Letter of Credit Issued to IMF	68	6,967	-2,922	-85,286	-78,387	-78,319	
Dollar Deposits with the IMF	27	44	-40	-375	-358	-331	
Receivable/Payable (-) for Interim Maintenance of Value							
Adjustments	1,303	-4,492	3,256	1,476	-4,320	-3,017	
Balance	-449	-6,405	1,679	32,743	26,786	26,337	
Loans to International Monetary Fund		-12	-831	933	921	921	
Other Cash and Monetary Assets	-1,048	-356	161	26,272	26,964	25,916	
Total Cash and Monetary Assets	46,557	439,666	-1,310,755	433,782	826,891	873,448	
Non-Federal Securities of the National Railroad Retirement Investment Trust	781	-2,892	2,938	28,087	24,413	25,195	
Net Activity, Guaranteed Loan Financing (See Schedule E)	5,193	203,178	262,190	-159,747	38,239	43,431	
Net Activity, Direct Loan Financing (See Schedule E)	-4,986	121,275	15,261	1,595,002	1,721,263	1,716,277	
Miscellaneous Asset Accounts	501	8,519	1,118	-590	7,428	7,929	
Total Asset Accounts	48,046	769,747	-1,029,248	1,896,533	2,618,234	2,666,280	
Excess of Liabilities (+) or Assets (-)	219,596	945,559	2,710,326	20,915,397	21,641,360	21,860,956	
Transactions Not Applied to Current Year's Surplus or Deficit (See Schedule A for Details)		156	310		156	156	
Total Budget and Off-Budget Federal Entities (Financing of Deficit (+) or Disposition of Surplus (-))	219,596	945,715	2,710,636	20,915,397	21,641,516	21,861,112	
	-,	,	, -,	,,	,- ,	, ,	

¹ Major sources of information used to determine Treasury's operating cash balance include Federal Reserve Banks, Treasury Regional Finance Centers, Internal Revenue Service Centers, various electronic systems, and information on the Public Debt. Information is presented on a modified cash basis. Deposits are

reflected as received and withdrawals are reflected as processed.

Note: Details may not add to totals due to rounding.

^{...} No Transactions

Table 6. Schedule A-Analysis of Change in Excess of Liabilities of the U.S. Government, August 2022 and Other Periods [\$ millions]

		Final Van	nto Doto
Classification	This Month	Fiscal Yea	r to Date
olassinoalon	s monul	This Year	Prior Year
Excess of Liabilities Beginning of Period:			
Based on Composition of Unified Budget in Preceding Period	21,641,360	20,915,397	18,057,271
Adjustments During Current Fiscal Year for Changes in Composition of Unified Budget:			
Revisions by Federal Agencies to the Prior Budget Results	(**)		82,619
Excess of Liabilities Beginning of Period (Current Basis)	21,641,360	20,915,397	18,139,890
Budget Surplus (-) or Deficit:			
Based on Composition of Unified Budget in Prior Fiscal Year	219,596	945,715	2,710,636
Total Surplus (-) or Deficit (Table 2)	219,596	945,715	2,710,636
Total-On-Budget (Table 2)	204,498	937,007	2,664,284
Total-Off-Budget (Table 2)	15,098	8,708	46,351
Transactions Not Applied to Current Year's Surplus or Deficit:			
Premium/Discount on Buyback of U.S. Treasury Securities		-4	(**)
Other		-152	-310
Total-Transactions Not Applied to Current Year's Surplus or Deficit		-156	-310
Excess of Liabilities Close of Period	21,860,956	21,860,956	20,850,215

Note: Details may not add to totals due to rounding.

(**) Less than absolute value of \$500,000

Table 6. Schedule B-Securities Issued by Federal Agencies Under Special Financing Authorities, August 2022 and Other Periods [\$ millions]

Classification	(-) de	Net Transactions notes net reducti liability accounts	on of	Account Balances Current Fiscal Year			
CidSSIIICation	This Month	Fiscal Ye	ar to Date	Begini	ning of	Close of	
	THIS WICHTH	This Year	Prior Year	This Year	This Month	This Month	

Agency Securities, Issued Under Special Financing Authorities:

igency cocumines, icened cines operain i manering i tumorimos.						
Obligations Guaranteed by the United States, Issued By:						
Department of Housing and Urban Development:						
Federal Housing Administration				19	19	19
Obligations Not Guaranteed by the United States, Issued By:						
Legislative Branch:						
Architect of the Capitol	-8	-14	-13	45	39	31
Independent Agencies:						
Federal Communications Commission				(**)	(**)	(**)
National Archives and Records Administration				(**)	(**)	(**)
Tennessee Valley Authority	-69	254	-562	19,438	19,761	19,692
Total Agency Securities	-77	240	-575	19,502	19,819	19,741

Note: Details may not add to totals due to rounding.

 $(\ensuremath{^{\star\star}}\xspace)$ Less than absolute value of \$500,000

... No Transactions

^{...} No Transactions

Table 6. Schedule C (Memorandum)-Federal Agency Borrowing Financed Through the Issue of Treasury Securities, August 2022 and Other Periods

	[\$ millio		1	Account Balances				
Classification		Transactions	r to Doto	С	urrent Fiscal Year			
Gussinouton	This Month	Fiscal Yea This Year	Prior Year	Beginn This Year	This Month	Close of This Month		
Borrowing from the US Treasury:	·				·			
Department of Agriculture:								
Farm Service Agency:								
Commodity Credit Corporation	-215	-233	-17,018	13,594	13,576	13,360		
Agricultural Credit Insurance Fund	955	852	1,816	16,538	16,435	17,390		
Farm Storage Facility Loans		122	266	1,460	1,582	1,58		
Apple Loans Fund	(**)	(**)		(**)	(**)			
Emergency Boll Weevil Loan Fund		(**)	-3	(**)	(**)	(**		
Rural Housing Service:				()	()			
Rural Housing Insurance	308	151	-1,026	17,957	17,800	18,10		
Rural Community Facility Loans Fund	241	513	699	11,796	12,067	12,308		
Multifamily Housing Revitalization Loan Account		-533	-17	533				
Rural Business - Cooperative Service:								
Rural Business and Industry Loans	8	-18	24	88	62	70		
Rural Development Loan Fund	6	-18	-10	291	266	27:		
Rural Economic Development Loan Fund	17	-14	13	231	199	21		
Renewable Energy Guaranteed Loan Account	1	1	(**)	1	1	:		
Rural Microenterprise Investment Loans	1	-2	-2	42	40	4		
Biorefinery Assistance Loan Account		-5	(**)	5				
Rural Utilities Service:								
Rural Water and Waste Disposal Fund	305	264	508	14,510	14,469	14,774		
Rural Electrification and Telecommunications Fund	517	421	-579	6,100	6,004	6,52		
Rural Telephone Bank		-13	-16	72	60	60		
Distance Learning and Telemedicine Program	2	25	-127	514	536	538		
Foreign Agricultural Service	-51	-51	-46	317	317	266		
Department of Commerce:								
National Oceanic and Atmospheric Administration:								
Fisheries Finance	1	66	92	387	452	450		
Department of DefenseMilitary Programs:								
Family Housing Improvement Loans	-2	19	-36	1,600	1,622	1,620		
Department of Education:								
College Housing and Academic Facilities Loans		-4	(**)	9	5			
Historically Black College and University Capital Financing			, ,					
Fund		289	207	257	545	54		
Federal Direct Student Loans	316	78,293	77,270	1,155,827	1,233,804	1,234,120		
Teach Grant Loans	-8	-41	-76	637	604	596		
Temporary Student Loan Purchase Authority		-1,123	-1,726	29,914	28,792	28,792		
Federal Family Education Loans	28	169	36	34,737	34,878	34,900		
Department of Energy:								
Bonneville Power Administration Fund	14	143	218	5,629	5,758	5,77		
Western Area Power Administration - Recovery Act				76	76	70		
Advanced Technology Vehicles Manufacturing Loans		-582	289	582				
Title 17 Innovative Technology Loans	-3	110	126	681	794	79 ⁻		
Department of Health and Human Services:								
Consumer Operated and Oriented Plan				369	369	369		
Consumer Operated and Oriented Plan Program Contingency Fund				100	100	100		
Department of Homeland Security:								
National Flood Insurance Fund				20,525	20,525	20,52		
Disaster Assistance Loan Fund	-13	-8	30	93	98	85		
Department of Housing and Urban Development:								
Public and Indian Housing Programs:								
Low-Rent Public Housing - Loans and Other Expenses		(**)	-18	(**)	1			
Native Hawaiian Housing Loans		2	-1	(**)	3	;		
Housing Programs:								
Emergency Homeowners' Relief Fund			2	2	2	2		
Federal Housing Administration		31,878	18,228	66,271	98,149	98,149		
Home Ownership Preservation Equity Fund	1	1		6	6	, (
		-1		10	9	9		
Green Retrofit Program for Multifamily Housing-Recovery Act		-1		10				
· · · · · · · · · · · · · · · · · · ·		-1		10				
Green Retrofit Program for Multifamily Housing-Recovery Act	-1	-1	-1	1	1	(**		

Table 6. Schedule C (Memorandum)-Federal Agency Borrowing Financed Through the Issue of Treasury Securities, August 2022 and Other Periods - Continued

	[\$ millio	ns]				
		Transactions		Cu	count Balances rrent Fiscal Year	
Classification	This Manth	Fiscal Year t	to Date	Beginnir	ng of	Close of
	This Month	This Year	Prior Year	This Year	This Month	This Month
Borrowing from the US Treasury: - Continued						
Assistance to American Samoa Loan Fund		(**)	(**)	7	7	
Department of Labor:						
Black Lung Disability Trust Fund			-110	4,621	4,621	4,62
Department of State:						
Repatriation Loans	1	2	2	4	6	
Department of Transportation:						
Federal Highway Administration:		0.004		10.001	45.000	15.00
Transportation Infrastructure Finance and Innovation Fund	25	2,021	1,004	13,904	15,899	15,92
Federal Railroad Administration:		202	/**\	740	1 122	1 12
Railroad Rehabilitation and Improvement Loan Fund Other		383	(**)	749 (**)	1,132 (**)	1,13 (*)
Maritime Administration:				()	()	(
Maritime Guaranteed Loan (Title XI) Fund				101	101	10
Department of the Treasury:				101	101	10
Departmental Offices:						
Community Development Financial Institutions Fund	-3	-1	-5	100	102	9
Temporary Credit and Liquidity Program	-320	-233	-1,026	1,331	1,417	1,09
Troubled Asset Relief Program		-13	-5	17	4	.,
Small Business Lending Financing Fund	-3	-1	-12	34	37	3
ESF - Economic Stabilization Program		-1,361	-62,962	23,998	22,637	22,63
Federal Financing Bank Revolving Fund	444	2,975	-749	70,500	73,031	73,47
Department of Veterans Affairs:						
Veterans Housing Benefit Program Fund		96	548	471	567	56
Native American Veteran Housing Fund		4	10	87	91	9
Vocational Rehabilitation Loan Fund		(**)	2	1	1	
Corps of Engineers:						
Washington Aqueduct			(**)			
Environmental Protection Agency:						
Water Infrastructure Finance and Innovation Loan Program	87	873	477	747	1,532	1,61
International Assistance Programs:						
International Security Assistance:	004	201	1.10	4.040	1.010	22
Foreign Military Loan Program	-631	-631	-143	1,613 39	1,613 39	98
Military Debt Reduction United States International Development Finance Corporation	-1,344	1,211	39 2,073	7,724	10,279	3 8,93
Small Business Administration:	-1,544	1,211	2,073	1,124	10,279	0,93
Business Loan Fund		32	9	2,457	2,489	2,48
Disaster Loan Fund		106,451	87,887	260,198	366,649	366,64
Independent Agencies:		,	,		223,213	
Export-Import Bank of the United States	-1,284	-1,220	-957	14,531	14,596	13,31
Presidio Trust				62	62	. 6
Railroad Retirement Board:						
Social Security Equivalent Benefit Account	362	-600	-239	4,567	3,605	3,96
Smithsonian Institution:						
John F. Kennedy Center Parking Facilities				20	20	2
Other:						
Borrowing from the US Treasury - Other		(**)	(**)	(**)	1	
Total Borrowing from the US Treasury	-237	220,658	104,963	1,809,674	2,030,569	2,030,33
Borrowing from the Federal Financing Bank:						
Department of Agriculture:						
Rural Utilities Service:						
Rural Electrification and Telecommunications Fund	435	3,186	2,339	48,742	51,492	51,92
Department of Education:						
Historically Black College and University Capital Financing						
Fund	18	96	-1,345	160	239	25
Department of Energy:						
•			-443	437		
Advanced Technology Vehicles Manufacturing Loans		-437				
Advanced Technology Vehicles Manufacturing Loans Title 17 Innovative Technology Loans	-66	-43 <i>7</i> 48	758	15,175	15,289	
Advanced Technology Vehicles Manufacturing Loans Title 17 Innovative Technology Loans Department of Health and Human Services:				15,175	15,289	15,22
Advanced Technology Vehicles Manufacturing Loans Title 17 Innovative Technology Loans						15,22

Table 6. Schedule C (Memorandum)-Federal Agency Borrowing Financed Through the Issue of Treasury Securities, August 2022 and Other Periods - Continued

		Transactions		Account Balances Current Fiscal Year			
Classification		Fiscal Yea	r to Date	Beginn	Close of		
	This Month	This Year	Prior Year	This Year	This Month	This Month	
Borrowing from the Federal Financing Bank: - Continued							
Federal Housing Administration	12	70	254	2,630	2,689	2,701	
Department of Transportation:							
Maritime Administration:							
Maritime Guaranteed Loan (Title XI) FFB Financing Account	51	41	-11	312	301	352	
Department of the Treasury:							
Departmental Offices:							
Community Development Financial Institutions Fund	-6	15	60	1,208	1,229	1,223	
Department of Veterans Affairs:							
Guaranteed Transitional Housing Loans for Homeless Veterans		(**)	(**)	4	4	4	
Independent Agencies:							
Postal Service		-1,000	-3,000	11,000	10,000	10,000	
Total Borrowing from the Federal Financing Bank	444	2,020	-1,388	79,667	81,243	81,687	

Note: Details may not add to totals due to rounding.

Note: This table includes lending by the Federal Financing Bank accomplished by the purchase of agency financial assets, by the acquisition of agency debt securities, and by direct loans on behalf of an agency. The Federal Financing Bank borrows from Treasury and issues its own securities and in turn may loan

these funds to agencies in lieu of agencies borrowing directly through Treasury or issuing their own securities.

... No Transactions

^(**) Less than absolute value of \$500,000

Table 6. Schedule D-Investments of Federal Government Accounts in Federal Securities, August 2022 and Other Periods [\$ millions]

	[\$ mill	ionsj				
Classification	Net	Purchases or Sale		ies Held as Invest urrent Fiscal Year		
- Sudosinounen	This Month	Fiscal Year	ar to Date Prior Year	Beginn This Year	ing of This Month	Close of This Month
[Tills Teal	Tilor real	Tills Teal	THIS MICHTE	THIS WICHTH
Federal Funds: Department of Agriculture	-15	(**)	12	250	266	250
Department of Agriculture Department of Commerce	-10	2	2		200	250
Department of DefenseMilitary Programs:	******					•
Defense Cooperation Account			(**)	8	8	8
Department of Energy	640	3,367	647	55,662	58,389	59,029
Department of Health and Human Services		17,931	15,979		17,931	17,93°
Department of Homeland Security		1,131	-166	1,342	2,472	2,472
Department of Housing and Urban Development:						
Housing Programs:	21,507	25 112	25 262	04 122	07 720	119,24
Federal Housing Administration Fund Government National Mortgage Association:	21,507	25,113	25,263	94,132	97,738	119,24
Guarantees of Mortgage-Backed Securities	36	3,662	2,326	14,294	17,919	17,956
Department of the Interior	35	14,482	2,501	12,806	27,253	27,288
Department of Justice	(**)	1	(**)	168	168	168
Department of Labor	-99	2,628	3,094	50,341	53,068	52,970
Department of State:						
Foreign Service Retirement and Disability Fund	1	289	11	44	333	334
Other		(**)	(**)	12	12	12
Department of Transportation		157	-7	2,249	2,406	2,406
Department of the Treasury	-109	-4,135	12,275	24,742	20,716	20,607
Department of Veterans Affairs: Veterans Reopened Insurance Fund	-1	-9	-15	49	41	40
Servicemen'S Group Life Insurance Fund	125	565	1,261	2,523	2,964	3,089
Other Defense Civil Programs:	120	000	1,201	2,020	2,001	0,000
Uniformed Services Retiree Health Care Fund	4,115	32,884	20,353	289,738	318,507	322,622
International Assistance Programs	95	327	90	6,128	6,361	6,456
Office of Personnel Management:						
Postal Service Contributions	-349	-2,896	-2,940	38,849	36,301	35,952
Independent Agencies:						
Federal Deposit Insurance Corporation:		=	- 4-0	445.505	400.000	400 4
Deposit Insurance Fund	875	7,650 5	5,459	115,527	122,302	123,177
FSLIC Resolution Fund Federal Housing Finance Agency	2 -25	16	(**)	882 130	885 171	887 146
National Credit Union Administration	153	2,316	1,995	19,804	21,968	22,120
Postal Service	345	-1,908	9,290	24,655	22,402	22,747
Other		,	.,	,	, -	,
Treasury Securities	-10	-202	-498	11,120	10,928	10,918
Other	-18	-278	-1,692	2,135	1,875	1,857
Total Treasury Securities	27,303	103,098	95,293	767,591	843,386	870,690
Total Federal Funds	27,303	103,098	95,293	767,591	843,386	870,690
Trust Funds:				:		
Legislative Branch:						
Library of Congress	(**)	7	10	36		43
United States Tax Court	(**)	(**)	(**)	13		13
Other	(**)	2	4	35	37	37
Judicial Branch:	11	107	477	1.610	1.010	1.00
Judicial Retirement Funds Department of Agriculture	-11	197	177	1,610	1,818	1,807
Department of Agriculture Department of Commerce		26	4,493	12,159	12,185	12,185
Department of DefenseMilitary Programs:		20	4,400	12,100	12,100	12,100
Voluntary Separation Incentive Fund	-3	-5	-4	62	60	57
Other	17	-165	-245	1,807	1,625	1,642
Department of Health and Human Services:						
Federal Supplementary Medical Insurance Trust Fund	4,945	27,955	86,021	170,677	193,687	198,632
Other	-359	45,588	-5,891	140,251	186,199	185,839
Department of Homeland Security	96	911	563	10,059	10,874	10,97
Department of the Interior	-56	568	6	96	719	664
Department of Labor:	4.000	00.004	0.000	F0.405	70.745	75.54
Unemployment Trust Fund Other	-1,226 9	22,384 17	9,668	53,135 46	76,745 54	75,519 63
Department of State:		17	-0	40	34	63
Foreign Service Retirement and Disability Fund	-55	47	97	20,347	20,449	20,394
5	33	•••		,		

Table 6. Schedule D-Investments of Federal Government Accounts in Federal Securities, August 2022 and Other Periods - Continued [\$ millions]

	[\$ millio	onsj	Т			
Classification	Net P	urchases or Sales	s (-)		es Held as Invest urrent Fiscal Year	
	This Mandh	Fiscal Yea	r to Date	Beginn	ing of	Close of
	This Month	This Year	Prior Year	This Year	This Month	This Month
Trust Funds: - Continued						
Other	-4	-3	(**)	46	47	43
Department of Transportation:						
Airport and Airway Trust Fund	3,030	-5,170	9,761	15,902	7,701	10,731
Highway Trust Fund	-3,553	119,027	1,590	12,043	134,624	131,071
Department of the Treasury	-76	-135	-184	3,995	3,935	3,860
Department of Veterans Affairs:						
General Post Fund, National Homes	-15	27	-22	90	131	116
National Service Life Insurance	-29	-348	-427	1,476	1,157	1,128
United States Government Life Insurance Fund	(**)	(**)	(**)	2	1	1
Veterans Special Life Insurance Fund	-13	-128	-138	1,064	948	936
Corps of Engineers	256	695	203	9,451	9,890	10,146
Other Defense Civil Programs:						
Military Retirement Fund	15,317	171,428	114,626	1,032,000	1,188,110	1,203,428
Other	5	-33	-43	1,104	1,065	1,070
Environmental Protection Agency	478	4,434	382	6,085	10,041	10,519
National Aeronautics and Space Administration		(**)	(**)	15	16	16
Office of Personnel Management:		. ,				
Civil Service Retirement and Disability Fund						
Treasury Securities	-4,017	41,736	-28.161	925,846	971,599	967,582
Employees Life Insurance Fund	315	770	1,058	50,151	50,606	50,921
Employees and Retired Employees Health Benefits Fund	-1,023	-1,327	141	27,978	27,674	26,651
Social Security Administration:	,	,-		,	,-	-,
Federal Old-Age and Survivors Insurance Trust Fund	-15,966	-22,660	-48,120	2,755,785	2,749,091	2,733,124
Federal Disability Insurance Trust Fund	617	15,040	-142	98,032	112,456	113,072
Independent Agencies:		-,-		,	,	-,-
Harry S Truman Scholarship Foundation		-8	-14	20	12	12
Japan-United States Friendship Commission			1	36	36	36
Railroad Retirement Board						
Treasury Securities	-188	-389	824	2,589	2,388	2,200
Agency Securities		(**)		1	1	1
Other		()				
Treasury Securities	55	233	951	1,399	1,576	1,631
Total Treasury Securities	-1,454	420,718	147,179	5,355,447	5,777,619	5,776,166
Total Agency Securities		(**)		1	1	1,5,100
Total Trust Funds	-1,454	420,718	147,179	5,355,448	5,777,620	5,776,167
Grand Total	25,850	523,817	242,473	6,123,040	6,621,007	6,646,856
Grand Foldi	23,000	J23,01 <i>1</i>	242,413	0,123,040	0,021,007	0,040,000

Note: Details may not add to totals due to rounding.

Note: Investments are in Treasury securities unless otherwise noted.

^{...} No Transactions

^(**) Less than absolute value of \$500,000

Table 6. Schedule E-Net Activity, Guaranteed and Direct Loan Financing, August 2022 and Other Periods [\$ millions]

Classification		Net Transactions enotes net reducti asset accounts		Account Balances Current Fiscal Year			
	T1 1: 84 : 41	Fiscal Ye	ear to Date	Begin	Close of		
	This Month	This Year	Prior Year	This Year	This Month	This Month	

Consented Lagranian Astroitor						
Guaranteed Loan Financing Activity: Department of Agriculture:						
Office of the Secretary:						
Food Supply Chain and Agriculture Pandemic Response	-1	-1				-1
Farm Service Agency:		'	•••••			
Commodity Credit Corporation Export Fund	-1	-19	-22	147	129	128
Agricultural Credit Insurance Fund	1	-13	57	-148	-162	-161
Natural Resources Conservation Service:	•		<u> </u>		.02	
Agricultural Resource Conservation Demonstration Program				(**)	(**)	(**
Rural Housing Service:				()	()	
Rural Community Facility Loans	(**)	4	2	-18	-14	-14
Rural Housing Insurance Fund	1	-65	-268	220	154	155
Rural Business - Cooperative Service:						
Rural Business and Industry Loans	14	-39	-82	-134	-187	-173
Renewable Energy Guaranteed Loan Account	-3	8	-11	-27	-16	-19
Biorefinery Assistance Loan Account		7	-37	-76	-69	-69
Rural Utilities Service:						
Rural Water and Waste Disposal Fund	(**)	(**)	(**)	-25	-25	-25
Department of Commerce:						
General Administration:						
Emergency Oil, Gas, and Steel Account				5	5	5
Department of DefenseMilitary Programs		(**)		-45	-45	-45
Department of Education:		()				
Office of Student Financial Assistance:						
Federal Family Education Loans	-192	-14,131	-2,924	15,256	1,318	1,126
Department of Energy:		,	_,	10,200	.,	.,
Title 17 Innovative Technology Loans		23	67	-121	-98	-98
Department of Health and Human Services:						
Health Resources and Services Administration:						
Health Center Loans	(**)	(**)	-1	-1	-2	-2
Health Education Assitance Loans				-70	-70	-70
Department of Housing and Urban Development:						
Public and Indian Housing Programs:						
Indian Housing Loans	-1	54	-15	-141	-86	-87
Native Hawaiian Housing Loans	(**)	1	2	-1	1	(**)
Community Planning and Development:						, ,
Community Development Loans	(**)	3	-1	-7	-4	-4
Housing Programs:						
FHA-Mutual Mortgage Insurance Loans	-64	21,214	18,422	49,346	70,624	70,560
FHA-General and Special Risk Fund	-83	2,531	1,802	4,354	6,968	6,885
Home Ownership Preservation Entity Fund	1	(**)	(**)	1	1	2
Government National Mortgage Association:						
Guarantees of Mortgage-Backed Securities	-154	-635	-1,636	5,955	5,474	5,319
Department of the Interior:						
Bureau of Indian Affairs and Bureau of Indian Education	23	15	10	-78	-86	-63
Department of Transportation:						
Office of the Secretary:						
Minority Business Resource Center Fund				(**)	(**)	(**)
Federal Highway Administration:				. ,	. ,	. ,
Transportation Infrastructure Finance and Innovation Fund				(**)	(**)	(**)
Maritime Administration:				. ,		, ,
Maritime Guaranteed Loan (Title XI) Fund	(**)	-39	(**)	-51	-90	-90
Department of the Treasury:	. ,		. ,			
Departmental Offices:						
Air Transportation Stabilization Fund				(**)	(**)	(**)
Troubled Assets Insurance Financing Fund				(**)	(**)	(**)
Troubled Asset Relief Program	(**)	1	1	-1	(**)	(**)
Department of Veterans Affairs:	. ,				, ,	. ,
Veterans Benefits Administration:						
Veterans Housing Benefit Program Fund	-52	-3,110	149	-8,214	-11,272	-11,324
		-,		-,,	,=, =	,02

Table 6. Schedule E-Net Activity, Guaranteed and Direct Loan Financing, August 2022 and Other Periods - Continued [\$ millions]

Classification		Net Transactions enotes net reductions asset accounts		Account Balances Current Fiscal Year			
		Fiscal Year to Date		ear to Date Beginning of		Close of	
	This Month	This Year	Prior Year	This Year	This Month	This Month	

Guaranteed Loan Financing Activity: - Continued						
International Assistance Programs:						
Agency for International Development:						
Ukraine Export Credit Insurance Fund				-267	-267	-26
Loan Guarantees to Israel				-1,034	-1,034	-1,03
Urban and Environmental Credit Guaranteed Loans				-38	-38	-3
Microenterprise and Small Enterprise Development				(**)	(**)	(*)
Development Credit Authority Loan Fund				-99	-99	-9
Tunisia Loan Fund				-1,074	-1,074	-1,07
Overseas Private Investment Corporation				278	278	27
United States International Development Finance Corporation	2	246	-24	-7	237	23
Microenterprise and Small Enterprise Development				(**)	(**)	(*
Urban and Environmental Credit	(**)	7	7	10	17	1
Small Business Administration:						
Business Loan Fund	-234	170,779	246,001	-224,092	-53,080	-53,31
Independent Agencies:						
Export-Import Bank of the United States	-27	-2,212	241	-44	-2,230	-2,25
Net Activity, Guaranteed Loan Financing	-770	174,629	261,739	-160,243	15,156	14,38
Direct Loan Financing Activity:						
Department of Agriculture:						
Farm Service Agency:						
Agricultural Credit Insurance Fund	119	588	605	13,938	14,408	14,52
Farm Storage Facility Loans	-4	139	143	1,032	1,176	1,17
Apple Loans Fund	(**)	(**)		(**)	(**)	(*:
Emergency Boll Weevil Loan Fund	(**)	(**)	-2	(**)	(**)	(*:
Rural Housing Service:						
Rural Community Facility Loans Fund	-33	3	384	10,970	11,006	10,97
Rural Housing Insurance Fund	-45	-941	-849	15,370	14,474	14,43
Multifamily Housing Revitalization Loan Account			8	524	524	52
Rural Business - Cooperative Service:						
Rural Business and Industry Loan Fund	1	1	-1	-1	-1	(**
Rural Development Loan Fund	-2	-22	-25	260	239	23
Rural Economic Development Loan Fund	1	-21	-3	184	163	16
Rural Microenterprise Investment Loans	(**)	-3	-2	39	36	3
Rural Utilities Service:						
Rural Water and Waste Disposal Loans	-23	-384	-685	12,788	12,426	12,40
Rural Electrification and Telecommunications Fund	431	3,561	2,232	50,771	53,900	54,33
Rural Telephone Bank	(**)	-8	-13	62	54	5
Distance Learning and Telemedicine Program	6	-12	-58	478	459	46
Rural Development Insurance Fund				1,065	1,065	1,06
Foreign Agricultural Service:						
P.L. 480 Direct Loan Fund	-4	-61	-59	290	233	22
International Debt Reduction		-7	-6	-84	-90	-9
Department of Commerce:						
National Oceanic and Atmospheric Administration:						
Fisheries Finance	-2	-5	-35	359	356	35
Department of DefenseMilitary Programs	-31	-80	-125	1,597	1,548	1,51
Department of Education:						
Office of Postsecondary Education:						
College Housing and Academic Facilities Loans	2	2	-2	2	2	
Historically Black College and University Capital Financing						
Fund	23	101	-1,325	130	208	23
Office of Student Financial Assistance:						
Federal Direct Student Loans	-7,184	12,164	17,453	1,119,566	1,138,914	1,131,73
Teach Grant Loans	-16	-64	-99	596	548	53
Temporary Student Loan Purchase Authority	-318	-3,674	-3,924	43,452	40,095	39,77
Department of Energy:						
Advanced Technology Vehicles Manufacturing Loans		-1,109	-134	1,005	-104	-10
Title 17 Innovative Technology Loans	-66	386	899	15,015	15,467	15,40
Department of Health and Human Services:					, -	-,
Consumer Operated and Oriented Plan	-1	-6	-69	61	56	5

Table 6. Schedule E-Net Activity, Guaranteed and Direct Loan Financing, August 2022 and Other Periods - Continued [\$ millions]

Classification		Net Transactions notes net reductio asset accounts	n of		ccount Balances urrent Fiscal Year	
		Fiscal Yea	r to Date	Beginn	ing of	Close of
	This Month	This Year	Prior Year	This Year	This Month	This Month
Direct Loan Financing Activity: - Continued					40	
Consumer Operated and Oriented Plan Program Contingency Fund	-2	-6	-5	49	46	4
Department of Homeland Security:				=-		_
Disaster Assistance Loan Fund	-109	-131	22	56	34	-7
Department of Housing and Urban Development:						
Housing Programs:	/**\	2	2	4	/**\	/*:
Emergency Homeowners' Relief Fund	(**)	-2	3	1	(**)	(**
FHA-Mutual Mortgage Insurance Loans		241	104	2,526	(**)	(**
FHA-General and Special Risk Fund	(**)	-3	-3	2,526	2,753 7	2,76
Green Retrofit Program for Multifamily Housing Fund Department of the Interior:	()	-3	-3	10	,	
Bureau of Reclamation		-3	-3	28	25	2
Bureau of Indian Affairs and Bureau of Indian Education	-1	-3 -1	-3 -1	1	1	(*)
Assistance to American Samoa Loan Fund		-1	-1	7	6	(
Department of State:		-1	-1	,	Ü	
Administration of Foreign Affairs:						
Repatriation Loans	-1	-2	-4	-1	-3	-
Department of Transportation:	-1	-2	-4	-1	-3	-
Federal Highway Administration:						
Transportation Infrastructure Finance and Innovation Fund	-5	-2,170	-2,113	12,385	10,219	10,21
Tiger Tifia Loan Fund		-2,170	-2,113	62	10,219	10,21
Federal Railroad Administration:		-3	-2	02	39	3
Railroad Rehabilitation and Improvement Loan Fund		-38	-771	541	502	50
Maritime Administration:		-30	-//1	341	302	30
	49	37	-11	300	289	33
Maritime Guaranteed Loan (Title XI) FFB Financing Account Department of the Treasury:	49	31	-11	300	209	33
Departmental Offices:						
Community Development Financial Institutions Fund	-6	14	55	1,306	1,325	1,31
GSE Mortgage-Backed Securities Purchase Program				4,613	4,613	4,61
Temporary Credit and Liquidity Program	-9	-257	-985	1,257	1,008	1,00
Troubled Asset Relief Program	(**)	-10	-6	13	3	1,00
Small Business Lending Program		1	-13	31	32	3
ESF - Economic Stabilization Program		-4,588	-63,153	23,468	18,880	18,88
Bureau of the Fiscal Service			-03,193	(**)	(**)	(*1
Department of Veterans Affairs:			•••••	()	()	(
Veterans Benefits Administration:						
Veterans Housing Benefit Program Fund	-3	-68	-20	395	330	32
Native American Veteran Housing Fund	2	1	-11	60	58	6
Transitional Housing Loans	(**)	(**)	(**)	-1	(**)	(**
Vocational Rehabilitation Loan Fund	(**)	(**)	(**)	(**)	(**)	(**
Environmental Protection Agency:	()	()	()	()	()	(
Water Infrastructure Finance and Innovation Loan Program	87	854	462	716	1,484	1,57
International Assistance Programs:	07	004	402	710	1,404	1,57
International Security Assistance:						
Foreign Military Loan Program		-625	-202	1,558	933	93
Military Debt Reduction			39	39	39	3
Agency for International Development:			09	55	39	3
International Debt Reduction				-172	-172	-17
Overseas Private Investment Corporation					2,902	2,90
International Monetary Programs				2,902 -278	-278	-27
United States International Development Finance Corporation	-53	828	1,786	3,291	4,172	4,11
International Debt Reduction		-35		-19	-54	-5
Small Business Administration:		-33		-19	-54	-5
	2	2	26	100	184	18
Business Loan Fund Disaster Loan Fund	-3 -1,452	-3 101,052	-26 66 470	183 239,986		
	-1,452	101,052	66,479	239,986	342,490	341,03
Independent Agencies:	-17	1 500	2 245	8,831	7 240	7,30
Export-Import Bank of the United States Federal Communications Commission:	-17	-1,529	-2,315	0,031	7,319	7,30
Spectrum Auction Loan Fund	(**)	(**)	(**)	(**)	(**)	(**

Note: Federal credit programs provide benefits to the public in the form of direct loans and loan guarantees. This table reflects cash transactions and balances of the nonbudgetary financing fund accounts that result from the disbursement of loans, collection of fees, repayment of principal, sale of collateral, interest, and subsidy received from the credit program accounts at

net present value in accordance with the Credit Reform Act of 1990. Unreimbursed costs such as administrative expenses and subsidy payments are reported on a cash basis and included within each program's budgetary totals in Table 5.

^{...} No Transactions

^(**) Less than absolute value of \$500,000

Table 7. Receipts and Outlays of the U.S. Government by Month, Fiscal Year 2022

				[\$	millions]									
Classification	Oct.	Nov.	Dec.	Jan.	Feb.	March	April	Мау	June	July	Aug.	Sept.	Fiscal Year to Date	Com- parable Period Prior F.Y.
Receipts:	•				,									,
Individual Income Taxes	143.908	138,186	253.304	289.173	149.341	150.573	593.290	216.882	200.815	128.012	140.936		2.404.419	1.829.589
Corporation Income Taxes	15,707		83,285		4,824			7,708		8,235	4,636		318,924	285,119
Social Insurance and Retirement Receipts:														
Employment and General Retirement	96,588	104,563	116,900	129,666	104,623	115,356	143,937	110,554	144,385	104,794	113,513		1,284,878	1,134,490
Unemployment Insurance	2,433		1,551	4,128	3,105		5,109	20,417	1,616	3,025	8,873		66,098	,
Other Retirement	571		485	466	471	471	595	557	515	487	487		5,668	
Excise Taxes	5,586	,	7,155		5,486	,	6,626	8,046	7,651	6,461	8,552		76,048	
Estate and Gift Taxes Customs Duties	2,458		2,353 8,187	2,336 8,587	1,710 8,049		4,184 9,162	3,173 8,095	2,399 8,364	2,630 8,530	2,426		29,088 91,167	
Miscellaneous Receipts	7,770 8,908		13,519	,	12,255	,	12,214	,	12,462	7,161	8,456 15,848		132,163	,
TotalReceipts This Year		281,208											4,408,452	
(On-Budget)		204,153			•					•			3,436,007	
(Off-Budget)	71,292		86,129		81,072		109,822		106,313				972,444	
, ,					,					•			<u> </u>	
TotalReceipts Prior Year		219,553												3,586,456
(On-Budget)		144,274			•			-		•				2,721,520
(Off-Budget)	69,463	75,279	81,640	89,338	74,462	82,248	102,281	79,790	58,066	75,222	77,147			864,936
Outlays:														
Legislative Branch	508		427	469	462		432	556	438	485	479		5,245	
Judicial Branch	815	738	647	692	663	669	772	681	692	748	732		7,849	7,621
Department of Agriculture: Commodity Credit Corporation	4,186	2,104	1,892	435	-134	-444	-367	-320	-290	-169	-209		6,684	10,530
Foreign Agricultural Service	175		91	112	326		239	179	180	309	288		2,404	
Other	21,506		22,976		17,655			18,674		18,587	19,498		220,265	
Department of Commerce	801	1,978	977	823	858	,	821	1,203	903	829	934		11,024	,
Department of DefenseMilitary Programs:														
Military Personnel	30,686	12,687	17,435	7,452	13,301	13,381	18,127	8,089	13,424	13,933	12,979		161,492	159,181
Operation and Maintenance	21,442	22,003	24,477	21,658	22,395	25,837	24,277	23,651	25,631	23,188	26,312		260,872	260,202
International Reconstruction and Other														
Assistance														. 1
Procurement	8,679	,	14,062	,	11,597	,	7,996	11,898	11,366	9,696	10,225		119,974	
Research, Development, Test, and Evaluation	5,332		13,403	7,130	7,942		5,642	9,440	8,572		7,179		95,811	
Military Construction	829		887	656	676		770	876	829	964	953		9,089	
Family Housing Revolving and Management Funds	99 -1,454		112 469		106 -1,261	149 -187	115 1,053	113 463	112 494	116 -483	165 1,216		1,293 1,277	
Other	-1,454	150	80	-32 -217	531	-828	1,033	-226	-213	-463	300		-546	
Total Department of DefenseMilitary Programs	65,482		70,927		55,287		58,164	54,303	60,214		59,329		649,261	
Department of Education	14,669		12,947	14,375	13,807	3,152	15,588	11,702	52,748	9,635	33,544		193,711	
Department of Energy	3,434		2,909	2,242	2,514		1,960	952	1,173	602	377		20,881	
Department of Health and Human Services:	-, -	, -	,	,	,-	, -	,		, -				.,	,
National Institutes of Health	3,309	3,557	3,213	3,185	3,230	3,809	3,007	3,489	3,693	3,242	3,467		37,201	35,476
Centers for Medicare and Medicaid Services:														
Grants to States for Medicaid	,	44,289	49,606		47,573					51,482	51,394		540,535	
Federal Hospital Insurance Trust Fund	25,276	27,662	36,675	27,923	28,125	37,248	38,466	12,042	43,252	30,467	28,247		335,384	319,257
Federal Supplementary Medical Insurance	40.000		40.000	=0.400		40 -0-	==			=0.400	4= =00			40= 00=
Trust Fund	40,022		46,086		41,887						45,528		507,668	
Other Administration for Children and Families	36,506 6,072		43,437 7,112		36,657 6,774		54,382 7,446	39,875 7,147	44,026 6,396	38,521 8,096	39,475 8,213		449,994 78,002	
Other	-34.051			-42,102			-51,378			-43,262			-481,309	
Department of Homeland Security	6,339		6,950		5,912		6,489	7,243	7,059	5,369	6,826		73,586	
Department of Housing and Urban Development	4,689		3,651	4,514	4,432		4,963		-18,540	4,659	4,713		27,024	
Department of the Interior	1,275		1,307		960		454	1,181	1,824	1,175	1,139		12,416	
Department of Justice	2,760	3,546	3,007	3,065	3,038	3,528	3,294	3,844	3,324	3,055	3,642		36,103	
Department of Labor:														
Unemployment Trust Fund	3,454		3,132		2,788		2,533	2,098	2,394	1,907	2,500		30,556	
Other	-1,360		2,574		2,878		812	6,146	1,021	1,070	2,018		20,510	
Department of State	2,184	4,044	2,078	2,412	2,268	2,671	2,104	2,747	2,031	1,931	4,556		29,025	31,833
Department of Transportation:	2 707	2 500	2 4 6 4	2.460	2 200	2 005	2 700	2 407	4.040	4.004	E 075		20 400	20 200
Highway Trust Fund Other	3,727 3,918		3,164 6,031		2,299 4,512		2,702 5,217	3,427 5,221	4,218 6,211	4,094 4,221	5,875 6,800		38,186 63,940	
Department of the Treasury:	0,310	7,770	0,001	0,000	7,312	0,303	5,217	J,ZZ I	0,∠11	7,221	0,000		00,540	55,565
Interest on Treasury Debt Securities (Gross)	18,939	36,029	97,969	43,202	41,377	52,773	60,052	72,760	97,855	68,525	88,132		677,612	524,707

Table 7. Receipts and Outlays of the U.S. Government by Month, Fiscal Year 2022 - Continued

•			-	[\$	millions]									
Classification	Oct.	Nov.	Dec.	Jan.	Feb.	March	April	Мау	June	July	Aug.	Sept.	Fiscal Year to Date	Com- parable Period Prior F.Y.
Outlays: - Continued														
Other	34,430	30,701	30,451	11,976	80,873	55,289	47,932	54,759	76,827	20,426	18,028		461.693	1,087,906
Department of Veterans Affairs:	- 1,110	,	,	,		,	,	- 1,1 - 2	,		,		,	,,,,,,,,,,,,,,,,,,,,,,,,,,,,,,,,,,,,,,,
Compensation and Pensions	9,836	9,856	19,747	705	11,313	10,804	20,840	813	10,104	12,299	10,796		117,113	105,391
National Service Life	38	33	41	37	35	45	36	29	37	36	29		396	486
Other	12,059	10,318	10,859	9,439	9,515	11,356	15,334	10,021	11,396	8,901	11,445		120,643	106,705
Corps of Engineers	649	812	915	656	664	742	520	683	403	730	931		7,706	7,554
Other Defense Civil Programs	6,895	5,037	9,222	-16	4,491	4,383	7,671	-2,513	4,901	3,867	1,466		45,405	53,198
Environmental Protection Agency	786		990	661	668	863	717	560	873	664	789		8,330	7,541
Executive Office of the President	48	35	32	33	33	31	49	37	35	36	44		413	393
General Services Administration	-67	-53	135	-404	-177	220	-251	-209	118	-343	-102		-1,131	-1,183
International Assistance Programs:														
International Security Assistance	1,452		730	2,081	1,070		3,372	2,019	2,563	,	3,975		22,933	6,785
Multilateral Assistance	7		3		2		8	1,681	49		342		3,141	2,129
Agency for International Development	563		705	646	,		912	,		957	1,125		10,130	9,461
Other	66		-2,354	-305			-2,249	102			57		-3,881	-1,116
National Aeronautics and Space Administration	1,765	,	2,232	,	1,544	,	1,770	1,740	,	,	2,221		20,812	20,450
National Science Foundation	644	575	636	565			609	564		834	983		7,298	6,590
Office of Personnel Management	9,365	,	9,242		,		9,701	9,101	9,453	,	9,957		104,757	98,872
Small Business Administration	2,333	5,277	3,226	3,067	2,188	2,156	2,542	2,532	-1,145	414	387		22,977	319,954
Social Security Administration: Federal Old-Age and Survivors Insurance Trust Fund (Off-Budget)	84,450	84,115	84,162	89,400	89,732	90,338	90,536	90,690	96,159	91,022	91,353		981,958	907,901
Federal Disability Insurance Trust Fund														
(Off-Budget)	11,871	11,549	11,673	12,339				12,300			12,181		133,190	131,788
Other	4,734	4,767	9,426	172	5,005	4,823	9,651	599	4,662		5,016		53,722	53,082
Independent Agencies									-206				-206	
Deposit Insurance Fund	309		-1,682	232			56	-550			-640		-7,156	-5,643
FSLIC Resolution Fund	(**)	(**)	(**)	(**)	(**)	(**)	-1	(**)	-1	-1	-2		-5	(**)
Postal Service:														
Off-Budget:	4.000	746	40	1.070	111	500	011	274	70	44	222		507	2.572
Public Enterprise Funds Other	1,926 47		40 56			4.5	811 161	274			-232		597 280	-2,572 267
Other							53	2					55	55
Tennessee Valley Authority	396		-540	42			-42	200			-84		179	-788
Other	3,659		3,730	2,409			3,217	4,427	-1,850		3,508		34,032	22,720
Undistributed Offsetting Receipts:	0,000	2, 10 1	0,700	2, 100	1,121	0,001	0,211	1,121	1,000	1,000	0,000		0 1,002	22,720
Employer Share, Employee Retirement	-27,176	-9,099	-8,416	-7,250	-7,676	-7,962	-8,712	-9,346	-8,154	-7,937	-8,135		-109.862	-103,022
Interest Received by Trust Funds	9,958		-55,165						-53,571					-145,383
Rents and Royalties on the Outer Continental	-,	.,	,	-,	0,	.,	,	,	,	,	,			,
Shelf Lands	-67	-720	-574	-386	-592	-537	-4,837	-1,094	-1,036	-270	-1,175		-11,288	-3,841
Other		(**)	(**)	-81,089	(**)	(**)	(**)	(**)	(**)	1	(**)		-81,088	-4,476
Totals This Year:		-												
Total Outlays	448.983	472,543	508.041	346.380	506.453	507.806	555.434	455,216	549.603	480.387	523.323		5,354,167	
(On-Budget)		379,420											4,373,014	
· ·						· ·								
(Off-Budget)		93,123											981,152	
Total-Surplus (+) or Deficit (-)		-191,335				· ·							-945,715	
(On-Budget)	-152,677	-175,267	-46,480	106,321	-197,471	-182,051	288,476	-50,188	-121,464	-201,707	-204,498		-937,007	
(Off-Budget)	-12,379	-16,068	25,177	12,377	-19,118	-10,583	19,739	-16,034	32,623	-9,345	-15,098		-8,708	
Total Borrowing from the Public	356,602	7,512	498,339	340,983	286,640	99,652	-40,655	50,180	3,263	36,707	308,281		1,947,505	1,238,003
Total-Outlays Prior Year		364,819								•				6,297,090
•		274,627												
(On-Budget)														5,385,804
(Off-Budget)		90,192												
Total-Surplus (+) or Deficit (-) Prior Year	-284,071	-145,266	-143,562	-162,832	-310,922	-659,603	-225,579	-131,953	-174,161	-302,050	-170,635			-2,710,635
(On-Budget)	-271,120	-130,354	-147,753	-191,871	-292,858	-650,197	-241,004	-119,158	-170,215	-295,424	-154,329			-2,664,284
(Off-Budget)	-12,950	-14,913	4,191	29,039	-18,064	-9,405	15,425	-12,796	-3,945	-6,626	-16,306			-46,351

... No Transactions

(**) Less than absolute value of \$500,000

Table 8. Trust Fund Impact on Budget Results and Investment Holdings as of August 31, 2022
[\$ millions]

Classification		This Month		Fisc	al Year to D		Securitie	e Hold as Inv	actmonts	
Glassification					ai rear to L	ate	Securities Held as Investments Current Fiscal Year			
	B			D	Outland	5	Beginning of		Close of	
	Receipts	Outlays	Excess	Receipts	Outlays	Excess	This Year	This Month	This Month	
Trust Receipts, Outlays, and Investments Held:										
Airport and Airway	3,652	799	2,853	9,707	15,870	-6,163	15,902	7,701	10,731	
Black Lung Disability	20	17	3	161	175	-13				
Federal Disability Insurance	12,795	12,181	613	148,155	133,190	14,965	98,032	112,456	113,072	
Federal Employees Life and Health		360	-360		279	-279	78,130	78,280	77,572	
Federal Employees Retirement	4,122	8,197	-4,075	71,249	89,768	-18,518	947,816	993,879	989,796	
Federal Hospital Insurance	27,850	28,485	-635	383,383	337,450	45,933				
Federal Old-Age and Survivors Insurance	75,410	91,353	-15,943	959,163	981,958	-22,795	2,755,785	2,749,091	2,733,124	
Federal Supplementary Medical Insurance	50,568	45,528	5,040	557,451	507,668	49,783	170,677	193,687	198,632	
Hazardous Substance Superfund	299	126	174	5,229	1,267	3,963	5,048	8,850	9,281	
Highways	2,027	6,875	-4,848	158,337	45,937	112,400	12,043	134,624	131,071	
Military Advances	2,918	2,866	53	35,737	30,751	4,986				
Military Retirement	20,991	5,631	15,360	232,665	60,747	171,918	1,032,000	1,188,110	1,203,428	
Railroad Retirement	1,457	1,260	198	11,179	13,982	-2,803	2,590	2,389	2,201	
Unemployment	8,984	2,508	6,475	67,552	30,660	36,892	53,135	76,745	75,519	
Veterans Life Insurance	3	45	-42	58	542	-484	2,541	2,107	2,065	
All Other Trust	966	851	115	10,148	6,845	3,303	181,749	229,701	229,674	
Total Trust Fund Receipts and Outlays and Investments										
Held from Table 6-D	212,062	207,080	4,982	2,650,176	2,257,088	393,087	5,355,448	5,777,620	5,776,167	
Less: Interfund Transactions	82,846	82,846		1,238,773	1,238,773					
Trust Fund Receipts and Outlays on the Basis of										
Tables 4 & 5	129,216	124,234	4,982	1,411,402	1,018,315	393,087				
Total Federal Fund Receipts and Outlays	174,584	399,162	-224,578	2,997,970	4,336,772	-1,338,802				
Less: Interfund Transactions	74	74		920	920					
Federal Fund Receipts and Outlays on the Basis of										
Table 4 & 5	174,510	399,088	-224,578	2,997,050	4,335,852	-1,338,802				
Net Budget Receipts & Outlays	303,726	523,323	-219,596	4,408,452	5,354,167	-945,715				

Note: Interfund receipts and outlays are transactions between Federal funds and trust funds such as Federal payments and contributions, and interest and profits on investments in Federal securities. They have no net effect on overall budget

receipts and outlays since the receipt side of such transactions is offset against budget outlays. In this table, Interfund receipts are shown as an adjustment to arrive at total receipts and outlays of trust funds respectively. ... No Transactions

Table 9. Summary of Receipts by Source, and Outlays by Function of the U.S. Government, August 2022 and Other Periods [\$ millions]

Receipts Individual Income Taxes 140,936 2,4 Corporation Income Taxes 4,636 3 Social Insurance and Retirement Receipts: *** Employment and General Retirement 113,513 1,2 Unemployment Insurance 8,873 *** Other Retirement 487 *** Excise Taxes 8,552 *** Estate and Gift Taxes 2,426 *** Customs Duties 8,456 *** Miscellaneous Receipts 15,848 1 Total 303,726 4,4 Net Outlays *** *** National Defense 63,319 6 International Affairs 10,245 *** General Science, Space, and Technology 3,713 *** Energy -2,176 *** Natural Resources and Environment 3,815 *** Agriculture 2,512 *** Commerce and Housing Credit 497 *** Transportation 14,527 1	[\$ millions]									
Individual Income Taxes	al Year Date	Comparable Period Prior Fiscal Year								
Corporation Income Taxes 4,636 3 Social Insurance and Retirement Receipts: *** Employment and General Retirement 113,513 1,2 Unemployment Insurance 8,873 *** Other Retirement 487 *** Excise Taxes 8,552 *** Estate and Gift Taxes 2,426 *** Customs Duties 8,456 *** Miscellaneous Receipts 15,848 1 Total 303,726 4,4 Net Outlays *** *** National Defense 63,319 6 International Affairs 10,245 *** General Science, Space, and Technology 3,713 *** Energy -2,176 *** Natural Resources and Environment 3,815 *** Agriculture 2,512 *** Commerce and Housing Credit 497 *** Transportation 14,527 1 Commerce and Regional Development 4,439 *** Education,										
Social Insurance and Retirement Receipts: 113,513 1,2 Employment and General Retirement 113,513 1,2 Unemployment Insurance 8,873 Other Retirement 487 Excise Taxes 8,552 Estate and Gift Taxes 2,426 Customs Duties 8,456 Miscellaneous Receipts 15,848 1 Total 303,726 4,4 Net Outlays 8 1 National Defense 63,319 6 International Affairs 10,245 6 General Science, Space, and Technology 3,713 1 Energy -2,176 3,815 Natural Resources and Environment 3,815 4 Agriculture 2,512 2 Commerce and Housing Credit 497 -7 Transportation 14,527 1 Community and Regional Development 4,439 -7 Education, Training, Employment, and Social Services 36,544 2 Health 77,722 8	04,419	1,829,589								
Employment and General Retirement 113,513 1,2 Unemployment Insurance 8,873 2 Other Retirement 487 487 Excise Taxes 8,552 5 Estate and Gift Taxes 2,426 6 Customs Duties 8,456 6 Miscellaneous Receipts 15,848 1 Total 303,726 4,4 Net Outlays 8 1 National Defense 63,319 6 International Affairs 10,245 6 General Science, Space, and Technology 3,713 1 Energy -2,176 1 Natural Resources and Environment 3,815 4 Agriculture 2,512 2 Commerce and Housing Credit 497 - Transportation 14,527 1 Community and Regional Development 4,439 Education, Training, Employment, and Social Services 36,544 2 Health 77,722 8 Medicare 60,959	318,924	285,119								
Unemployment Insurance 8,873 Other Retirement 487 Excise Taxes 8,552 Estate and Gift Taxes 2,426 Customs Duties 8,456 Miscellaneous Receipts 15,848 1 Total 303,726 4,4 Net Outlays										
Other Retirement 487 Excise Taxes 8,552 Estate and Gift Taxes 2,426 Customs Duties 8,456 Miscellaneous Receipts 15,848 1 Total 303,726 4,4 Net Outlays 8 4,4 National Defense 63,319 6 International Affairs 10,245 6 General Science, Space, and Technology 3,713 1 Energy -2,176 1 Natural Resources and Environment 3,815 3,815 Agriculture 2,512 2 Commerce and Housing Credit 497 7 Transportation 14,527 1 Community and Regional Development 4,439 4 Education, Training, Employment, and Social Services 36,544 2 Medicare 60,959 6 Income Security 56,290 8 Social Security 103,548 1,1 Veterans Benefits and Services 21,594 2 Admi	284,878	1,134,490								
Excise Taxes 8,552 Estate and Gift Taxes 2,426 Customs Duties 8,456 Miscellaneous Receipts 15,848 1 Total 303,726 4,4 Net Outlays 8 10,245 National Defense 63,319 6 International Affairs 10,245 10,245 General Science, Space, and Technology 3,713 1 Energy -2,176 1 Natural Resources and Environment 3,815 3,815 Agriculture 2,512 2 Commerce and Housing Credit 497 - Transportation 14,527 1 Community and Regional Development 4,439 4 Education, Training, Employment, and Social Services 36,544 2 Health 77,722 8 Medicare 60,959 6 Income Security 56,290 8 Social Security 103,548 1,1 Veterans Benefits and Services 21,594 2 <	66,098	50,939								
Estate and Gift Taxes 2,426 Customs Duties 8,456 Miscellaneous Receipts 15,848 1 Total 303,726 4,4 Net Outlays 8 National Defense 63,319 6 International Affairs 10,245 6 General Science, Space, and Technology 3,713 1 Energy -2,176 1 Natural Resources and Environment 3,815 3,815 Agriculture 2,512 2 Commerce and Housing Credit 497 -7 Transportation 14,527 1 Community and Regional Development 4,439 -8 Education, Training, Employment, and Social Services 36,544 2 Health 77,722 8 Medicare 60,959 6 Income Security 56,290 8 Social Security 103,548 1,1 Veterans Benefits and Services 21,594 2 Administration of Justice 6,092	5,668	5,176								
Customs Duties 8,456 Miscellaneous Receipts 15,848 1 Total 303,726 4,4 Net Outlays 8,319 6 National Defense 63,319 6 International Affairs 10,245 6 General Science, Space, and Technology 3,713 7 Energy 2,176 7 Natural Resources and Environment 3,815 8 Agriculture 2,512 2 Commerce and Housing Credit 497 4 Transportation 14,527 1 Community and Regional Development 4,439 4 Education, Training, Employment, and Social Services 36,544 2 Health 77,722 8 Medicare 60,959 8 Income Security 56,290 8 Social Security 103,548 1,1 Veterans Benefits and Services 21,594 2 Administration of Justice 6,092	76,048	64,648								
Miscellaneous Receipts 15,848 1 Total 303,726 4,4 Net Outlays 8 4 National Defense 63,319 6 International Affairs 10,245 6 General Science, Space, and Technology 3,713 7 Energy -2,176 7 Natural Resources and Environment 3,815 8 Agriculture 2,512 2 Commerce and Housing Credit 497 - Transportation 14,527 1 Community and Regional Development 4,439 - Education, Training, Employment, and Social Services 36,544 2 Health 77,722 8 Medicare 60,959 6 Income Security 56,290 8 Social Security 103,548 1,1 Veterans Benefits and Services 21,594 2 Administration of Justice 6,092	29,088	24,708								
Total 303,726 4,4 Net Outlays National Defense 63,319 6 International Affairs 10,245 10,245 General Science, Space, and Technology 3,713 1 Energy -2,176 1 Natural Resources and Environment 3,815 1 Agriculture 2,512 1 Commerce and Housing Credit 497 - Transportation 14,527 1 Community and Regional Development 4,439 - Education, Training, Employment, and Social Services 36,544 2 Health 77,722 8 Medicare 60,959 6 Income Security 56,290 8 Social Security 103,548 1,1 Veterans Benefits and Services 21,594 2 Administration of Justice 6,092 6	91,167	72,128								
Net Outlays National Defense 63,319 6 International Affairs 10,245 6 General Science, Space, and Technology 3,713 7 Energy -2,176 2,176 Natural Resources and Environment 3,815 3,815 Agriculture 2,512 2 Commerce and Housing Credit 497 - Transportation 14,527 1 Community and Regional Development 4,439 - Education, Training, Employment, and Social Services 36,544 2 Health 77,722 8 Medicare 60,959 6 Income Security 56,290 8 Social Security 103,548 1,1 Veterans Benefits and Services 21,594 2 Administration of Justice 6,092	32,163	119,660								
National Defense 63,319 6 International Affairs 10,245 General Science, Space, and Technology 3,713 Energy -2,176 Natural Resources and Environment 3,815 Agriculture 2,512 Commerce and Housing Credit 497 Transportation 14,527 1 Community and Regional Development 4,439 Education, Training, Employment, and Social Services 36,544 2 Health 77,722 8 Medicare 60,959 6 Income Security 56,290 8 Social Security 103,548 1,1 Veterans Benefits and Services 21,594 2 Administration of Justice 6,092 6	08,452	3,586,456								
International Affairs 10,245 General Science, Space, and Technology 3,713 Energy -2,176 Natural Resources and Environment 3,815 Agriculture 2,512 Commerce and Housing Credit 497 Transportation 14,527 1 Community and Regional Development 4,439 Education, Training, Employment, and Social Services 36,544 2 Health 77,722 8 Medicare 60,959 6 Income Security 56,290 8 Social Security 103,548 1,1 Veterans Benefits and Services 21,594 2 Administration of Justice 6,092 6										
General Science, Space, and Technology 3,713 Energy -2,176 Natural Resources and Environment 3,815 Agriculture 2,512 Commerce and Housing Credit 497 Transportation 14,527 1 Community and Regional Development 4,439 Education, Training, Employment, and Social Services 36,544 2 Health 77,722 8 Medicare 60,959 6 Income Security 56,290 8 Social Security 103,548 1,1 Veterans Benefits and Services 21,594 2 Administration of Justice 6,092	85,541	687,693								
Energy -2,176 Natural Resources and Environment 3,815 Agriculture 2,512 Commerce and Housing Credit 497 Transportation 14,527 1 Community and Regional Development 4,439 Education, Training, Employment, and Social Services 36,544 2 Health 77,722 8 Medicare 60,959 6 Income Security 56,290 8 Social Security 103,548 1,1 Veterans Benefits and Services 21,594 2 Administration of Justice 6,092	63,754	40,497								
Natural Resources and Environment 3,815 Agriculture 2,512 Commerce and Housing Credit 497 Transportation 14,527 1 Community and Regional Development 4,439 Education, Training, Employment, and Social Services 36,544 2 Health 77,722 8 Medicare 60,959 6 Income Security 56,290 8 Social Security 103,548 1,1 Veterans Benefits and Services 21,594 2 Administration of Justice 6,092	33,845	32,423								
Agriculture 2,512 Commerce and Housing Credit 497 Transportation 14,527 1 Community and Regional Development 4,439 Education, Training, Employment, and Social Services 36,544 2 Health 77,722 8 Medicare 60,959 6 Income Security 56,290 8 Social Security 103,548 1,1 Veterans Benefits and Services 21,594 2 Administration of Justice 6,092 6	-7,148	4,344								
Commerce and Housing Credit 497 Transportation 14,527 1 Community and Regional Development 4,439 Education, Training, Employment, and Social Services 36,544 2 Health 77,722 8 Medicare 60,959 6 Income Security 56,290 8 Social Security 103,548 1,1 Veterans Benefits and Services 21,594 2 Administration of Justice 6,092	36,137	38,114								
Transportation 14,527 1 Community and Regional Development 4,439 Education, Training, Employment, and Social Services 36,544 2 Health 77,722 8 Medicare 60,959 6 Income Security 56,290 8 Social Security 103,548 1,1 Veterans Benefits and Services 21,594 2 Administration of Justice 6,092	32,541	48,075								
Community and Regional Development 4,439 Education, Training, Employment, and Social Services 36,544 2 Health 77,722 8 Medicare 60,959 6 Income Security 56,290 8 Social Security 103,548 1,1 Veterans Benefits and Services 21,594 2 Administration of Justice 6,092	-12,801	321,455								
Education, Training, Employment, and Social Services 36,544 2 Health 77,722 8 Medicare 60,959 6 Income Security 56,290 8 Social Security 103,548 1,1 Veterans Benefits and Services 21,594 2 Administration of Justice 6,092	17,434	139,936								
Health 77,722 8 Medicare 60,959 6 Income Security 56,290 8 Social Security 103,548 1,1 Veterans Benefits and Services 21,594 2 Administration of Justice 6,092	67,694	40,577								
Medicare 60,959 6 Income Security 56,290 8 Social Security 103,548 1,1 Veterans Benefits and Services 21,594 2 Administration of Justice 6,092	227,301	185,260								
Income Security 56,290 8 Social Security 103,548 1,1 Veterans Benefits and Services 21,594 2 Administration of Justice 6,092	37,115	725,158								
Social Security103,5481,1Veterans Benefits and Services21,5942Administration of Justice6,092	51,113	636,788								
Veterans Benefits and Services21,5942Administration of Justice6,092	307,131	1,568,888								
Administration of Justice 6,092	15,151	1,039,703								
	238,737	213,042								
General Government 6,337	65,270	65,632								
	26,092	262,646								
Net Interest 62,657	71,496	358,199								
Undistributed Offsetting Receipts -9,310 -2	202,237	-111,338								
Total 523,323 5,3	54,167	6,297,090								

Explanatory Notes

1. Flow of Data into Monthly Treasury Statement

The Monthly Treasury Statement (MTS) is assembled from data in the central accounting system. The major sources of data include monthly accounting reports by Federal entities and disbursing officers, and daily reports from the Federal Reserve banks. These reports detail accounting transactions affecting receipts and outlays of the Federal Government and off-budget Federal entities, and their related effect on the assets and liabilities of the U.S. Government. Information is presented in the MTS on a modified cash basis.

2. Notes on Receipts

Receipts included in the report are classified into the following major categories: (1) budget receipts and (2) offsetting collections (also called applicable receipts). Budget receipts are collections from the public that result from the exercise of the Government's sovereign or governmental powers, excluding receipts offset against outlays. These collections, also called governmental receipts, consist mainly of tax receipts (including social insurance taxes), receipts from court fines, certain licenses, and deposits of earnings by the Federal Reserve System. Refunds of receipts are treated as deductions from gross receipts.

Offsetting collections are from other Government accounts or the public that are of a business-type or market-oriented nature. They are classified into two major categories: (1) offsetting collections credited to appropriations or fund accounts, and (2) offsetting receipts (i.e., amounts deposited in receipt accounts). Collections credited to appropriation or fund accounts normally can be used without appropriation action by Congress. These occur in two instances: (1) when authorized by law, amounts collected for materials or services are treated as reimbursements to appropriations and (2) in the three types of revolving funds (public enterprise, intra governmental, and trust); collections are netted against spending, and outlays are reported as the net amount.

Offsetting receipts in receipt accounts cannot be used without being appropriated. They are subdivided into two categories: (1) proprietary receipts - these collections are from the public and they are offset against outlays by agency and by function, and (2) intra governmental funds - these are payments into receipt accounts from Governmental appropriation or fund accounts. The transactions may be intrabudgetary when the payment and receipt both occur within the budget or from receipts from off-budget Federal entities in those cases where payment is made by a Federal entity whose budget authority and outlays are excluded from the budget totals.

Intrabudgetary transactions are subdivided into three categories: (1) interfund transactions, where the payments are from one fund group (either Federal funds or trust funds) to a receipt account in the other fund group; (2) Federal intrafund transactions, where the payments and receipts both occur within the Federal fund group; and (3) trust intrafund transactions, where the payments and receipts both occur within the trust fund group.

Offsetting receipts are generally deducted from budget authority and outlays by function, by subfunction, or by agency. There are four types of receipts, however, that are deducted from budget totals as undistributed offsetting receipts. They are: (1) agencies' payments (including payments by off-budget Federal entities) as employers into employees retirement funds, (2) interest received by trust funds, (3) rents and royalties on the Outer Continental Shelf lands, and (4) other interest (i.e., interest collected on Outer Continental Shelf money in deposit funds when such money is transferred into the budget).

3. Notes on Outlays

Outlays are generally accounted for on the basis of checks issued, electronic funds transferred, or cash payments made. Certain outlays do not require issuance of cash or checks. An example is charges made against appropriations for that part of employees' salaries withheld for taxes or savings bond allotments - these are counted as payments to the employee and credits for whatever purpose the money was withheld. Outlays are stated net of offsetting collections (including receipts of revolving and management funds) and of refunds. Interest on the public debt (public issues) is recognized on the accrual basis. Federal credit programs subject to the Federal Credit Reform Act of 1990 use the cash

basis of accounting and are divided into two components. The portion of the credit activities that involve a cost to the Government (mainly subsidies) is included within the budget program accounts. The remaining portion of the credit activities are in non-budget financing accounts. Outlays of off-budget Federal entities are excluded by law from budget totals. However, they are shown separately and combined with the on-budget outlays to display total Federal outlays.

4. Processing

The data on payments and collections are reported by account symbol into the central accounting system. In turn, the data are extracted from this system for use in the preparation of the MTS.

There are two major checks which are conducted to assure consistency of the data reported:

- 1. Verification of payment data. The monthly payment activity reported by Federal entities on the Statements of Transactions is compared to the payment activity of Federal entities as reported by disbursing officers.
- 2. Verification of collection data. Reported collections appearing on Statements of Transactions are compared to deposits as reported by Federal Reserve Banks.

5. Other Sources of Information About Federal Government Financial Activities

- A Glossary of Terms Used in the Federal Budget Process, 2005
 (Available from the U.S. Government Accountability Office, at calling
 202-512-6000. This glossary provides a basic reference document
 of standardized definitions of terms used by the Federal Government
 in the budget making process).
- Daily Treasury Statement (Available on the internet at http://www.fms.treas.gov/dts/). The Daily Treasury Statement is published each working day of the Federal Government and provides data on the cash and debt operations of the Treasury.
- Monthly Statement of the Public Debt of the United States (Available
 on the internet at http://www.treasurydirect.gov/govt/reports/pd/
 mspd/mspd.htm). This publication provides detailed information
 concerning the public debt.
- Treasury Bulletin (Available from GPO, Washington, D.C. 20401 on a subscription or single copy and on the internet at https://fiscal.treasury.gov/reports-statements/treasury-bulletin/).
 Quarterly, contains a mix of narrative, tables, and charts on Treasury issues, Federal financial operations, international statistics, and special reports.
- Budget of the United States Government, Fiscal Year 20_ (Available from GPO, Washington, D.C. 20401 on a subscription basis only and on the internet at http://www.access.gpo.gov/usbudget). This publication is a single volume which provides budget information and contains:
 - Appendix, The Budget of the United States Government, FY 20__
 - The United States Budget in Brief, FY 20__
 - Analytical Perspectives
 - Historical Tables
- Combined Statement of Receipts, Outlays, and Balances of the United States Government (Available from Bureau of the Fiscal Service, U.S. Department of Treasury, Washington, D.C. 20227 and on the internet at http://www.fiscal.treasury.gov/reportsstatements/). This report includes budgetary results at the summary level and presents individual receipt and appropriation accounts at the detail level.

Scheduled Release

The release date for the September 2022 Statement is subject to completion of year-end reporting requirements.

Internet service subscribers can access the current issue of the Monthly Treasury Statement through the Bureau of the Fiscal Service's website:

 $http://www.fiscal.treasury.gov/fsreports/rpt/mthTreasStmt/mthTreasStmt_home.htm$