

# **Monthly Treasury Statement**

# of Receipts and Outlays of the United States Government

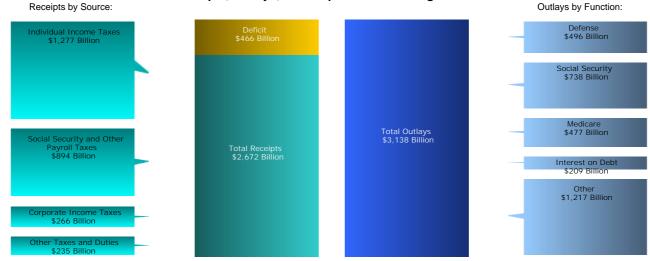
For Fiscal Year 2015 Through July 31, 2015, and Other Periods

### Highlight

Outlays for Military active duty and retirement, Veteran's benefits, Supplemental Security Income, and Medicare payments to Health Maintenance Organizations and prescription drug plans were accelerated into July because August 1, 2015, the normal payment date, fell on a non-business day.

# Receipts by Source: Individual Income Taxes \$109 Billion Deficit \$1.49 Billion Social Security and Other Payroll Taxes \$79 Billion Total Receipts \$225 Billion Corporate Income Taxes \$11 Billion Other Taxes and Duties \$27 Billion

Cumulative Receipts, Outlays, and Surplus/Deficit through Fiscal Year 2015



Department of the Treasury

Bureau of the Fiscal Service

Contents											
Summary	Page 2	Receipts/Outlays by Month	Page 31								
Receipts	Page 6	Federal Trust Funds/Securities	Page 33								
Outlays	Page 7	Receipts by Source/Outlays by Function	Page 34								
Means of Financing	Page2Receipts/Outlays by MonthPage31Page6Federal Trust Funds/SecuritiesPage33										

### Introduction

The Monthly Treasury Statement of Receipts and Outlays of the United States Government (MTS) is prepared by the Bureau of the Fiscal Service, Department of the Treasury and, after approval by the Fiscal Assistant Secretary of the Treasury, is normally released on the 8th workday of the month following the reporting month. The publication is based on data provided by Federal entities, disbursing officers, and Federal Reserve banks.

### AUDIENCE

The MTS is published to meet the needs of those responsible for or interested in the cash position of the Treasury, those who are responsible or interested in the Government's budget results; and individuals and businesses whose operations depend upon or are related to the Government's financial operations.

### DISCLOSURE STATEMENT

This statement summarizes the financial activities of the Federal Government and off-budget Federal entities conducted in accordance with the Budget of the U.S. Government, i.e., receipts and outlays of funds, the surplus or deficit, and the means of financing the deficit or disposing of the surplus. Information is presented on a modified cash basis; receipts are accounted for on the basis of collections; refunds of receipts are treated as deductions from gross receipts; revolving and

management fund receipts, reimbursements and refunds of monies previously expended are treated as deductions from gross outlays; and interest on the public debt (public issues) is recognized on the accrual basis. Major information sources include accounting data reported by Federal entities, disbursing officers, and Federal Reserve banks.

### TRIAD OF PUBLICATIONS

The MTS is part of a triad of Treasury financial reports. The Daily Treasury Statement is published each working day of the Federal Government. It provides data on the cash and debt operations of the Treasury based upon reporting of the Treasury account balances by Federal Reserve banks. The MTS is a report of Government receipts and outlays, based on agency reporting. The Combined Statement of Receipts, Outlays, and Balances of the United States Government is the official publication of the detailed receipts and outlays of the Government. It is published annually in accordance with legislative mandates given to the Secretary of the Treasury.

### DATA SOURCES AND INFORMATION

The Explanatory Notes section of this publication provides information concerning the flow of data into the *MTS* and sources of information relevant to the *MTS*.

Table 1. Summary of Receipts, Outlays, and the Deficit/Surplus of the U.S. Government, Fiscal Years 2014 and 2015, by Month

Period	Receipts	Outlays	Deficit/Surplus (-)
	Reserve	Juliayo	20
Y 2014			
October	198,927	289,511	90,584
November	182,453	317,679	135,226
December	285,041	231,821	-53,220
January	295,997	306,247	10,250
- ebruary	144,349	337,880	193,532
March	215,846	252,741	36,895
April	414,237	307,383	-106,853
May	199,889	329,860	129,971
June	323,646	253,127	-70,519
July	214,493	309,113	94,621
August	194,248	322,925	128,677
September	351,245	245,441	-105,803
Year-to-Date	3,020,371	3,503,730	483,359
Y 2015	-		
October	212,719	334,432	121,713
November	191,436	248,254	56,818
December	335,327	333,463	-1,864
January	306,742	324,289	17,546
February	139,388	331,738	192,350
March	234,187	287,105	52,918
April	471,801	315,092	-156,709
May	212,386	¹296,454	84,068
June	342,933	<sup>2</sup> 292,447	-50,487
July	225,493	374,680	149,187
Year-to-Date	2,672,414	3,137,953	465,539

<sup>1</sup> Outlays have been increased by \$1.684 million to reflect additional reporting by the United States Postal Service.

the Office of Personnel Management and the Legislative Branch. Note: Details may not add to totals due to rounding.

<sup>2</sup> Outlays have been increased by \$1.290 million to reflect additional reporting by

Table 2. Summary of Budget and Off-Budget Results and Financing of the U.S. Government, July 2015 and Other Periods

	[\$ mill	ions]	_		
Classification	This Month	Current Fiscal Year to Date	Budget Estimates Full Fiscal Year <sup>1</sup>	Comparable Prior Period Year to Date (2014)	Budget Estimates Next Fiscal Year (2016) <sup>1</sup>
Total On-Budget and Off-Budget Results:					
Total Receipts	225,493	2,672,414	3,176,072	2,474,878	3,525,179
On-Budget Receipts	168,296	2,026,557	2,410,502	1,857,497	2,724,214
Off-Budget Receipts	57,197	645,856	765,570	617,381	800,965
Total Outlays	374,680	3,137,953	3,758,577	2,935,363	3,999,467
On-Budget Outlays	309,101	2,540,824	3,005,957	2,370,006	3,201,064
Off-Budget Outlays	65,579	597,129	752,620	565,358	798,403
Total Surplus (+) or Deficit (-)	-149,187	-465,539	-582,505	-460,485	-474,288
On-Budget Surplus (+) or Deficit (-)	-140,804	-514,267	-595,455	-512,509	-476,850
Off-Budget Surplus (+) or Deficit (-)	-8,382	+48,728	+12,950	+52,023	+2,562
Total On-Budget and Off-Budget Financing	149,187	465,539	582,505	460,485	474,288
Means of Financing:					
Borrowing from the Public	58,193	350,461	726,454	665,599	602,161
Reduction of Operating Cash, Increase (-)	44,358	-51,680	-41,698	-38,851	
By Other Means	46,636	166,759	-102,251	-166,262	-127,873

<sup>1</sup> These estimates are based on the FY 2016 Budget, released by the Office of Management and Budget on February 2, 2015.

Note: Details may not add to totals due to rounding.

... No Transactions

Figure 1. Monthly Receipts, Outlays, and Budget Deficit/Surplus of the U.S. Government, Fiscal Years 2014 and 2015 [\$ billions]

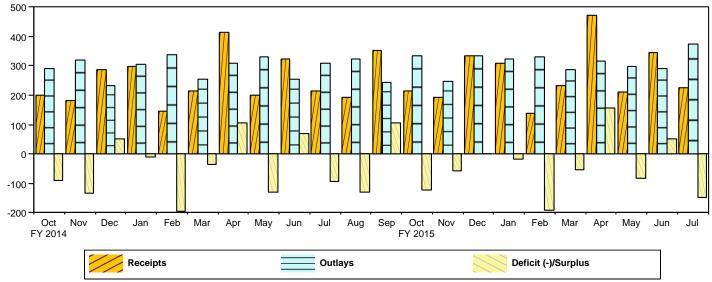


Figure 2. Monthly Receipts, Outlays, and Budget Deficit/Surplus of the U.S. Government, Cumulative, Fiscal Years 2014 and 2015 [\$ billions]

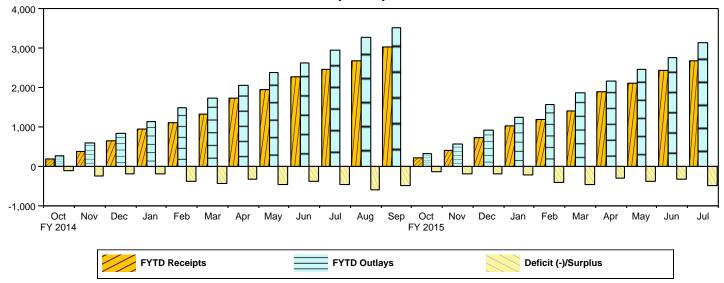


Figure 3. Monthly Receipts of the U.S. Government, by Source, Fiscal Years 2014 and 2015 [\$ billions]

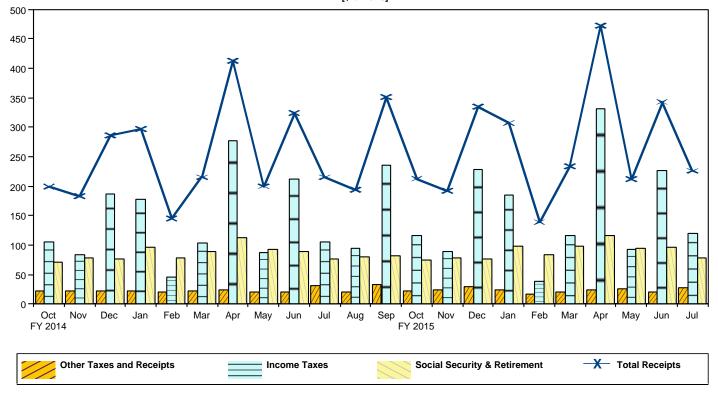


Figure 4. Monthly Outlays of the U.S. Government, by Function, Fiscal Years 2014 and 2015 [\$ billions]

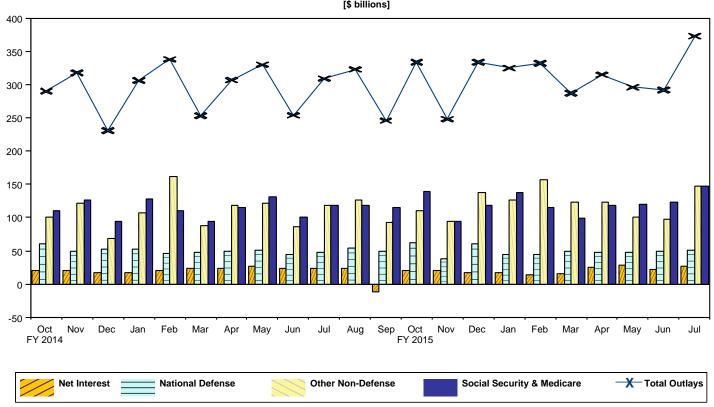


Table 3. Summary of Receipts and Outlays of the U.S. Government, July 2015 and Other Periods [\$ millions] Budget Current Comparable This Estimates Classification Month **Full Fiscal** to Date Year to Date Year **Budget Receipts** Individual Income Taxes 109,130 1,276,630 1,143,476 1,478,076 Corporation Income Taxes 10,615 266,068 243,298 341,688 Social Insurance and Retirement Receipts: 617,381 Employment and General Retirement (Off-Budget) 57,197 645,856 765,570 Employment and General Retirement (On-Budget) 17,518 199,906 192,084 239,431 56,351 45,583 Unemployment Insurance 3,498 49.011 Other Retirement 349 3,029 2,834 3,660 **Excise Taxes** 6,879 66,966 65,940 95,898 Estate and Gift Taxes 1,311 16,422 16,163 19,738 **Customs Duties** 3,602 29,936 28,035 36,762 15,395 Miscellaneous Receipts 122,018 116,656 138,898 **Total Receipts** 225,493 2,672,414 2,474,878 3,176,072 1,857,497 2,410,502 (On-Budget) 168,296 2,026,557 57,197 645,856 617,381 765,570 (Off-Budget) **Budget Outlays** Legislative Branch 353 3,543 3,402 4,899 Judicial Branch 715 5,936 5,629 7,567 Department of Agriculture 9.840 120.143 122.240 147.536 617 6,391 9,971 Department of Commerce 7,131 Department of Defense--Military Programs 49,104 471,912 477,919 567,702 Department of Education 74,129 51,373 103,288 13.716 Department of Energy 2,309 21,184 19,329 30,140 Department of Health and Human Services 19,939 874,730 773,475 1,012,950 Department of Homeland Security 3,569 34,602 34,772 45,685 Department of Housing and Urban Development 2,892 33,809 32.530 42,390 Department of the Interior 1,004 9,903 9,232 13,008 Department of Justice 2,237 21,336 23,006 36,087 Department of Labor 3.226 37,590 48.778 52,797 Department of State 2,188 19,944 21,069 30,521 Department of Transportation 7,526 58,449 60,783 80,208 Department of the Treasury: Interest on Treasury Debt Securities (Gross) 32.394 350.620 382.880 431,591 5,612 113,461 44,280 74,784 Department of Veterans Affairs 20,305 137,952 122,811 160,797 580 5,412 7,463 Corps of Engineers 5,537 Other Defense Civil Programs 8,746 57,812 47,568 59,725 **Environmental Protection Agency** 704 5,564 6,962 8,325 **Executive Office of the President** 36 325 301 401 -876 -295 -1,178 General Services Administration -119 International Assistance Programs 312 18,300 16,482 24,006 National Aeronautics and Space Administration 1,479 15,043 14,071 18,097

National Science Foundation

Office of Personnel Management

Undistributed Offsetting Receipts:

Small Business Administration

Social Security Administration Independent Agencies

Allowances

Interest Other

**Total Outlays** 

(On-Budget)

(Off-Budget) Surplus (+) or Deficit (-)

(On-Budget)

(Off-Budget)

+48,728 Note: Details may not add to totals due to rounding.

5,425

76,046

789,785

11,297

-137,994

-103,741

3,137,953

2.540.824

597,129

-465,539

-514,267

-940

5,493

73,609

753,173

-155,728

2,935,363

2.370.006

565,358

-460,485

-512,509

+52,023

-74,158

2,541

32

7,082

94,672

953,781

-150,911

-135,818

3,758,577

3.005.957

752,620

-582,505

-595,455

+12,950

19,707

1,875

-571

... No Transactions

759

61

7,735

83,652

3,836

-4,320

-6,325

374,680

309.101

65,579

-149,187

-140,804

-8,382

These estimates are based on the FY 2016 Budget, released by the Office of Management and Budget on February 2, 2015

Table 4. Receipts of the U.S. Government, July 2015 and Other Periods [\$ millions]

		[\$ millio	ns]	0	Figure V	4- D-4:	B =	Sanal Wood	r to Dato	
Classification		This Month			Fiscal Year	to Date		iscal Year to	Date	
Glassification	Gross Receipts	Refunds (Deduct)	Receipts	Gross Receipts	Refunds (Deduct)	Receipts	Gross Receipts	Refunds (Deduct)	Receipts	
Individual Income Taxes										
Withheld	104,331			1,032,643			968,202			
Presidential Election Campaign Fund	1			29			29			
Other	8,985			471,980			401,130			
Total Individual Income Taxes	113,317	4,187	109,130	1,504,653	228,023	1,276,630	1,369,361	225,885	1,143,476	
Corporation Income Taxes	12,031	1,417	10,615	306,705	40,637	266,068	272,220	28,922	243,298	
Social Insurance and Retirement Receipts:										
Employment and General Retirement:										
Federal Old-Age and Survivors Insurance Trust Fund:										
Federal Insurance Contributions Act Taxes	48,298		48,298	515,578		515,578	494,764		494,764	
Self-Employment Contributions Act Taxes	597		597	32,192		32,192	30,903		30,903	
Adjustments Attributable to Prior Years				4,335		4,335	2,097		2,097	
Total Federal Old-Age and Survivors Insurance Trust Fund	48,895		48,895	552,105		552,105	527,764		527,764	
Federal Disability Insurance Trust Fund:										
Federal Insurance Contributions Act Taxes	8,201		8,201	87,550		87,550	84,016		84,016	
Self-Employment Contributions Act Taxes	101		101	5,467		5,467	5,250		5,250	
Adjustments Attributable to Prior Years				734		734	351		351	
Total Federal Disability Insurance Trust Fund	8,302		8,302	93,751		93,751	89,617		89,617	
Federal Hospital Insurance Trust Fund:										
Federal Insurance Contributions Act Taxes	16,685		16,685	178,621		178,621	170,896		170,896	
Self-Employment Contributions Act Taxes	264		264	14,944		14,944	14,731		14,731	
Receipts from Railroad Retirement Board				565		565	581		581	
Adjustments Attributable to Prior Years				906		906	1,483		1,483	
Total Federal Hospital Insurance Trust Fund	16,949		16,949	195,036		195,036	187,691		187,691	
Railroad Retirement:										
Rail Pension and Supplemental Annuity	279		280	2,809		2,808	2,545	8	2,537	
Social Security Equivalent Account	288		289	2,063		2,063	1,864	8	1,857	
Total Employment and General Retirement	74,714	-1	74,715	845,764	1	845,762	809,482	16	809,466	
Unemployment Insurance:		,					•	-		
Deposits by States	2,632		2,632	36,607	******	36,607	40,561		40,561	
Federal Unemployment Taxes	858		838	9,032		8,902	8,531	116	8,415	
Railroad Unemployment Taxes	28		28	74		74	35		35	
Total Unemployment Insurance	3,518	20	3,498	45,712	129	45,583	49,127	116	49,011	
Other Retirement:										
Federal Employees' RetirementEmployee Share	347		347	3,010		3,010	2,812		2,812	
Non-Federal Employees Retirement	2		2			19	21		21	
Total Other Retirement	349		349	3,029		3,029	2,834		2,834	
Total Social Insurance and Retirement Receipts	78,581	19	78,562	894,504	130	894,374	861,442	132	861,310	
Excise Taxes:										
Miscellaneous Excise Taxes	3,522		2,167	28,519	4,129	24,390	28,959	3,547	25,412	
Airport and Airway Trust Fund	1,260			11,116			10,411	10	10,401	
Highway Trust Fund	3,406		3,406	31,018		31,018	29,681		29,681	
Black Lung Disability Trust Fund	50		50			459	446		446	
Total Excise Taxes	8,238	1,359	6,879	71,112	4,146	66,966	69,497		65,940	
Estate and Gift Taxes	1,386	75	1,311	17,099	677	16,422	16,852	690	16,163	
Customs Duties	3,724	123	3,602	31,274	1,338	29,936	29,189	1,154	28,035	
Miscellaneous Receipts:				:						
Deposit of Earnings, Federal Reserve System	9,345		9,345	78,176		78,176	84,658		84,658	
Universal Service Fund	821		821	7,956		7,956	8,211		8,211	
All Other	5,238	9	5,229	35,909			23,817	31	23,786	
	1 = 101	9	15,395	122,041	23	122,018	116,687	31	116,656	
Total Miscellaneous Receipts	15,404		10,000				,			
Total Miscellaneous Receipts Total Receipts	232,682		225,493				2,735,248	260,370	2,474,878	
·		7,189		2,947,388	274,975	2,672,414	2,735,248			

Note: Details may not add to totals due to rounding.

... No Transactions

[\$ millions]

		[\$ millio	ns]		urrent Fiscal Year to Date				
2		This Month			Fiscal Year	to Date	Prior I	Fiscal Year to	Date
Classification	Gross Outlays	Applicable Receipts	Outlays	Gross Outlays	Applicable Receipts	Outlays	Gross Outlays	Applicable Receipts	Outlays
Legislative Branch:									
Senate	70	(**)	69	699	2	697	670	2	668
House of Representatives	100	٠,	99	¹ 1,036			1,018		
Joint Items	2			14		14	14		14
Capitol Police	26			275		0.7	261		
Congressional Budget Office Architect of the Capitol	44		43	37 438			34 366		34 362
Library of Congress	50		49	430			461		
Government Printing Office	13		40	99			119		119
Government Accountability Office	38		0.0	415		445	403		403
United States Tax Court	5	j	5	43		43	47		47
Other Legislative Branch Agencies	4	l	4	43		43	47		47
Proprietary Receipts from the Public			-1						
Intrabudgetary Transactions	(**)		` ,	-7			-10		-10
Offsetting Governmental Receipts  TotalLegislative Branch	356			3,568		(**) 3,543	3,432		(**) 3,402
_	330		333	3,300	20	3,343	3,432	30	3,402
Judicial Branch: Supreme Court of the United States	3	2	8	71		71	80	1	80
Courts of Appeals, District Courts, and Other Judicial		3	0	/ 1		71	00		00
Services	734		734	6,179		6,179	5,762		5,762
Other	44		44	413		413	373		373
Proprietary Receipts from the Public		. 10	-10		120	-120		125	-125
Intrabudgetary Transactions	61		-61	-607		-607	-461		-461
TotalJudicial Branch	725	5 10	715	6,056	120	5,936	5,754	125	5,629
Department of Agriculture:									
Agricultural Research Service	84	·	84	906		906	856		856
National Institute of Food and Agriculture:	7/		70	000		000			57.4
Research and Education Activities	70 29		70 29	606		606 387	574 342		574 342
Extension Activities Other	13		40	387 81		0.4	86		86
Animal and Plant Health Inspection Service	238		238	1,190		4 400	828		828
Food Safety and Inspection Service	80		00	798		700	787		787
Agricultural Marketing Service	78	3	78	925		925	661		661
Risk Management Agency:									
Administrative and Operating Expenses	6			61		61	53		53
Federal Crop Insurance Corporation Fund	264	28	236	9,116	116	9,001	10,439	232	10,208
Farm Service Agency:									
Salaries and Expenses	59			974			831		831
USDA Supplemental Assistance	(**		(**)	2			2		2
Agricultural Disaster Relief Fund Commodity Credit Corporation	(** <u>)</u> 233			1 11,789			36 16,000		36 9,974
Tobacco Trust Fund	(**)		(44)	232			847		
Agricultural Credit Insurance Fund	55			420			576		465
Other	2	2	2	93		93	51		51
TotalFarm Service Agency	349	556	-207	13,511	4,967	8,544	18,343	6,138	12,206
Natural Resources Conservation Service:									
Conservation Operations	58	3	58	611		611	640		640
Farm Security and Rural Investment Programs	152			2,412			2,385		2,385
Other	10			90			104		
Rural Levelog Consider	55	)	55	92		92	35		35
Rural Housing Service: Rural Housing Insurance Fund	10	) 43	-32	500	447	53	476	455	21
Rental Assistance Program	98		00	983			969		969
Other	11			109		400	103		103
Rural Utilities Service:									
Rural Electrification and Telecommunications Fund	51			231	478	-247	1,479	2,785	-1,305
Other	86			820			817		669
Foreign Agricultural Service	165		165	1,225		1,225	1,110		1,110
Food and Nutrition Service:									
Supplemental Nutrition Assistance Program	6,318			63,526			63,716		63,716
Child Nutrition Programs	1,250	)	1,250	19,245		19,245	17,852		17,852
Special Supplemental Nutrition Program for Women,	542	)	542	E 242		E 040	E 222		E 222
Infants, and Children (WIC) Other	35	•	35	5,243 368		5,243 368	5,222 283		5,222 283
TotalFood and Nutrition Service	8,145		0.44=	88,382		00.000	87,073		87,073
. Stat. 1 Sou and Hamilton Golviou	0,140		0,170	00,002	•••••	00,002	01,013		01,013

Classification		This Month			Fiscal Year	to Date		Fiscal Year to	Date	
Classification	Gross Outlays	Applicable Receipts	Outlays	Gross Outlays	Applicable Receipts	Outlays	Gross Outlays	Applicable Receipts	Outlays	
Department of Agriculture: - Continued										
Forest Service:										
National Forest System	121		121	1,248		1,248	1,231		1,2	
Capital Improvement and Maintenance	30		30			276			2	
Wildland Fire Management	327		327	1,725		1,725			1,8	
Forest Service Permanent Appropriations	17		17			415			4:	
Other TotalForest Service	557		62 557	608 4,273		608 4,273	606		4,3	
							4,354			
Other David Could David	-9		-13			551	695	4 000	6-	
Proprietary Receipts from the Public	405		-328			-1,632			-1,2	
Intrabudgetary Transactions	165		165			36			100.0	
TotalDepartment of Agriculture	10,767	927	9,840	127,951	7,808	120,143	133,274	11,034	122,2	
Department of Commerce:										
Economic Development Administration	31	. ,	31	260		255	295	٠,	29	
Bureau of the Census	73		73			924	827		82	
International Trade Administration	28		28	371		371	363		30	
National Oceanic and Atmospheric Administration	438		365			4,436			4,20	
National Institute of Standards and Technology	73		73			726			6	
National Telecommunications and Information Administration	31		31	217		217	325		3:	
Other	37	_	20			218			-2	
Proprietary Receipts from the Public			-5 (**)			-20		,		
Intrabudgetary Transactions Offsetting Governmental Receipts	(**)		(**)	8		8 -4		_		
	712		(**) 617	7,433		7,131	6,638		6,3	
TotalDepartment of Commerce		. 95	017	7,433	301	7,131	0,030	241	0,3	
Department of DefenseMilitary Programs:										
Military Personnel:	0.407	-	0.407	F0 000		F0 000	E4 700		F4 7	
Department of the Army	6,197		6,197	50,662		50,662			51,72	
Department of the Navy	5,397		5,397	39,777		39,777	38,236		38,23	
Department of the Air Force	3,668		3,668	29,506		29,506	29,513		29,5	
Defense Agencies Total Military Paragonal	15,262		15 262	6,197		6,197	6,337 125,808		6,33	
TotalMilitary Personnel	15,262	······	15,262	126,141		126,141	123,000		125,60	
Operation and Maintenance:	4.000		4.000	FC 4.40		FC 440	F0 000	•	50.00	
Department of the Army	4,936	,	4,936			56,140			58,32	
Department of the Navy	4,982		4,982			45,137	43,718		43,7	
Department of the Air Force	5,085		5,085			44,707	41,686		41,68	
Defense Agencies Total Operation and Maintenance	6,134		6,134	57,782		57,782 203,765			55,53 199,26	
TotalOperation and Maintenance	21,137		21,137	203,765		203,763	199,264		199,20	
International Reconstruction and Other Assistance:				(**)		/**\				
Department of the Army				(**)		(**)	1			
Procurement:										
Department of the Army	1,442		1,442			15,556			18,72	
Department of the Navy	3,152		3,152			33,147	34,784		34,78	
Department of the Air Force	1,892		1,892			30,301	30,724		30,72	
Defense Agencies	508		508			5,226	5,926		5,92	
TotalProcurement	6,995		6,995	84,231		84,231	90,158		90,1	
Research, Development, Test, and Evaluation:										
Department of the Army	654		654	5,928		5,928	6,722		6,72	
Department of the Navy	1,241		1,241	13,315		13,315			12,74	
Department of the Air Force	1,150		1,150			18,738	18,515		18,5	
Defense Agencies	1,710		1,710			14,664	14,777		14,7	
TotalResearch, Development, Test, and Evaluation	4,754		4,754	52,645		52,645	52,760		52,7	
Military Construction:										
Department of the Army	160		160			2,061	2,573		2,57	
Department of the Navy	148		148			1,413			1,6	
Department of the Air Force	95		95			753			9:	
Defense Agencies	292		292			2,686			2,9	
TotalMilitary Construction	694		694	6,913		6,913	8,085		8,0	
Family Housing:										
Department of the Army	37		37			344	366		36	
Department of the Navy	43		43			281	283		28	
Department of the Air Force	30		30			274			34	
Defense Agencies	15	5 (**)	15	71	17	54	111	22	8	
Povolving and Management Funds:										

Revolving and Management Funds:

Clearitication		This Month			Fiscal Year	to Date	Prior	Fiscal Year to	Date	
Classification	Gross Outlays	Applicable Receipts	Outlays	Gross Outlays	Applicable Receipts	Outlays	Gross Outlays	Applicable Receipts	Outlays	
Department of DefenseMilitary Programs: - Continued										
Department of the Navy	23	3	23	664		664	827	7	82	
Defense Agencies:										
Working Capital Fund	-42		-42			-2,195	1,000		1,00	
Other	134		134			156	139		13	
Allowances	(**)	)	(**)	2		2	46	·····	4	
Trust Funds:										
Department of the Army	1		1	5		5				
Department of the Navy	3		3			21	20		2	
Department of the Air Force	4		4		` ,	37	4.04	` '		
Defense Agencies	6	·····	6	152		152	180	)	18	
Proprietary Receipts from the Public:		00	00		000	000		404	4.4	
Department of the Army			39			-208			-46	
Department of the Navy	••••		-36			-143			-(	
Department of the Air Force		OF	-30 -95		004	-100 -931			-10	
Defense Agencies		. 95	-95		931	-931	••••	. 1,178	-1,17	
Intrabudgetary Transactions:	-101		-101	-195		-195	-7	7		
Department of the Army										
Department of the Navy	-12 105		-12 105			-19 121	-58 -39			
Department of the Air Force	137		137	-103		400	492		4:	
Defense Agencies Offsetting Governmental Receipts:	137		137	-103		-103	492	2	4;	
Department of the Army		. (**)	(**)		. 1	-1		. 1		
	40.007									
TotalDepartment of DefenseMilitary Programs	49,227	123	49,104	473,312	1,400	471,912	479,787	7 1,868	477,9	
Department of Education:										
Office of Elementary and Secondary Education:										
Accelerating Achievement and Ensuring Equity	1,115		1,115			12,914	13,323		13,3	
Impact Aid	32		32			1,294	1,111		1,1	
Education Improvement Programs	351		351	3,555		3,555	3,704		3,70	
State Fiscal Stabilization Fund, Recovery Act	101		101	828			1,175		1,17	
Other	37		37				330		33	
TotalOffice of Elementary and Secondary Education	1,635		1,635	18,918		18,918	19,644		19,64	
Office of Innovation and Improvement	145		145	1,200		1,200	993	3	99	
Office of English Language Acquisition	54	1	54	576		576	619	9	6	
Office of Special Education and Rehabilitative Services:										
Special Education	1,011		1,011	10,669		10,669	10,856		10,8	
Rehabilitation Services and Disability Research	262		262				2,763		2,70	
Special Institutions for Persons with Disabilities	24		24			189	182		18	
Office of Vocational and Adult Education	124	1	124	1,393		1,393	1,391	l	1,39	
Office of Postsecondary Education:										
Higher Education	173	3	173	1,730		1,730	1,806	····	1,80	
Other	85	5 (**)	85	247	8	239	217	7 11	20	
TotalOffice of Postsecondary Education	259		258	1,977	8	1,969	2,023	3 11	2,0	
Office of Federal Student Aid:										
Student Financial Assistance	897		897	22,648		22,648	23,587	7	23,5	
Student Aid Administration	121		121			4 440	1,088		1,08	
Federal Student Loan Reserve Fund						40	166		10	
Federal Direct Student Loans	9,307		9,307	23,661		00.004	16,254		16,2	
Federal Family Education Loans	-24		-24			1,049	2,054		2,0	
Other	(**)		(**)	9			12		,-	
TotalOffice of Federal Student Aid	10,301		10,301	48,501		48,494	43,161		43,1	
Institute of Education Sciences	46		46			519	523		5:	
Departmental Management	47		40			464	473		4	
Other				/**\		(**)	470	•		
Proprietary Receipts from the Public		4.40	-140		40.000	-13,069		0.4.0=0	-31,2	
Intrabudgetary Transactions	-52		-52			-13,009	32		-51,2	
		-								
TotalDepartment of Education	13,857	141	13,716	87,213	13,084	74,129	82,661	31,289	51,3	
Department of Energy:										
National Nuclear Security Administration:										
Naval Reactors	80		80			913	864		86	
Weapons Activities	643		643				6,145		6,1	
Defense Nuclear Nonproliferation	146		146			1,527	1,567		1,5	
Other	26	····	26	291		291	306	····	30	

_		[\$ millio This Month	ns]	Current	Fiscal Year	to Date	Prior F	iscal Year to	o Date
Classification	Gross Outlays	Applicable Receipts	Outlays	Gross Outlays	Applicable Receipts	Outlays	Gross Outlays	Applicable Receipts	Outlays
Department of Energy: - Continued									
Environmental and Other Defense Activities:									
Defense Environmental Cleanup	414		414	4,631		4,631	3,963		3,963
Other Defense Activities	76		76	697		697	583		
Defense Nuclear Waste Disposal	(**)	)	(**)	3		3	3		
Energy Programs: Science	454	1	454	4,070		4,070	4,124		4,124
Energy Supply	135		135	1,216		1,216	1,154		1,154
Energy Efficiency and Renewable Energy	193		193			1,564	1,719		4 74
Fossil Energy Research and Development Uranium Enrichment Decontamination and Decommissioning	55		55			691	749		749
Fund	59		59	507		507	339		339
Advanced Technology Vehicles Manufacturing Loan Program	(**)		(**)	19		19	18		18
Title 17 Innovative Technology Loan Guarantee Program	3		3			97	181		18
Other	185		183	1,032		986	738	54	
TotalEnergy Programs	1,085		1,082	9,197		9,151	9,021	54	8,968
Power Marketing Administration Departmental Administration	269 13	3	2 13	,		93 156	3,295 106	3,272	
Proprietary Receipts from the Public			-48			-902		1,936	
Intrabudgetary Transactions	-126		-126	-1,661		-1,661	-1,263		
TotalDepartment of Energy	2,627	317	2,309	25,191	4,007	21,184	24,591	5,262	19,329
Department of Health and Human Services: Food and Drug Administration	283	3 (**)	282	2,429	6	2,423	1,936	7	1,929
Health Resources and Services Administration	738	3	738	7,563		7,563	7,427	6	7,42
Indian Health Service	273		273	4,108		4,108	4,064		
Centers for Disease Control and Prevention	682		682	5,750		5,750	5,122		
National Institutes of Health	2,652		2,652	24,050		24,050	24,869		
Substance Abuse and Mental Health Services Administration	184		184	2,612		2,612	2,714		
Agency for Healthcare Research and Quality	16	)	16	140		140	42		42
Centers for Medicare and Medicaid Services: Grants to States for Medicaid	25 261		25 261	205 564		205 564	240 544		249,544
Payments to Health Care Trust Funds	35,261 27,395		35,261 27,395	295,564 238,678		295,564 238,678	249,544 220,589		
Children's Health Insurance Fund	864		864	7,528		7,528	7,977		7.07
State Grants and Demonstrations	61		61	478		478	418		418
Federal Hospital Insurance Trust Fund:					<del></del>				
Benefit Payments	33,099		33,099	235,213		235,213	216,639		216,639
Administrative Expenses	935		935	6,624		6,624	6,429		
TotalFederal Hospital Insurance Trust Fund	34,034		34,034	241,837		241,837	223,068		223,068
Health Care Fraud and Abuse Control	114		114	1,294		1,294	1,135		1,135
Federal Supplementary Medical Insurance Trust Fund:									
Benefit Payments	35,190		35,190	235,014		235,014	209,828		209,828
Administrative Expenses	-720	)	-720	3,781		3,781	5,366		5,366
Medicare Prescription Drugs:	40.040		40.040	00.004		00.004	50.404		50.40
Benefit Payments Administrative Expenses	12,819 45		12,819 45	69,234 403		69,234 403	53,424 333		53,424 333
TotalFederal Supplementary Medical Insurance Trust Fund	47,334		47,334	308,432		308,432	268,952	•••••	268,952
Other	614		614	2,747		2,747	3,037		3,037
TotalCenters for Medicare and Medicaid Services								•••••	974,719
	145,677		145,677	1,096,558		1,096,558	974,719		974,718
Administration for Children and Families: Temporary Assistance for Needy Families	1,338	,	1,338	12,825		12,825	13,452		13,452
Contingency Fund	31		31	622		622			F 4
Payments to States for Child Support Enforcement and Family Support Programs	268	)	268	2,689		2,689	2,826		2,826
Low Income Home Energy Assistance	189		189	3,155		3,155	3,232		
Refugee and Entrant Assistance	119		119			1,032	1,001		4.00
Child Care Entitlement to States	232		232			2,323	2,322		0.00
Payments to States for the Child Care and Development									
Block Grant	318		318			1,889	1,816		1,816
Social Services Block Grant	126		126	1,489		1,489	1,427		1,42
Children and Families Services Programs Payments to States for Foster Care and Adoption	730	)	730	8,385		8,385	7,818		7,818
Assistance	655	j	655	6,154		6,154	5,709		5,709
Other	59		59			461	466		466
TotalAdministration for Children and Families	4,065		4,065	41,024		41,024	40,614		40,614

Olevelter		This Month			Fiscal Year	to Date	Prior	Fiscal Year to	Date	
Classification	Gross Outlays	Applicable Receipts	Outlays	Gross Outlays	Applicable Receipts	Outlays	Gross Outlays	Applicable Receipts	Outlays	
Department of Health and Human Services: - Continued										
Administration for Community Living	141		141	1,385		1,385	1,201		1,2	
Departmental Management	292	· · · · · · · · · · · · · · · · · · ·	292	2,385		2,385	2,404		2,4	
Other	92		92	626		626	588		5	
Proprietary Receipts from the Public		7,730	-7,730		75,091	-75,091		72,497	-72,4	
Intrabudgetary Transactions:										
Payments for Health Insurance for the Aged:										
Federal Supplementary Medical Insurance Trust Fund Payments for Tax and Other Credits:	-27,375		-27,375	-221,026		-221,026	-204,030		-204,0	
Federal Hospital Insurance Trust Fund	-25		-25	-17,682		-17,682	-16,558		-16,5	
Other	-25		-25	-96		-96	872		8	
TotalDepartment of Health and Human Services	127,669	7,730	119,939	949,827	75,097	874,730	845,986	72,510	773,4	
epartment of Homeland Security:										
Departmental Management and Operations	111		111	855		855	771		7	
Citizenship and Immigration Services	275		275	2,604		2,604	2,375		2,3	
United States Secret Service	126		126	1,457		1,457	1,470		1,4	
Transportation Security Administration	236		236	4,391		4,391	4,572	·	4,5	
mmigration and Customs Enforcement	452		452	4,743		4,743	4,449		4,4	
J.S. Customs and Border Protection	997	1	996	10,047	6	10,040	9,570		9,5	
United States Coast Guard	1,063		1,063	8,873		8,873	8,653		8,6	
National Protection and Programs Directorate	88		88	1,115		1,115	1,096		1,0	
Federal Emergency Management Agency:										
State and Local Programs	207		207	1,913		1,913	2,249	)	2,2	
Firefighter Assistance Grants	63		63			542			_,_	
Disaster Relief	370		370			5,232			4,7	
National Flood Insurance Fund	98		-52			-1,146			-1,0	
Other	125		125	1,118		1,118	1,062		1,0	
TotalFederal Emergency Management Agency	863		713			7,660	9,386		7,4	
Science and Technology	99		99	· · · · · · · · · · · · · · · · · · ·		666	592		.,	
Domestic Nuclear Detection Office				243		243	251			
Other	21 17		21 17	323		323			3	
Proprietary Receipts from the Public		0.0	-86		044	-611		045	-2	
ntrabudgetary Transactions			74	74		74	-17	•	-2	
Offsetting Governmental Receipts		040	-616		=	-7,831	-17		-6,5	
· · · · · · · · · · · · · · · · · · ·	4 400							· · · · · · · · · · · · · · · · · · ·		
TotalDepartment of Homeland Security	4,422	853	3,569	44,947	10,345	34,602	43,471	8,699	34,7	
epartment of Housing and Urban Development: Public and Indian Housing Programs:										
Tenant Based Rental Assistance	1,601		1,601	15,296		15,296			15,1	
Housing Certificate Fund	20		20	222		222	293		2	
Project-Based Rental Assistance	872		872			8,520	8,159		8,1	
Public Housing Capital Fund	164		164	1,580		1,580	1,815		1,8	
Public Housing Operating Fund	376		376	3,656		3,656	3,540		3,5	
Revitalization of Severely Distressed Public Housing (Hope VI)	7		7	74		74	83			
Native American Housing Block Grant	70		70	622		622	615		6	
Other	12	!	12	75		75	151		1	
TotalPublic and Indian Housing Programs	3,121		3,121	30,045		30,045	29,854		29,8	
Community Planning and Development:										
Housing Opportunities for Persons with AIDS	17		17	258		258	254		2	
Community Development Fund	521		521	5,322		5,322	5,333		5,3	
Home Investment Partnership Program	93		93	986		986	1,024		1,0	
Neighborhood Stabilization Program	4		4	57		57	283		2	
Homeless Assistance Grants	144		144	1,572		1,572	1,559		1,5	
Other	g		9			68				
TotalCommunity Planning and Development	788		788			8,264	8,535		8,	
lousing Programs:				, , ,		,	7-20		-,-	
Credit Accounts:										
FHA-Mutual Mortgage Insurance Fund, Program Account	11		11	12,989		12,989	5,853		5,8	
FHA-Mutual Mortgage Insurance Capital Reserve Account	-1,415		-1,415			-18,939	-11,589		-11,5	
FHA-Mutual Mortgage and Cooperative Housing Insurance	.,		,	3,230	******	-,0	,,,,,,,,,,,,,,,,,,,,,,,,,,,,,,,,,,,,,,,	******	, •	
Fund, Liquidating Account	3	3	(**)	237	231	6	18	15		
FHA-General and Special Risk Fund, Program Account						2,080			2	
				_,550		_,000	37			

Observed to		This Month			Fiscal Year	to Date	Prior I	Date	
Classification	Gross Outlays	Applicable Receipts	Outlays	Gross Outlays	Applicable Receipts	Outlays	Gross Outlays	Applicable Receipts	Outlays
Department of Housing and Urban Development: - Continued									
Housing for the Elderly or Handicapped Fund,									
Liquidating Account	(**)		-44	2		-440	(**)		-4
Housing for the Elderly	58		58	638		638	743		7
Housing for Persons with Disabilities	14		14	156		156	188		1
Other Assisted Housing Programs	17		17	216		216	278		2
Other	4 204		(**)	49		11	60		4.0
TotalHousing Programs	-1,304	62	-1,365	-2,518	912	-3,431	-4,201	644	-4,8
Government National Mortgage Association:									
Guarantees of Mortgage-Backed Securities	-4	٠,	-4	28		27	15		
Management and Administration	138		138	1,432		1,432	1,421		1,4
Other David Court D. H.	38		38	180		180	197		1
Proprietary Receipts from the Public:		22	22		0.605	2.605		2.550	2.5
FHA-General and Special Risk Fund		-	-33		_	-2,685			-2,5
Other	205		5 205	-7		-9 -7	 -11	22	
Intrabudgetary Transactions Offsetting Governmental Receipts			-1		•	-7 -9			
·					-		25 000		20.5
TotalDepartment of Housing and Urban Development	2,983	91	2,892	37,424	3,615	33,809	35,809	3,279	32,5
epartment of the Interior:									
Land and Minerals Management:									
Bureau of Land Management:	70		70	774		774			_
Management of Lands and Resources	78		78	771		771	777		7
Other	20		15	337		296	376		2
Bureau of Ocean Energy Management	-6		-6	40		40	23		
Office of Surface Mining Reclamation and Enforcement	137		132	582 1,730		582	486	108	1,5
TotalLand and Minerals Management	137		132	1,730	41	1,689	1,661	108	1,5
Water and Science:									
Bureau of Reclamation:	0.0		00	F07		507	000		
Water and Related Resources	66		66	597		597	639		6
Other	65		33	473		186	855		5
Central Utah Project	1		1	12		12	12 856		
United States Geological Survey TotalWater and Science	190		58 159	831 1,912		1,625	2,363		2,1
	190	31	109	1,912	200	1,023	2,303	201	۷,
Fish and Wildlife and Parks:									
United States Fish and Wildlife Service	244		244	2,232		2,232	2,192		2,1
National Park Service	267		267	2,449		2,449	2,298		2,2
TotalFish and Wildlife and Parks	511		511	4,681		4,681	4,490		4,4
Bureau of Indian Affairs and Bureau of Indian Education	294	(**)	294	2,224	1	2,224	2,075	(**)	2,0
Departmental Offices:									
Mineral Leasing and Associated Payments	136		136	1,560		1,560	1,784		1,7
Other	109		109	774		774	365		3
Insular Affairs	16		16	283		283	326		3
Office of the Special Trustee for American Indians	49		49	292		292	181		1
Department-Wide Programs Other	41		41	1,065		1,065	1,073		1,0
	24	420	24 -429	165	4 000	165	137	4.000	-4,6
Proprietary Receipts from the Public Intrabudgetary Transactions	-38		-429	-148		-4,306 -148	-167		-4,0 -1
TotalDepartment of the Interior	1,469	465	1,004	14,539	4,635	9,903	14,289	5,057	9,2
epartment of Justice:									
General Administration	103		103	374		374	391		3
Legal Activities and U.S. Marshals:									
General Legal Activities	62		62	738		738	655		
United States Attorneys	115		115	1,578		1,578	1,493		1,4
United States Marshals Service	29		29	911		911	898		4 (
Assets Forfeiture Fund	42		42	2,136		2,136	1,090		1,0
Other	155		155	503		503	1,585		1,
Federal Bureau of Investigation	698		698	6,668		6,668	6,220		6,
Drug Enforcement Administration	214		214	1,942		1,942	1,830		1,8
Bureau of Alcohol, Tobacco, Firearms, and Explosives	98		98	981		981	901		5
Federal Prison System	591	32	559	6,090	312	5,778	5,759	313	5,4
Office of Justice Programs:	0.4		6.4	077		077	4.040		4.
State and Local Law Enforcement Assistance	64		64	877		877	1,012		1,0
Community Oriented Policing Services	27		27	210		210	252		2

		[\$ million This Month	ns]	Current	Fiscal Year	to Date	Prior I	Date	
Classification	Gross Outlays	Applicable Receipts	Outlays	Gross Outlays	Applicable Receipts	Outlays	Gross Outlays	Applicable Receipts	Outlays
Department of Justice: - Continued									
Crime Victims Fund	46		46	548		548	570		570
Other	90		90	717		717	763		763
Other	58		58	641		641	643		643
Proprietary Receipts from the Public			-22			-1,642			
Intrabudgetary Transactions Offsetting Governmental Receipts	-50		-50 -50	-1,187	100	-1,187 -438	85		-445
TotalDepartment of Justice	2,341		2,237	23,727		21,336	24,148		23,006
•	2,341	104	2,231	25,121	2,332	21,330	24,140	1,171	23,000
Department of Labor: Employment and Training Administration:									
Training and Employment Services	277		277	2,616		2,616	2,590		2,590
Office of Job Corps	133		133	1,352		1,352	1,320		1,320
Community Service Employment for Older Americans	19		19			344	349		349
Federal Unemployment Benefits and Allowances	40		40	417		417	446		446
Federal Additional Unemployment Compensation									
Program-Recovery Act	(**)		(**)	-10		-10	-9		-9
State Unemployment Insurance and Employment Service									
Operations	95		95	64		64	302		302
Payments to the Unemployment Trust Fund				61		61	5,028		040
Advances to the Unemployment Trust Fund and Other Funds							610		7,
Program Administration	9		9	86		86	74		74
Unemployment Trust Fund:									
Federal-State Unemployment Insurance:	4.000		4 000			22.224	0= 00 4		.=
State Unemployment Benefits	1,863		1,863	26,801		26,801	37,094		37,094
State Administrative Expenses	222		222	3,146		3,146	3,123		200
Federal Administrative Expenses Other	24 (**)		24 (**)	397 168		397 168	369 217		369 217
TotalUnemployment Trust Fund	2,109		2,109	30,511		30,511	40,804		40,804
Other	34		34	397		397	-148		-148
								:	
TotalEmployment and Training Administration	2,714		2,714	35,839		35,839	51,365		51,365
Pension Benefit Guaranty Corporation	515		-46	5,075		-819	4,987		208
Employment Standards Administration Office of Workers' Compensation Programs: Special Benefits	(**)		(**)	(**) -249		(**) -249	-2 -328		-2 -328
Energy Employees Occupational Illness Compensation Fund	101		101	860		860	-326 886		000
Special Benefits for Disabled Coal Miners	9		9	99		99	108		400
Black Lung Disability Trust Fund	18		18	225		225	186		400
Other	35		35	302		302	292		292
Wage and Hour Division	18		18	221		221	216		040
Occupational Safety and Health Administration	52		52	467		467	433		433
Mine Safety and Health Administration	39		39	319		319	287		007
Bureau of Labor Statistics	41		41	437		437	419		419
Departmental Management	17		17	314		314	393		393
Other	31		31	269		269	250		250
Proprietary Receipts from the Public		10	-10		8	-8		7	-7
Intrabudgetary Transactions	-7		-7	-684		-684	-5,928		-5,928
TotalDepartment of Labor	3,797	571	3,226	43,492	5,902	37,590	53,565	4,786	48,778
Department of State:									
Administration of Foreign Affairs:									
Diplomatic and Consular Programs	795		795	6,558		6,558	7,326		7,326
Educational and Cultural Exchange Programs	56		56			506	493		
Embassy Security, Construction, and Maintenance	253		253	1,165		1,165	1,471		1,471
Payment to Foreign Service Retirement and Disability									
Fund				119		119	159		159
Foreign Service Retirement and Disability Fund	77		77	771		771	764		764
Other	-225		-225	-44		-44	-505		-505
TotalAdministration of Foreign Affairs	957		957	9,075		9,075	9,708		
International Organizations and Conferences	187		187			1,589	1,662		1,662
Global Health and Child Survival	472		472			5,787	6,168		6,168
Migration and Refugee Assistance International Narcotics Control and Law Enforcement	307		307	2,279		2,279	2,408		2,408
Andean Counterdrug Programs	151 (**)		151 (**)	1,044 11		1,044 11	1,054 28		0.0
Other	54		54	383		383	354		354
Proprietary Receipts from the Public		-11	11			-41		40	
Intrabudgetary Transactions	48		48	-183		-183	-270		070
TotalDepartment of State	2,177		2,188	19,985		19,944	21,112	:	
Total Department of State	2,177	-11	۷,100	13,300	41	13,344	41,112	43	£1,009

		This Month			Fiscal Year	to Date	Prior Fiscal Year to Date		
Classification	Gross Outlays	Applicable Receipts	Outlays	Gross Outlays	Applicable Receipts	Outlays	Gross Outlays	Applicable Receipts	Outlays
Department of Transportation:	·								
Office of the Secretary	74		74	675		675	625		62
Federal Aviation Administration:									
Operations	-1,261		-1,261	142		142	2,020		2,02
Airport and Airway Trust Fund:									
Grants-In-Aid for Airports	238		238	2,491		2,491	2,607		2,60
Facilities and Equipment	181		181	2,069		2,069	2,227		2,22
Research, Engineering, and Development	15	·	15	125		125	113		11
Trust Fund Share of FAA Operations	2,000		2,000	7,700		7,700	5,800		5,80
TotalAirport and Airway Trust Fund	2,434		2,434	12,385		12,385	10,747		10,74
Other	19	1	19	21	-17	38	-35	183	-21
TotalFederal Aviation Administration	1,191	1	1,191	12,548	-17	12,565	12,732	183	12,54
Federal Highway Administration:									
Highway Trust Fund:									
Federal-Aid Highways	4,755		4,755	31,789		31,789	33,150		33,15
Other	1,1 00		1	6		6	8		
Highway Infrastructure Investment, Recovery Act	31		31	92		92	138		13
Other Programs	80		80	736		736	12,461		12,46
TotalFederal Highway Administration	4,866		4,866	32,623		32,623	45,757		45,75
Federal Motor Carrier Safety Administration	50		50	438		438	445		44
National Highway Traffic Safety Administration	62		62			721	708		70
Federal Railroad Administration:									
Operating Subsidy Grants to the National Railroad									
Passenger Corporation				250		250	340		34
Capital and Debt Service Grants to the National Railroad	•••••			200	•••••	200	010	•••••	
Passenger Corporation	91		91	746		746	682		68
Capital Assistance for High Speed Rail Corridors and	<b>.</b>		•		•••••	0	002	• •••••	-
Intercity Passenger Rail Service	91		91	766		766	829		82
Other	63		63	396		396	437		43
TotalFederal Railroad Administration	245		245	2,157		2,157	2,288		2,28
Federal Transit Administration:				•			•		
Formula Grants	2	·	2	33		33	89		8
Capital Investment Grants	75		75	1,611		1,611	1,663		1,66
Transit Formula Grants	845		845	6,860		6,860	7,183		7,18
Transit Capital Assistance, Recovery Act	6		6	86		86	140		14
Other	43		43	489		489	637		63
TotalFederal Transit Administration	972		972	9,080		9,080	9,713		9,71
Maritime Administration	45	(**)	45	269	8	262	262	. 7	25
Other	29		26	344		318	330		30
Proprietary Receipts from the Public		. 4	-4		267	-267		67	-6
Intrabudgetary Transactions:									
Payment from the General Fund, Highway Trust Fund	·····						-11,693		-11,69
Other	(**)		(**)	(**)		(**)	-1		
Offsetting Governmental Receipts		2			400	-123		100	-10
TotalDepartment of Transportation	7,535	9	7,526	58,856	408	58,449	61,166	384	60,78
Department of the Treasury:			,	,					
Departmental Offices:									
Exchange Stabilization Fund		. 20	-20	9	62	-53		110	-11
Grants for Specified Energy Property in Lieu of Tax	•••••	. 20	20	J	02	55	•••••	110	
Credit	g		9	1,609		1,609	3,198	1	3,19
Housing and Economic Recovery Programs				176		176	4		0,10
Troubled Asset Relief Program	530		530	3,272		3,272			3,65
Other	151		151	1,415		1,415	1,714		1,71
Bureau of the Fiscal Service:			.51	.,		.,	.,,.		.,,
Financial Management Service:									
Payment to the Resolution Funding Corporation	652	)	652	2,628		2,628	2,628		2,62
Financial Agent Services	57	,	57	527	,	527	487	,	48
Interest Paid to Credit Financing Accounts							1		40
Claims, Judgments, and Relief Acts	168		168	2,567		2,567	1,956		1,95
Other	14					573	1,684		
TotalFinancial Management Service	891			6,307		6,296	6,755		
Bureau of the Public Debt									43
	30		30	643		643	438		
TotalBureau of the Fiscal Service	921	2	919	6,949	10	6,939	7,193	5	7,18

		This Month			Fiscal Year	to Date	Prior I	Fiscal Year to	1		
Classification	Gross Outlays	Applicable Receipts	Outlays	Gross Outlays	Applicable Receipts	Outlays	Gross Outlays	Applicable Receipts	Outlays		
Department of the Treasury: - Continued											
Federal Financing Bank	-84		-84	-1,007		-1,007	-301		-30		
Alcohol and Tobacco Tax and Trade Bureau:											
Salaries and Expenses	8		8	79		79	76		76		
Internal Revenue Collections for Puerto Rico	32		32	290		290	261		26		
Bureau of Engraving and Printing	-5		-5	-44		-44	-48		-48		
United States Mint	325	504	-180	2,507	3,260	-754	2,594	2,905	-31		
Internal Revenue Service:											
Taxpayer Services	154		154	1,808		1,808	1,929		1,929		
Enforcement	385		385	3,900		3,900	3,929		3,92		
Operations Support	301		301	3,314		3,314	3,319		3,319		
Build America Bond Payments, Recovery Act	180		180	3,146		3,146	3,187		3,18		
Refundable Premium Tax Credits and Cost Sharing Reductions	2,666		2,666	21,796		21,796	9,034		9,034		
Payment Where Earned Income Credit Exceeds Liability for											
Tax	318		318	59,746		59,746	59,765		59,76		
Payment Where Child Tax Credit Exceeds Liability for Tax	136		136	20,452		20,452	21,360		21,360		
Payment Where American Opportunity Tax Credit Exceeds						,	,		,		
Liability for Tax	30		30	4,126		4,126	4,220		4,220		
Refunding Internal Revenue Collections, Interest	114		114	906		906	856		856		
Other	85		85	1,119	(**)	1,118	1,147	1	1,147		
TotalInternal Revenue Service	4,370		4,370	120,312		120,312	108,747	1	108,746		
Comptroller of the Currency	75	1	74	815	1,028	-213	819	523	296		
Interest on the Public Debt:				0.0	.,020			020			
Interest on Treasury Debt Securities (Gross):											
Public Issues (Accrual Basis)	26,271		26,271	202,810		202,810	213,913		213,913		
Special Issues (Cash Basis)	6,123		6,123	147,809		147,809	168,967		168,967		
TotalInterest on Treasury Debt Securities (Gross)	32,394		32,394	350,620		350,620	382,880		382,880		
TotalInterest on the Public Debt	32,394		32,394	350,620		350,620	382,880		382,880		
Other	9		9	80		80	77		77		
Proprietary Receipts from the Public		27	-27		16,788	-16,788		77,194	-77,194		
Intrabudgetary Transactions	-174		-174	-1,852		-1,852	-2,970		-2,970		
TotalDepartment of the Treasury	38,560	554	38,006	485,230	21,150	464,081	507,897	80,737	427,160		
Department of Veterans Affairs:			<u> </u>								
Joint DOD-VA Medical Facility Demonstration Fund	38		38	318		318	294		294		
Veterans Health Administration:											
Veterans Choice Fund, Veterans Health Administration	81		81	167		167					
Medical Services	5,191		5,191	42,217		42,217	37,296		37,296		
Medical Support and Compliance	577		577	4,917		4,917	4,625		4,625		
Medical Facilities	466		466	4,152		4,152	4,262		4,262		
Other	111	35	76	985	365	619	892	344	547		
Benefits Programs:		====:									
Public Enterprise Funds:											
Housing Accounts	(**)	1	-1	4	15	-11	4	. 17	-13		
Other	80		-1	805		40	792				
Compensation and Pensions	12,151		12,151	68,056		68,056	57,801				
Readjustment Benefits	1,043		1,043	11,294		11,294	11,024		44.00		
Veterans Housing Benefit Program Fund	75		75	912		912	2,123		0.400		
Insurance Funds:											
National Service Life	89		89	854		854	798		798		
Veterans Special Life	16		14	148		41	140		24		
Other	6		6	51		51	51		5′		
TotalBenefits Programs	13,460	84	13,376	82,125		81,238	72,732	892	71,840		
Departmental Administration:			•	· ·							
	144		144	1,432		1,432	1,074		1,074		
Construction			329	3,180		3,180	2,816		2,816		
Construction Information Technology Systems	329		020	5,100		5,100	_,510		_,010		
Information Technology Systems	329 279		279	2 135	(**)	2 135	1 947	1	1 946		
Information Technology Systems General Operating Expenses	279	(**)	279 107	2,135 972		2,135 972	1,947 963				
Information Technology Systems General Operating Expenses Other		(**)	279 107	2,135 972		2,135 972	1,947 963		1,946 963		
Information Technology Systems General Operating Expenses Other Proprietary Receipts from the Public:	279 107	(**)	107	972		972	963		960		
Information Technology Systems General Operating Expenses Other	279 107 	(**)	107 -1	972	66	972 -66	963	29	963		
Information Technology Systems General Operating Expenses Other Proprietary Receipts from the Public: National Service Life	279 107	(**)  1 354	107	972 	 66 3,328	972	963	29 2,808	960		

[\$ millions] This Month Current Fiscal Year to Date Prior Fiscal Year to Date										
Classification	Gross Outlays	Applicable Receipts	Outlays	Gross Outlays	Applicable Receipts	Outlays	Gross Outlays	Applicable Receipts	Outlays	
Corps of Engineers:	·									
Construction	205		205	1,766		1,766	1,651		1,651	
Operation and Maintenance	202		202	1,638		1,638	1,412		1,412	
Flood Control and Coastal Emergencies	61		61	561		561	698		698	
Harbor Maintenance Trust Fund	92		92			923	816		816	
Rivers and Harbors Contributed Funds	39		39			330	309		309	
Other	33		33	1,013		1,013	932		932	
Proprietary Receipts from the Public			-51			-693				
Intrabudgetary Transactions	(**)		(**)	(**)		(**)	(**)	405	(**	
TotalCorps of Engineers	631	51	580	6,230	693	5,537	5,817	405	5,412	
Other Defense Civil Programs:										
Military Retirement:				75 560		75 560	70.005		70.005	
Payment to Military Retirement Fund	0.077		0.077	75,562		75,562	72,885		72,885	
Military Retirement Fund Retiree Health Care:	9,077		9,077	51,566		51,566	46,086		46,086	
Payment to Department of Defense Medicare-Eligible Retiree Health Care Fund				4,005		4,005	4,250		4,250	
Department of Defense Medicare-Eligible Retiree Health				,		,	,			
Care Fund	1,088		1,088	8,726		8,726	7,961		7,961	
Educational Benefits	17		17	297		297	319		319	
Other	21		21	204		204	178		178	
Proprietary Receipts from the Public		2	-2		17	-17		12	-12	
Intrabudgetary Transactions	-1,456		-1,456	-82,532		-82,532	-84,099		-84,099	
TotalOther Defense Civil Programs	8,747	2	8,746	57,828	17	57,812	47,580	12	47,568	
Environmental Protection Agency:										
Science and Technology	77		77	628		628	632		632	
Environmental Programs and Management	257		257	2,136		2,136	2,147		2,147	
State and Tribal Assistance Grants	248		248	3,607		3,607	3,480		3,480	
Payment to the Hazardous Substance Superfund				981		981	938		938	
Hazardous Substance Superfund	94		94	-677		-677	673		673	
Other	38	` '	38		29	144	162	29		
Proprietary Receipts from the Public			-7			-283			-85	
Intrabudgetary Transactions	(**)		(**)	-947		-947	-935		-935	
Offsetting Governmental Receipts			-3		25	-25			-21	
TotalEnvironmental Protection Agency	714	10	704	5,900	336	5,564	7,097	135	6,962	
Executive Office of the President:										
The White House	6		6			47	44		44	
Office of Management and Budget	10		10			75	69		69	
Unanticipated Needs	1		1	10		10	11		11	
Other	19		19			192	178		178	
Proprietary Receipts from the Public			(**)			(**)			(**)	
Intrabudgetary Transactions						(**)	(**)		(**)	
TotalExecutive Office of the President	36	(**)	36	325	(**)	325	301	(**)	301	
General Services Administration:				222						
Real Property Activities	-62		-62			-830	-677		-677	
Supply and Technology Activities	-70		-70			-51	465		465	
General Activities	52		52			172	68		68	
Proprietary Receipts from the Public						-161			-141	
Intrabudgetary Transactions TotalGeneral Services Administration	-3 - <b>84</b>		-3 <b>-119</b>			-6 <b>-876</b>	-9 <b>-154</b>		-95	
	-04	36	-119	-/ 13	101	-0/0	-134	141	-290	
International Assistance Programs:				=		=				
Millennium Challenge Corporation	65		65	589		589	912		912	
International Security Assistance:										
Pakistan Counterinsurgency Capability Fund							425		425	
Foreign Military Financing Program	124		124			5,026	5,226			
Economic Support Fund	292		292			4,151	3,445		3,445	
Other Total International Sequeity Assistance	83		74		30	801	932			
TotalInternational Security Assistance	499	8	491	10,007	30	9,977	10,028	89	9,93	
Multilateral Assistance:  Contribution to the International Development				4.000		4.000	4.000		4.00	
Association				1,288		1,288	1,360		1,360	
Other	2		2			1,859	959		959	
TotalMultilateral Assistance	2		2	3,147		3,147	2,319		2,319	

		[\$ millio This Month		Current	Fiscal Year	to Date	Prior F	iscal Year to	Date
Classification	Gross Outlays	Applicable Receipts	Outlays	Gross Outlays	Applicable Receipts	Outlays	Gross Outlays	Applicable Receipts	Outlays
nternational Assistance Programs: - Continued									
Agency for International Development:									
Development Assistance Program	295		295	2,177		2,177			1,80
Assistance for Europe, Eurasia and Central Asia	6		6	122		122			32
International Disaster Assistance	298		298	2,168 896		2,168 896			1,40
Operating Expenses Other	59 64		59 64	569		569			1:
Proprietary Receipts from the Public		(**)	(**)			-3			
Intrabudgetary Transactions	-103		-103	-92		-92			
TotalAgency for International Development	619		619	5,840		5,837	4,667	2	
Overseas Private Investment Corporation:		( )		-,		-,	.,,,,,		.,
Overseas Private Investment Corporation Accounts	8	4	4	72	138	-65	67	143	_
Proprietary Receipts from the Public		13	-13		407	-107		136	
TotalOverseas Private Investment Corporation	8		-9	72		-172			
Peace Corps	28	-1	29	309	2	306	294	(**)	29
International Monetary Programs	82		82	1,058		1,058			
Military Sales Program:				.,		.,			
Foreign Military Sales Trust Fund	2,383		2,383	22,674		22,674	21,892		21,8
Other	4		4	53	32	21	41	42	
Proprietary Receipts from the Public		3,363	-3,363		25,225	-25,225		23,424	-23,42
Other	8	(**)	8	87	1	86	82	2	8
TotalInternational Assistance Programs	3,700	3,388	312	43,838	25,538	18,300	40,320	23,838	16,48
National Aeronautics and Space Administration:						•			·
Science	468		468	4,272		4,272	4,027		4,02
Aeronautics	58		58	478		478			44
Exploration	406		406	4,034		4,034	3,123		3,12
Cross Agency Support	199		199	2,269		2,269	2,294		2,29
Space Operations	224		224	2,990		2,990	3,231		3,23
Other	126		126	1,002		1,002	953		9
Proprietary Receipts from the Public		(**)	(**)		1	-1		3	
Intrabudgetary Transactions	(**)		(**)	-1		-1	-1		
TotalNational Aeronautics and Space Administration	1,480	(**)	1,479	15,045	1	15,043	14,074	3	14,07
National Science Foundation:									
Research and Related Activities	608		608	4,289		4,289			4,32
Education and Human Resources	85		85	690		690			7
Other	66		66	478		478			48
Proprietary Receipts from the Public			(**)			-32		25	
TotalNational Science Foundation	759	(**)	759	5,457	32	5,425	5,518	25	5,49
Office of Personnel Management:									
Government Payment for Annuitants, Employees Health and									
Life Insurance Benefits	992		992	9,745		9,745			9,42
Civil Service Retirement and Disability Fund	7,032		7,032	<sup>2</sup> 68,292		68,292			66,38
Employees Life Insurance Fund	284		-29	2,427		-641	2,462		
Employees and Retired Employees Health Benefits Fund Other	4,124 28		-284 28	40,159 120		100 120			17
Proprietary Receipts from the Public			-1			-6			
Intrabudgetary Transactions:		'	-1		U	-0		3	
Postal Service Contributions				-1,525		-1,525	-1,543		-1,54
Civil Service Retirement and Disability Fund:	******			1,020		1,020	1,010		1,0
Other	-4		-4	-38		-38	-38		-(
TotalOffice of Personnel Management	12,456		7,735	119,179		76,046			73,60
Small Business Administration:		•	<u> </u>	•			<u> </u>	•	
Salaries and Expenses	42		42	119	(**)	119	251	(**)	2
Business Loans Program	4		3	427		416			
Disaster Loans Program	4		3	251		250			
Other	14		13	155		140			
Proprietary Receipts from the Public		/**\	(**)		4 005	-1,865			
Intrabudgetary Transactions	(**)		(**)	(**)		(**)			
TotalSmall Business Administration	64	3	61	952		-940			
Social Security Administration:									
Payments to Social Security Trust Funds	8,329		8,329	30,820		30,820	25,704		25,70
r ayments to oocial decurity rrust r unus									
Supplemental Security Income Program	9,284		9,284	53,265		53,265	47,863		47,86

Classification		This Month			Fiscal Year	to Date	Prior Fiscal Year to Date		
Classification	Gross Outlays	Applicable Receipts	Outlays	Gross Outlays	Applicable Receipts	Outlays	Gross Outlays	Applicable Receipts	Outlays
Social Security Administration: - Continued									
Benefit Payments	61,920		61,920	609,322		609,322	579,928		579,928
Administrative Expenses	340		340	2,990		2,990	2,765		2,76
Payment to Railroad Retirement Account				4,258		4,258	4,257		4,25
TotalFederal Old-Age and Survivors Insurance Trust Fund (Off-Budget)	62,260		62,260	616,570		616,570	586,950	)	586,950
Federal Disability Insurance Trust Fund (Off-Budget):	,	:							
Benefit Payments	12,002	·····	12,002	119,141		119,141	117,757		117,75
Administrative Expenses	287		287	2,377		2,377	2,226		2,226
Payment to Railroad Retirement Account				419		419	444		444
TotalFederal Disability Insurance Trust Fund	12 290		12 200	121 027		121 027	120 426		120 426
(Off-Budget)	12,289		12,289	121,937		121,937	120,426		120,426
Other Proprietory Receipts from the Public:	19		19	195		195	284		284
Proprietary Receipts from the Public: On-Budget		. 197	-197		2,112	-2,112		2,235	-2,235
Off-Budget		2	-197		7.0			440	
Intrabudgetary Transactions:	•••••		Ū		, , ,	,,			
Off-Budget <sup>3</sup>	-8,329		-8,329	-30,818		-30,818	-25,702	·	-25,702
TotalSocial Security Administration	83,853	201	83,652	791,969	2,184	789,785	755,524	2,350	753,173
Independent Agencies:									<u> </u>
Broadcasting Board of Governors	71	. ,	71	596	` '	596	576		576
Bureau of Consumer Financial Protection	44		44	417	. ,	417	341	٠,	
Corporation for National and Community Service	91	(**)	91	792		791	804		
Corporation for Public Broadcasting District of Columbia:				445		445	445		445
Courts	30	(**)	30	253	(**)	253	239	)	239
General and Special Payments	70		58	531		488	502		502
Equal Employment Opportunity Commission	40		39	306			274		
Export-Import Bank of the United States	-29	22	-51	777		-388	839	977	-138
Federal Communications Commission:									
Universal Service Fund	789		789	7,239		7,239	7,741		7,741
Spectrum Auction Program Account	(**)		(**)	(**)		(**)	1		1
Other	33	2	32	252	17	235	245	24	221
Federal Deposit Insurance Corporation:	4=0		450						
Deposit Insurance Fund	-153		-153	-8,809		-8,809	-9,287		-9,287
FSLIC Resolution Fund TotalFederal Deposit Insurance Corporation	(**) -152		-3 -156	-8,807			-9,284		
Federal Drug Control Programs	19			194		194	194		194
Federal Housing Finance Agency	17	,	19 17	200		200	201		004
Institute of Museum and Library Services	21		21	183		183	191		191
Intelligence Community Management Account	36		36	400		400	437		437
Legal Services Corporation	33		33	302		302	262		
National Archives and Records Administration	35	3	32	310	22	288	302	. 21	282
National Credit Union Administration	30		12	336		-720	-713		
National Endowment for the Arts	18	. ,	18	120		119	111	. ,	110
National Endowment for the Humanities	12		12	117		117	113		
National Labor Relations Board	30	. ,	30	226	٠,	226	212	٠,	
Nuclear Regulatory Commission Postal Service:	112	! 11	101	876	692	184	809	608	201
Off-Budget:									
Public Enterprise Funds	6,489	5,720	769	4 61,561	63,261	-1,701	58,369	61,689	-3,320
Other	(**)		(**)	258			256		
Other	-7		-7	93		93	78		78
Railroad Retirement Board:									
Federal Windfall Subsidy	2	!	2	26		26	30		30
Federal Payments to the Railroad Retirement Accounts	161		161	721		721	620		620
Railroad Unemployment Insurance Trust Fund:									
Benefit Payments	6		6	64		64	73		73
Transfer To Administrative Funds	1		1	10		10	10		10
Rail Industry Pension Fund: Benefit Payments	430		430	4,267		4,267	4,193		4,193
Advances from FOASDI Fund	430					4,207	-499		407
OASDI Certifications	-2		-2	-16		-16	493		493
	_								

[\$ millions] This Month Current Fiscal Year to Date Prior Fiscal Year to Date											
Classification	Gross Outlays	Applicable Receipts	Outlays	Gross Outlays	Applicable Receipts	Outlays	Gross Outlays	Applicable Receipts	Outlays		
Independent Agencies: - Continued											
Transfer to Administrative Funds	6		6	48		48	46		46		
Other	(**)		(**)	-1		-1	1		•		
National Railroad Retirement Investment Trust:	4.4		11	50		F0	67		6-		
Administrative Expenses Transfers to the Railroad Retirement Trust Funds from	11		11	58		58	67		67		
the National Railroad Retirement Investment Trust	190		190	1,030		1,030	1,174		1,174		
Railroad Social Security Equivalent Benefit Account:	100		100	1,000		1,000	.,		1,17		
Benefit Payments	589		589	5,955		5,955	5,778		5,778		
Transfer To Administrative Funds	3		3			21	21		2		
Other	5	·	5	12		12	8		;		
Proprietary Receipts from the Public		-339	339		287	-287		3,740	-3,740		
Intrabudgetary Transactions:  Payments from Other Funds to the Railroad Retirement  Trust Funds				-4,677		-4,677	-4,701		-4,70		
Other	-351		-351	-1,751		-1,751	-1,794		-1,79		
TotalRailroad Retirement Board	1,051		1,390	5,768		5,480	5,523				
Securities and Exchange Commission	157		157	718		718	695	· · · · · · · · · · · · · · · · · · ·			
Smithsonian Institution	77		77	710	. ,	710	826		826		
Tennessee Valley Authority	3,351		7		٠,	626	40,050		-1,150		
Other	224		162			1,966	2,305		1,869		
TotalIndependent Agencies	12,694	8,858	3,836	113,845	102,548	11,297	112,946	110,405	2,541		
Undistributed Offsetting Receipts:			-,			, -			,-		
Other Interest					(**)	(**)		(**)	(**		
Employer Share, Employee Retirement:									· · ·		
Department of Health and Human Services:											
Federal Hospital Insurance Trust Fund:											
Federal Employer Contributions	-294		-294	-2,865		-2,865	-2,863		-2,863		
Postal Service Employer Contributions	-53		-53			-515	-498		-498		
Department of State:											
Foreign Service Retirement and Disability Fund	-26		-26	-281		-281	-277		-277		
Other Defense Civil Programs:											
Military Retirement Fund	-1,664		-1,664	-22,596		-22,596	-23,447		-23,447		
Department of Defense Medicare-Eligible Retiree Health											
Care Fund				-7,229		-7,229	-7,650		-7,650		
Office of Personnel Management:	0.040		0.040	00.700		00.700	00.040		00.046		
Civil Service Retirement and Disability Fund	-2,616	٠	-2,616	-22,760		-22,760	-20,040		-20,040		
Social Security Administration: Federal Old-Age and Survivors Insurance Trust Fund:											
Federal Employer Contributions	-1,183		-1,183	-11,321		-11,321	-11,110		-11,110		
Federal Disability Insurance Trust Fund:	1,100		1,100	11,021		11,021	11,110		11,110		
Federal Employer Contributions	-201		-201	-1,923		-1,923	-1,887		-1,887		
Other	-1		-1	-3		-3	-4		-4		
TotalEmployer Share, Employee Retirement	-6,038		-6,038	-69,494		-69,494	-67,777		-67,777		
Interest Received by Trust Funds:											
Judicial Branch:											
Judicial Survivors Annuity Fund	1		1	15		15	-10		-10		
Department of Health and Human Services:											
Federal Hospital Insurance Trust Fund	-34		-34			-8,596	-8,927		-8,927		
Federal Supplementary Medical Insurance Trust Fund	-25	·	-25	-2,432		-2,432	-2,415		-2,415		
Department of Homeland Security:			44.15								
Oil Spill Liability Trust Fund	(**)		(**)	-32		-32			-26		
Other	(**)		(**)	-5		-5	-5		-{		
Department of Labor:	2		-3	-868		-868	-685		-685		
Unemployment Trust Fund Department of State:	-3		-3	-000		-000	-000		-008		
Foreign Service Retirement and Disability Fund	(**)		(**)	-628		-628	-654		-654		
Department of Transportation:			( )	020		020	004		00-		
Airport and Airway Trust Fund	-3		-3	-266		-266	-227		-227		
Department of Veterans Affairs:				_30							
National Service Life Insurance Fund	(**)		(**)	-228		-228	-271		-27		
United States Government Life Insurance Fund	(**)		(**)	(**)		(**)	(**)		(**		
Corps of Engineers	(**)		(**)			-65			0/		
Other Defense Civil Programs:											
Military Retirement Fund	-4,219		-4,219	290		290	-11,082		-11,082		
Educational Benefits Fund	-10		-10			-47	-69		-69		
Armed Forces Retirement Home	(**)		(**)	-2		-2	-2		-2		

Table 5. Outlays of the U.S. Government, July 2015 and Other Periods - Continued

[\$ millions] This Month Prior Fiscal Year to Date **Current Fiscal Year to Date** Classification Gross Applicable Receipts Gross Applicable Receipts Applicable Receipts Gross Outlays Outlavs Outlavs Outlays Outlays Undistributed Offsetting Receipts: - Continued **Environmental Protection Agency** (\*\*) Office of Personnel Management: -29,244 -30,970 Civil Service Retirement and Disability Fund (\*\*) -29,244 -30,970 Social Security Administration: Federal Old-Age and Survivors Insurance Trust Fund -20 -20 -93,124 -93,124 -96,188 -96,188 -2,676 -2,676 Federal Disability Insurance Trust Fund -2 -2 -3.951 -3,951 Independent Agencies: Railroad Retirement Board -3 -3 -23 -23 (\*\*) ..... ..... ..... Other \*\*) -12 -12 -14 -14 ..... -118 Other -118 -34 -34 Total--Interest Received by Trust Funds -4,320 -4,320 -137,994 -137,994 -155,728 -155,728 Rents and Royalties on the Outer Continental Shelf Lands 288 -288 4,119 -4.119 6.381 -6,381 Spectrum Auction Proceeds -18,628 -18,628 11,500 Spectrum Relocation Activities -11,500 **Total--Undistributed Offsetting Receipts** -10,358 -10,646 -226,116 -241,735 -223,505 -229,886 288 15,619 6,381 **Total Outlays** 404,693 30,013 374,680 3,485,086 347,133 3,137,953 3,351,965 416,602 2,935,363 2,724,803 **Total On-Budget** 333,390 24,290 309,101 2,824,623 283,799 2,540,824 354,797 2,370,006 5,723 61,805 **Total Off-Budget** 71,303 65,579 660,463 63,334 597,129 627,162 565,358 Total Surplus (+) or Deficit (-) -149,187 -465.539 -460.485

### **MEMORANDUM**

Receipts Offset Against Outlays (In Millions)

	Current Fiscal Year to Date	Comparable Period Prior Fiscal Year	
Proprietary Receipts	169,681	235,822	
Intrabudgetary Transactions	575,727	584,834	
Governmental Receipts	27,751	7,745	
Total Receipts Offset Against Outlays	773,159	828,401	

<sup>1</sup> Outlays have been decreased by \$8 million to reflect additional reporting by the Legislative Branch for the month of June 2015.

**Total On-Budget** 

**Total Off-Budget** 

### checks.

-514,267

+48,728

-512,509

+52,023

Note: Details may not add to totals due to rounding.

-140,804

-8,382

<sup>2</sup> Outlays have been increased by \$1.297 million to reflect additional reporting by the Office of Personnel Management for the month of June 2015.

<sup>3</sup> Includes FICA and SECA tax credits, non-contributory military service credits, special benefits for the aged and credit for the unnegotiated OASI benefit

<sup>4</sup> Outlays have been increased by \$1.684 million to reflect additional reporting by the United States Postal Service for the month of May 2015.

<sup>...</sup> No Transactions

<sup>(\*\*)</sup> Less than absolute value of \$500,000

Table 6. Means of Financing the Deficit or Disposition of Surplus by the U.S. Government, July 2015 and Other Periods [\$ millions]

	(-) denote	onsj Net Transactions es net reduction o	of oithor	Account Balances			
Assets and Liabilities Directly Related to		ity or asset accou	nts	Current Fiscal Year			
Budget Off-Budget Activity	This Month	Fiscal Yea This Year	r to Date Prior Year	Beginn This Year	ning of This Month	Close of This Month	
I to billion A a country	'						
Liability Accounts:  Borrowing from the Public:							
Treasury Securities, Issued Under General Financing Authorities:							
Debt Held by the Public	58,631	350,074	675,199	12,784,971	13,076,413	13,135,04	
Intragovernmental Holdings	-59,306	-22,823	273,754	5,039,100	5,075,583	5,016,27	
Total Treasury Securities Outstanding	-675	327,251	948,953	17,824,071	18,151,998	18,151,32	
Plus Premium on Treasury Securities	-376	325	-1,788	34,211	34,912	34,53	
Less Discount on Treasury Securities	-67	-96	6,490	90,118	90,090	90,02	
Total Treasury Securities Net of Premium and Discount	-984	327,672	940,675	17,768,163	18,096,820	18,095,83	
Agency Securities, Issued Under Special Financing Authorities (See Schedule B; for Other Agency Borrowing, See Schedule C)	9	804	-988	23,860	24,655	24,66	
Total Federal Securities	-975	328,476	939,688	17,792,023	18,121,475	18,120,50	
Deduct:				<del></del> :	<del></del>		
Federal Securities Held as Investments of Government Accounts (See Schedule D)	-59,276	-22,871	278,624	5,039,265	15,075,670	5,016,39	
Less Discount on Federal Securities Held as Investments of							
Government Accounts  Net Federal Securities Held as Investments of Government	-108	-886	4,535	26,677	25,899	25,79	
Accounts	-59,168	-21,985	274,089	5,012,588	5,049,771	4,990,60	
Total Borrowing from the Public	58,193	350,461	665,599	12,779,436	13,071,704	13,129,89	
Accrued Interest Payable to the Public	9,103	13,264	13,784	53,839	58,000	67,10	
Allocations of Special Drawing Rights	-413	-3,104	-98	52,358	49,668	49,25	
Deposit Funds	28,733	171,391	-117,070	12,154		183,54	
Miscellaneous Liability Accounts (Includes Checks Outstanding Etc.)	-85	828	-663	8,166	<sup>2</sup> 9,079	8,99	
Total Liability Accounts	95,531	532,841	561,551	12,905,954	13,343,263	13,438,79	
Asset Accounts (Deduct)							
Cash and Monetary Assets:							
U.S. Treasury Operating Cash: Federal Reserve Account <sup>3</sup>	-44,358	51,680	38,851	158,302	254,340	209,98	
Balance	-44,358	51,680	38,851	158,302	254,340	209,98	
Special Drawing Rights:		- ,	,		- ,	,	
Total Holdings	-419	-3,143	-77	53,148	50,425	50,00	
SDR Certificates Issued to Federal Reserve Banks				-5,200	-5,200	-5,20	
Balance	-419	-3,143	-77	47,948	45,225	44,80	
Reserve Position on the U.S. Quota in the IMF:							
U.S. Subscription to International Monetary Fund:							
Direct Quota Payments		(**)		54,424	54,424	54,42	
Maintenance of Value Adjustments	-493	-3,702	-117	8,385	5,176	4,68	
Letter of Credit Issued to IMF	64	-3,984	-4,665	-49,658	-53,706	-53,64	
Dollar Deposits with the IMF	-16	-17	-4	-161	-162	-17	
Receivable/Payable (-) for Interim Maintenance of Value Adjustments	410	2,849	106	1,798	4,238	4,64	
Balance	-35	-4,854	-4,680	14,789		9,93	
Loans to International Monetary Fund		-3,645	957	14,212		10,560	
Other Cash and Monetary Assets	140	(**)	-497	25,849	25,710	25,84	
Total Cash and Monetary Assets	-44,672	40,038	34,554	261,100	345,810	301,13	
Non-Federal Securities of the National Railroad Retirement	<u> </u>		<u> </u>	·	· · · · · · · · · · · · · · · · · · ·		
Investment Trust  Net Activity, Guaranteed Loan Financing (See Schedule E)	-533 736	-707 2,879	2,210 11,239	25,678 1,993	25,503 4,136	24,97 4,87	
Net Activity, Guaranteed Loan Financing (See Schedule E)  Net Activity, Direct Loan Financing (See Schedule E)	-9,377	25,324	51,013	1,061,797	1,096,498	1,087,12	
Miscellaneous Asset Accounts	191	-233	1,042	786	4362	55	
Total Asset Accounts	-53,656	67,301	100,058	1,351,353	1,472,310	1,418,65	
Excess of Liabilities (+) or Assets (-)	149,187	465,540	461,494	11,554,601	11,870,954	12,020,14	
Transactions Not Applied to Current Year's Surplus or Deficit (See	143,107	<u> </u>	· :	11,004,001		12,020,14	
Schedule A for Details)		-1	-1,008		-1	-	
Total Budget and Off-Budget Federal Entities (Financing of Deficit (+) or Disposition of Surplus (-))	149,187	465,539	460,485	11,554,601	11,870,953	12,020,14	

<sup>1</sup> Amount has been decreased by \$1.297 million to reflect additional reporting by the Office of Personnel Management.

<sup>2</sup> Amount has been increased by \$1.684 million to reflect additional reporting by the United States Postal Service.

<sup>3</sup> Major sources of information used to determine Treasury's operating cash balance include Federal Reserve Banks, Treasury Regional Finance Centers, Internal Revenue Service Centers, various electronic systems, and information on the

Public Debt. Information is presented on a modified cash basis. Deposits are reflected as received and withdrawals are reflected as processed.

<sup>4</sup> Amount has been increased by \$8 million to reflect additional reporting by the Legislative Branch.

Note: Details may not add to totals due to rounding.

<sup>...</sup> No Transactions

<sup>(\*\*)</sup> Less than absolute value of \$500,000

Table 6. Schedule A-Analysis of Change in Excess of Liabilities of the U.S. Government, July 2015 and Other Periods [\$ millions]

Classification	This Month	Fiscal Yea	r to Date	
Classification	This Worth	This Year	Prior Year	
Excess of Liabilities Beginning of Period:				
Based on Composition of Unified Budget in Preceding Period	11,867,982	11,554,591	11,070,365	
Adjustments During Current Fiscal Year for Changes in Composition of Unified Budget:				
Revisions by Federal Agencies to the Prior Budget Results	2,972	9	42	
Excess of Liabilities Beginning of Period (Current Basis)	11,870,954	11,554,601	11,070,408	
Budget Surplus (-) or Deficit:				
Based on Composition of Unified Budget in Prior Fiscal Year	149,187	465,539	460,485	
Total Surplus (-) or Deficit (Table 2)	149,187	465,539	460,485	
Total-On-Budget (Table 2)	140,804	514,267	512,509	
Total-Off-Budget (Table 2)	8,382	-48,728	-52,023	
Transactions Not Applied to Current Year's Surplus or Deficit:	<u> </u>	<u> </u>		
Premium/Discount on Buyback of U.S. Treasury Securities		1		
Reclassification of Aged Unreconciled Accounts		(**)	1,008	
Total-Transactions Not Applied to Current Year's Surplus or Deficit		1	1,008	
Excess of Liabilities Close of Period	12,020,141	12,020,141	11,531,901	

Note: Details may not add to totals due to rounding.

... No Transactions

(\*\*) Less than absolute value of \$500,000

## Table 6. Schedule B-Securities Issued by Federal Agencies Under Special Financing Authorities, July 2015 and Other Periods

Classification	(-) de	Net Transactions enotes net reducti liability accounts	on of	Account Balances Current Fiscal Year			
	This Month	Fiscal Ye	ar to Date	Begini	ning of	Close of	
	THIS WICHUI	This Year	Prior Year	This Year	This Month	This Month	

Agency Securities, Issued Under Special Financing Authorities:						
Obligations Guaranteed by the United States, Issued By:						
Department of Housing and Urban Development:						
Federal Housing Administration				19	19	19
Obligations Not Guaranteed by the United States, Issued By:						
Legislative Branch:						
Architect of the Capitol	1	-1	(**)	106	104	105
Independent Agencies:						
Federal Communications Commission				(**)	(**)	(**)
National Archives and Records Administration		-10	-9	116	106	106
Tennessee Valley Authority	8	814	-979	23,620	24,426	24,434
Total Agency Securities	9	804	-988	23,860	24,655	24,664

Note: Details may not add to totals due to rounding.

... No Transactions

(\*\*) Less than absolute value of \$500,000

Table 6. Schedule C (Memorandum)-Federal Agency Borrowing Financed Through the Issue of Treasury Securities, July 2015 and Other Periods

[\$ millions]

		Transactions		A C			
Classification	This Manth	Fiscal Yea	r to Date	Beginn	ing of	Close of	
	This Month	This Year	Prior Year	This Year	This Month	This Month	
Borrowing from the US Treasury:							
Department of Agriculture:							
Farm Service Agency:							
Commodity Credit Corporation	1,270	-1,955	3,839	9,811	6,586	7,85	
Agricultural Credit Insurance Fund	-796	1,153	470	8,257	10,206	9,41	
Farm Storage Facility Loans		-2	172	994	992	99	
Emergency Boll Weevil Loan Fund		4	(**)	2	5		
Rural Housing Service:							
Rural Housing Insurance		-384	-566	16,369	15,984	15,98	
Rural Community Facility Loans Fund		327	-27	5,517	5,844	5,84	
Multifamily Housing Revitalization Loan Account		19	-44	240	259	25	
Rural Business - Cooperative Service:							
Rural Business and Industry Loans		-13	-18	68	56	5	
Rural Development Loan Fund		-4	-11	316	312	31	
Rural Economic Development Loan Fund		16	4	169	186	18	
Renewable Energy Guaranteed Loan Account				(**)	(**)	(**	
Rural Microenterprise Investment Loans		3	3	22	25	2	
Rural Utilities Service:					20		
Rural Water and Waste Disposal Fund		57	-497	12,257	12,314	12,31	
Rural Electrification and Telecommunications Fund		-517	-655	12,308	11,791	11,79	
Rural Telephone Bank		-46	-62	293	247	24	
Distance Learning and Telemedicine Program		-153	-41	1,345	1,193	1,19	
Foreign Agricultural Service				748	748	74	
Department of Commerce:	******			7-10	7-10	,-	
National Oceanic and Atmospheric Administration:							
Fisheries Finance	16	96	48	511	591	60	
		18	10	22	40		
State and Local Implementation Fund		10	10	22	40	4	
National Telecommunications and Information Administration:			4.004	770	770	77	
Public Safety Trust Fund			1,961	779	779	77:	
Department of DefenseMilitary Programs:		00	0.7	4.004	4 454	4.45	
Family Housing Improvement Loans		60	87	1,391	1,451	1,45	
Department of Education:		(44)	(44)				
College Housing and Academic Facilities Loans		(**)	(**)	32	32	3	
Federal Direct Student Loans	-17,464	131,593	132,939	855,279	1,004,336	986,87	
Teach Grant Loans	-2	101	89	555	658	65	
Temporary Student Loan Purchase Authority		1,558	405	66,274	67,832	67,83	
Federal Family Education Loans				43,254	43,254	43,25	
Department of Energy:							
Bonneville Power Administration Fund	67	542	429	4,242	4,717	4,78	
Western Area Power Administration - Recovery Act		5	34	92	97	9	
Advanced Technology Vehicles Manufacturing Loans			-4	27	27	2	
Title 17 Innovative Technology Loans		62	109	91	153	15	
Department of Health and Human Services:							
Consumer Operated and Oriented Plan		163	249	857	1,019	1,01	
Consumer Operated and Oriented Plan Program Contingency Fund		206	47	37	243	24	
Department of Homeland Security:							
National Flood Insurance Fund		-1,000		24,000	23,000	23,00	
Disaster Assistance Loan Fund	(**)	-62	21	81	19	1	
Department of Housing and Urban Development:	, ,						
Public and Indian Housing Programs:							
Low-Rent Public Housing - Loans and Other Expenses			1	116	116	11	
Native Hawaiian Housing Loans				6	6		
Housing Programs:							
Emergency Homeowners' Relief Fund			(**)	3	3		
Federal Housing Administration		20		27,528	27,548	27,54	
Green Retrofit Program for Multifamily Housing-Recovery Act				21,528	27,548	21,04	
Department of the Interior:		•••••	•••••	0	0		
Helium Fund			-44				
1.0500.00.1.1.00.00			-44				
		/**\	E	E	_		
Bureau of Indian Affairs and Bureau of Indian Education Bureau of Reclamation Loan Fund		(**) (**)	-5 (**)	5 34	5 34	3	

Table 6. Schedule C (Memorandum)-Federal Agency Borrowing Financed Through the Issue of Treasury Securities, July 2015 and Other Periods - Continued

[\$ millions] Account Balances Transactions **Current Fiscal Year** Classification Fiscal Year to Date Beginning of Close of This Month This Year Prior Year This Year This Month This Month Borrowing from the US Treasury: - Continued Department of Labor: 4,733 Black Lung Disability Trust Fund -160 4,573 4,573 ..... Department of State: Repatriation Loans 1 1 4 5 5 ..... Department of Transportation: Federal Highway Administration: Transportation Infrastructure Finance and Innovation Fund 153 238 1,177 7,342 7,427 7,580 Federal Railroad Administration: 80 843 910 923 Railroad Rehabilitation and Improvement Loan Fund 14 54 Other (\*\*) (\*\*) (\*\*) Maritime Administration: Maritime Guaranteed Loan (Title XI) Fund -37 ..... ..... Department of the Treasury: Departmental Offices: Community Development Financial Institutions Fund 17 (\*\*) 16 53 69 69 Temporary Credit and Liquidity Program -331 -334 8,072 7,741 7,741 Troubled Asset Relief Program -676 -2,704 1,304 629 629 Small Business Lending Financing Fund 3,212 3,212 3,212 Federal Financing Bank Revolving Fund -404 2,286 -6,306 56,528 59,219 58,815 Department of Veterans Affairs: Veterans Housing Benefit Program Fund 11 370 252 624 983 994 Native American Veteran Housing Fund (\*\*) 8 67 75 75 Vocational Rehabilitation Loan Fund 2 2 3 Corps of Engineers: Washington Aqueduct **Environmental Protection Agency:** Abatement, Control, and Compliance Loan Program International Assistance Programs: International Security Assistance: Military Debt Reduction 37 37 37 ..... Agency for International Development: International Debt Reduction 478 478 478 ..... ..... ..... (\*\*) Development Credit Authority Loan Fund 3 3 3 Overseas Private Investment Corporation 17 353 338 2,807 3.143 3.160 International Monetary Programs 7,847 7,847 7,847 ..... Small Business Administration: 428 1,706 1,827 Business Loan Fund 121 1,827 Disaster Loan Fund 198 340 6,051 6,248 6,248 Independent Agencies: 21,634 Export-Import Bank of the United States 1,669 3,341 23,303 23,303 ..... Federal Communications Commission: Spectrum Auction Loan Fund (\*\*) ..... ..... -2,125 2,600 2,600 2,600 National Credit Union Administration Presidio Trust 50 50 50 Railroad Retirement Board: Social Security Equivalent Benefit Account 342 -648 -688 3,532 2,543 2,884 Smithsonian Institution: John F. Kennedy Center Parking Facilities 20 20 20 Total Borrowing from the US Treasury -16.775 135,398 132,705 1,223,498 1,375,671 1,358,896 Borrowing from the Federal Financing Bank: Department of Agriculture: Rural Utilities Service: -805 -914 1,944 42,725 42,616 41,810 Rural Electrification and Telecommunications Fund Department of Education: Historically Black College and University Capital Financing 1,260 Fund 7 56 99 1,309 1,316 Department of Energy: -488 -639 5,160 4,672 4,672 Advanced Technology Vehicles Manufacturing Loans Title 17 Innovative Technology Loans -23 1,690 1,341 9,369 11,082 11,058

(\*\*)

(\*\*)

(\*\*)

Department of Health and Human Services:

Health Maintenance Organization Loan and Loan Guarantee Fund

Table 6. Schedule C (Memorandum)-Federal Agency Borrowing Financed Through the Issue of Treasury Securities, July 2015 and Other Periods - Continued

		Transactions		A C		
Classification	This Month	Fiscal Yea	r to Date	Beginn	ing of	Close of
	This Worth	This Year	Prior Year	This Year	This Month	This Month
Borrowing from the Federal Financing Bank: - Continued						
Department of Housing and Urban Development:						
Housing Programs:						
Federal Housing Administration	7	96	******		89	96
Department of Transportation:						
Federal Railroad Administration:						
Railroad Rehabilitation and Improvement Loan Fund			(**)			
Department of the Treasury:						
Departmental Offices:						
Community Development Financial Institutions Fund	12	75	7	38	101	113
Department of Veterans Affairs:						
Guaranteed Transitional Housing Loans for Homeless Veterans	(**)	(**)	(**)	5	5	5
General Services Administration:						
Federal Buildings Fund			-1,733			
International Assistance Programs:						
International Security Assistance:						
Foreign Military Financing Program			-53			
Independent Agencies:						
Postal Service				15,000	15,000	15,000

-803

[\$ millions]

Note: Details may not add to totals due to rounding.

Note: This table includes lending by the Federal Financing Bank accomplished by the purchase of agency financial assets, by the acquisition of agency debt

Total Borrowing from the Federal Financing Bank

securities, and by direct loans on behalf of an agency. The Federal Financing Bank borrows from Treasury and issues its own securities and in turn may loan

these funds to agencies in lieu of agencies borrowing directly through Treasury or issuing their own securities.

964

73,555

74,873

74,070

515

<sup>...</sup> No Transactions

<sup>(\*\*)</sup> Less than absolute value of \$500,000

Table 6. Schedule D-Investments of Federal Government Accounts in Federal Securities, July 2015 and Other Periods [\$ millions]

	[\$ milli	ons]				
Classification	Net I	Purchases or Sales	s (-)		es Held as Invest urrent Fiscal Year	
<u> </u>	This Month	Fiscal Year	r to Date Prior Year	Beginn This Year	ing of This Month	Close of This Month
Federal Funds:		Tills Teal	THOI Teal	Tills Teal	THIS MOTHER	THIS WORLD
Department of Agriculture		42	32	143	185	18
Department of Commerce	3	3	2			;
Department of DefenseMilitary Programs:						
Defense Cooperation Account	8	(**)	(**)	8		;
Department of Energy	-17	312	686	55,464	55,794	55,77
Department of Health and Human Services	(**)	5	3	2,101	2,106	2,10
Department of Homeland Security	107	274			167	27
Department of Housing and Urban Development:						
Housing Programs:	4 745	5.04.4	4.540	0.070	40.040	44.00
Federal Housing Administration Fund	1,745	5,614	4,546	6,379	10,249	11,99
Government National Mortgage Association:	(**)	8,575	-336	151	8,726	8,72
Guarantees of Mortgage-Backed Securities  Department of the Interior	735	647	-343	6,848	6,760	7,49
Department of Labor	-75	1,049	-3	17,490	18,615	18,54
Department of State:		.,0.0	•	,	.0,0.0	. 0,0 .
Foreign Service Retirement and Disability Fund	(**)	1			(**)	
Department of Transportation	-52	-83	199	2,180	2,149	2,09
Department of the Treasury	4,149	4,120	-764	25,317	25,289	29,43
Department of Veterans Affairs:						
Veterans Reopened Insurance Fund	-3	-23	-20	199	180	17
Servicemen'S Group Life Insurance Fund		(**)	(**)	1	1	
Other Defense Civil Programs:						
Uniformed Services Retiree Health Care Fund	355	5,340	12,043	200,372	205,357	205,71
Office of Personnel Management:						
Postal Service Contributions		-3,231	6,144	48,468	45,237	45,23
Independent Agencies:						
Federal Deposit Insurance Corporation: Deposit Insurance Fund	154	8,841	9,456	48,750	57,437	57,59°
FSLIC Resolution Fund	2	0,041	2	827	826	828
Federal Housing Finance Agency	-14	33	29	64	111	9
National Credit Union Administration	-11	744	308	11,555	12,311	12,299
Postal Service	-789	1,445	3,130	5,450	7,684	6,89
Tennessee Valley Authority	(**)	(**)	(**)	25	25	25
Other	-19	630	831	17,190	17,838	17,819
Other	252	-706	2,563	13,550	12,592	12,84
Total Treasury Securities	6,527	33,633	38,505	462,532	489,638	496,16
Total Federal Funds	6,527	33,633	38,505	462,532	489,638	496,165
Trust Funds:						
Legislative Branch:						
Library of Congress	(**)	-2	5	29	27	26
United States Tax Court		(**)	(**)	11	11	1
Other	(**)	-1	1	30	29	29
Judicial Branch: Judicial Retirement Funds	-10	16	72	1,084	1,110	1 10
Department of Agriculture			6	1,064	1,110	1,100
Department of DefenseMilitary Programs:			· ·	O .	· ·	,
Voluntary Separation Incentive Fund	-10	-12	-13	222	220	209
Other	-37	-542	-21	875	370	333
Department of Health and Human Services:						
Federal Hospital Insurance Trust Fund	-16,387	-13,238	-785	202,207	205,355	188,969
Federal Supplementary Medical Insurance Trust Fund	-13,090	-12,839	5,918	68,391	68,642	55,55
Other	1	21	58	3,385	3,406	3,40
Department of Homeland Security	36	590	398	5,589	6,144	6,18
Department of the Interior	(**)	-1	-1	9	8	
Department of Labor:		7.000	4	05.010	44.000	40.00
Unemployment Trust Fund	-779	7,689	4,771	35,919	44,388	43,60
Other Department of State:	-2	-30	-39	63	35	3
Foreign Service Retirement and Disability Fund	-48	284	350	17,792	18,124	18,070
Other	(**)	4	(**)	43	47	47
Department of Transportation:	( )	7	( )	70		_
Airport and Airway Trust Fund	-1,190	-260	397	12,759	13,690	12,499

Table 6. Schedule D-Investments of Federal Government Accounts in Federal Securities, July 2015 and Other Periods - Continued [\$ millions]

Classification	[\$ millio	urchases or Sales	s (-)	Securities Held as Investments Current Fiscal Year			
Oldosillouis!!	This Manth	Fiscal Yea	r to Date	Beginn	ing of	Close of	
	This Month	This Year	Prior Year	This Year	This Month	This Month	
Trust Funds: - Continued							
Highway Trust Fund	-2,785	-6,712	2,756	10,696	6,769	3,984	
Department of the Treasury	-76	381	39	1,644	2,101	2,025	
Department of Veterans Affairs:							
General Post Fund, National Homes		41	-21	65	106	106	
National Service Life Insurance	-83	-576	-496	5,629	5,136	5,053	
United States Government Life Insurance Fund	(**)	-1	-2	7	6	6	
Veterans Special Life Insurance Fund	-14	-47	-24	1,863	1,830	1,816	
Corps of Engineers	13	274	510	8,439	8,701	8,713	
Other Defense Civil Programs:							
Military Retirement Fund	-3,182	45,950	65,669	483,111	532,242	529,061	
Other	-5	-200	-203	1,624	1,429	1,424	
Environmental Protection Agency	-74	480	465	3,887	4,441	4,367	
National Aeronautics and Space Administration		(**)	(**)	16	15	15	
Office of Personnel Management:							
Civil Service Retirement and Disability Fund	-20,853	-125,902	110,632	857,169	752,120	731,267	
Employees Life Insurance Fund	29	631	681	43,213	43,815	43,844	
Employees and Retired Employees Health Benefits Fund	277	-113	-123	23,558	23,168	23,445	
Social Security Administration:							
Federal Old-Age and Survivors Insurance Trust Fund	-4,267	69,787	72,586	2,712,805	2,786,859	2,782,592	
Federal Disability Insurance Trust Fund	-3,397	-22,535	-24,118	70,113	50,975	47,578	
Independent Agencies:							
Harry S Truman Scholarship Foundation	-10	-15	(**)	54	49	40	
Japan-United States Friendship Commission				38	38	38	
Railroad Retirement Board:							
Treasury Securities	192	268	495	2,670	2,746	2,938	
Agency Securities		1	-2	3	5	5	
Other	-51	105	159	1,713	1,869	1,818	
Total Treasury Securities	-65,803	-56,505	240,121	4,576,730	4,586,027	4,520,224	
Total Agency Securities		1	-2	3	5	5	
Total Trust Funds	-65,803	-56,504	240,119	4,576,733	4,586,032	4,520,229	
Grand Total	-59,276	-22,871	278,624	5,039,265	5,075,670	5,016,394	

Note: Details may not add to totals due to rounding. Note: Investments are in Treasury securities unless otherwise noted.

<sup>...</sup> No Transactions (\*\*) Less than absolute value of \$500,000

Table 6. Schedule E-Net Activity, Guaranteed and Direct Loan Financing, July 2015 and Other Periods
[\$ millions]

Classification

Classification						
	This Manual	Fiscal Year	r to Date	Beginr	ning of	Close of
	This Month	This Year	Prior Year	This Year	This Month	This Month
Guaranteed Loan Financing Activity:						
Department of Agriculture:						
Farm Service Agency:						
Commodity Credit Corporation Export Fund	(**)	7	-28	239	246	246
Agricultural Credit Insurance Fund	-2	-24	-8	-177	-199	-201
Natural Resources Conservation Service:					44.0	44.41
Agricultural Resource Conservation Demonstration Program				(**)	(**)	(**)
Rural Housing Service:		_				
Rural Community Facility Loans	4	7	-2	-57	-54	-50
Rural Housing Insurance Fund	18	196	31	-3,667	-3,489	-3,471
Rural Business - Cooperative Service:	22	/**\	24	400	F40	407
Rural Business and Industry Loans	23 -4	(**) -13	-31 -7	-488 -22	-510 -31	-487 -35
Renewable Energy Guaranteed Loan Account Biorefinery Assistance Loan Account		(**)	(**)	-22 -22	-22	-22
Rural Utilities Service:		( )	( )	-22	-22	-22
Rural Water and Waste Disposal Fund	(**)	(**)	(**)	-25	-25	-25
Department of Commerce:	( )	( )	( )	20	20	20
National Oceanic and Atmospheric Administration:						
Fishing Vessel Obligations			(**)			
General Administration:	******	*****	( )			*****
Emergency Oil, Gas, and Steel Account				5	5	5
Department of DefenseMilitary Programs		(**)		-59	-59	-59
Department of Education:		( )				
Office of Student Financial Assistance:						
Federal Family Education Loans	-246	-3,866	1,836	38,015	34,395	34,148
Department of Energy:						
Title 17 Innovative Technology Loans		11	-40	-229	-218	-218
Department of Health and Human Services:						
Health Resources and Services Administration:						
Health Center Loans			(**)	-3	-3	-3
Health Education Assitance Loans			42	-70	-70	-70
Department of Housing and Urban Development:						
Public and Indian Housing Programs:						
Indian Housing Loans	1	-7	-102	-155	-163	-162
Native Hawaiian Housing Loans	(**)	-2	1	3	1	(**)
Community Planning and Development:						
Community Development Loans		(**)	4	-109	-109	-109
Housing Programs:						
FHA-Mutual Mortgage Insurance Loans	1,099	5,457	9,983	-15,830	-11,472	-10,373
FHA-General and Special Risk Fund	224	2,701	3,546	-4,512	-2,036	-1,811
Home Ownership Preservation Entity Fund	(**)	2	1	-18	-16	-16
Government National Mortgage Association:	4-0	4.00=				
Guarantees of Mortgage-Backed Securities	-159	-1,065	-1,807	3,400	2,493	2,335
Department of the Interior:	/++\	•	(++)	50	0.5	0.5
Bureau of Indian Affairs and Bureau of Indian Education	(**)	-6	(**)	-59	-65	-65
Department of Transportation:						
Office of the Secretary:		/**\	(**)	4	(**)	(**)
Minority Business Resource Center Fund		(**)	(**)	-1	(**)	(**)
Federal Highway Administration:				/**\	(**)	/**
Transportation Infrastructure Finance and Innovation Fund Maritime Administration:				(**)	(**)	(**
Maritime Guaranteed Loan (Title XI) Fund		/**\	-10	-231	-231	-231
Department of the Treasury:		(**)	-10	-231	-231	-23
Department of the Treasury.  Departmental Offices:						
Air Transportation Stabilization Fund				(**)	(**)	(**)
Troubled Assets Insurance Financing Fund		*****	******	(**)	(**)	(**)
Troubled Asset Relief Program		4	2	-13	-9	 -9
Department of Veterans Affairs:		4	2	-13	-9	-3
Veterans Benefits Administration:						
Veterans Housing Benefit Program Fund	-95	-896	-2,195	-7,735	-8,536	-8,631
Total and Troubing Donoite Togram Fund	-90	030	2,100	7,733	0,000	0,001

**Net Transactions** 

(-) denotes net reduction of

asset accounts

Account Balances Current Fiscal Year

Table 6. Schedule E-Net Activity, Guaranteed and Direct Loan Financing, July 2015 and Other Periods - Continued
[\$ millions]

Classification		Net Transactions enotes net reducti asset accounts		Account Balances Current Fiscal Year			
	This Month	Fiscal Ye	ar to Date	Begin	ning of	_Close of	
	THIS MOHEN	This Year	Prior Year	This Year	This Month	This Month	

International Assistance Programs:						
Agency for International Development:						
Ukraine Export Credit Insurance Fund		-447	-194	-196	-643	-64
Loan Guarantees to Israel				-1,226	-1,226	-1,220
Urban and Environmental Credit Guaranteed Loans		2	3	-56	-54	-5
Microenterprise and Small Enterprise Development			(**)	(**)	(**)	(**
Development Credit Authority Loan Fund	 -2	-5	-8	-72	-76	-7:
Loan Guarantees to Egypt				-481	-481	-48
Tunisia Loan Fund			-188	-253	-253	-25
Overseas Private Investment Corporation	-5	-36	-16	149	118	11:
Small Business Administration:	-5	-30	-10	143	110	111
Business Loan Fund	-135	605	137	-2,224	-1,485	-1,62
Independent Agencies:	100	000	107	2,227	1,400	1,02
Export-Import Bank of the United States	15	255	289	-1,828	-1,589	-1,57
Net Activity, Guaranteed Loan Financing	736	2,879	11,239	1,993	4,136	4,87
	730	2,013	11,233	1,995	7,130	7,07
Direct Loan Financing Activity:						
Department of Agriculture:						
Farm Service Agency:						
Agricultural Credit Insurance Fund	86	610	173	7,452	7,977	8,06
Farm Storage Facility Loans	-4	-2	31	776	778	77
Apple Loans Fund		(**)	(**)	(**)	(**)	(**
Emergency Boll Weevil Loan Fund		4	(**)	1	5	;
Rural Housing Service:						
Rural Community Facility Loans Fund	16	282	147	4,957	5,223	5,23
Rural Housing Insurance Fund	-36	-451	-452	15,265	14,850	14,81
Multifamily Housing Revitalization Loan Account	1	21	5	211	231	23
Rural Business - Cooperative Service:						
Rural Business and Industry Loan Fund	(**)	-1	-1	42	41	4
Rural Development Loan Fund	-2	-17	-16	293	278	27
Rural Economic Development Loan Fund	1	15	23	145	158	16
Rural Microenterprise Investment Loans	(**)	4	2	20	24	24
Rural Utilities Service:						
Rural Water and Waste Disposal Loans	-26	-283	-151	10,812	10,555	10,52
Rural Electrification and Telecommunications Fund	-1,041	-2,830	1,643	50,269	48,481	47,44
Rural Telephone Bank	-3	-35	-43	248	217	21
Distance Learning and Telemedicine Program	13	43	13	1,053	1,083	1,09
Rural Development Insurance Fund				1,065	1,065	1,06
Foreign Agricultural Service:						
P.L. 480 Direct Loan Fund	-8	-81	-156	657	584	570
International Debt Reduction	(**)	-6	-7	-5	-10	-1
Department of Commerce:						
National Oceanic and Atmospheric Administration:						
Fisheries Finance	11	-10	-26	511	489	50
Department of DefenseMilitary Programs	-6	6	39	1,391	1,403	1,39
Department of Education:						
Office of Postsecondary Education:						
College Housing and Academic Facilities Loans	(**)	(**)	-1	4	4	
Historically Black College and University Capital Financing						
Fund	59	113	93	1,062	1,117	1,17
Office of Student Financial Assistance:				,	,	,
Federal Direct Student Loans	-7,369	36,589	63,960	797,552	841,509	834,14
Teach Grant Loans	1	71	54	535	605	60
Temporary Student Loan Purchase Authority	-852	-7,490	-7,434	101,225	94,587	93,73
Department of Energy:	002	7,750	7,707	101,220	04,007	55,15
Advanced Technology Vehicles Manufacturing Loans		-484	-472	5,029	4,546	4,54
Title 17 Innovative Technology Loans	 -23	1,926	1,407	5,029 8,306	10,255	
	-23	1,920	1,407	0,300	10,200	10,23
Department of Health and Human Services:		400	244	750	OFC	05
Consumer Operated and Oriented Plan		198	244	758	956	956
Consumer Operated and Oriented Plan Program Contingency Fund		155	21	31	186	186

Table 6. Schedule E-Net Activity, Guaranteed and Direct Loan Financing, July 2015 and Other Periods - Continued [\$ millions]

Classification		Net Transactions notes net reduction asset accounts	n of	Account Balances Current Fiscal Year			
		Fiscal Yea	r to Date	Beginn	ing of	Close of	
	This Month	This Year	Prior Year	This Year	This Month	This Month	
Direct Loan Financing Activity: - Continued							
Disaster Assistance Loan Fund	(**)	-78	13	8	-70	-7	
Department of Housing and Urban Development:							
Housing Programs:							
Emergency Homeowners' Relief Fund	(**)	-1	-1	1	1	(**	
FHA-Mutual Mortgage Insurance Loans			(**)	-6	-6	-	
FHA-General and Special Risk Fund	7	104		(**)	97	10	
Green Retrofit Program for Multifamily Housing Fund	-1	-7	-5	5	(**)	-	
Department of the Interior:							
Bureau of Reclamation	(**)	-3	-3	35	32	3	
Bureau of Indian Affairs and Bureau of Indian Education	(**)	(**)	-1	3	3		
Assistance to American Samoa Loan Fund		-1	-1	9	9		
Department of State:							
Administration of Foreign Affairs:							
Repatriation Loans	(**)	-1	-1	1	-1	-	
Department of Transportation:	( )			·			
Federal Highway Administration:							
Transportation Infrastructure Finance and Innovation Fund	139	125	940	6,769	6,756	6,89	
Tiger Tifia Loan Fund	-1	7	27	569	577	57	
Federal Railroad Administration:	'	,	21	303	377	37	
Railroad Rehabilitation and Improvement Loan Fund	-18	7	4	834	859	84	
Department of the Treasury:	-10	r	7	004	039	04	
Departmental Offices:							
·	12	85	22	91	164	17	
Community Development Financial Institutions Fund							
GSE Mortgage-Backed Securities Purchase Program		4 047	760	4,613	4,613	4,61	
Temporary Credit and Liquidity Program	-71	-1,217	-763	7,905	6,759	6,68	
Troubled Asset Relief Program	-37	-316	-8,904	696	417	38	
Small Business Lending Program	-150	-753	-446	3,174	2,571	2,42	
Bureau of the Fiscal Service:				(**)	/**\	/*:	
Financial Management Service				(**)	(**)	(**	
Department of Veterans Affairs:							
Veterans Benefits Administration:	_						
Veterans Housing Benefit Program Fund	-5	-29	-52	531	507	50	
Native American Veteran Housing Fund	(**)	-1	-1	64	63	6	
Transitional Housing Loans	(**)	(**)	(**)	(**)	(**)	(*:	
Vocational Rehabilitation Loan Fund	(**)	(**)	(**)	1	1		
Environmental Protection Agency:							
Abatement, Control, and Compliance Loan Program		(**)	(**)	(**)	(**)	(**	
International Assistance Programs:							
International Security Assistance:							
Foreign Military Loan Program				-27	-27	-2	
Military Debt Reduction				37	37	3	
Agency for International Development:							
International Debt Reduction		-36	-25	93	57	5	
Overseas Private Investment Corporation	-9	44	-42	1,391	1,443	1,43	
International Monetary Programs		-208	-11	-69	-277	-27	
Small Business Administration:							
Business Loan Fund	(**)	7	18	148	155	15	
Disaster Loan Fund	-55	-518	-413	5,572	5,109	5,05	
Independent Agencies:				·		, , ,	
Export-Import Bank of the United States	-6	-235	1,558	19,689	19,460	19,45	
Federal Communications Commission:		203	.,000	. 5,550	.5,.50	. 5, 10	
Spectrum Auction Loan Fund	(**)	(**)	3	-3	-3	_	
Net Activity, Direct Loan Financing	-9,377	25,324	51,013	1,061,797	1,096,498	1,087,12	

Note: Details may not add to totals due to rounding.

Note: Federal credit programs provide benefits to the public in the form of direct loans and loan guarantees. This table reflects cash transactions and balances of the nonbudgetary financing fund accounts that result from the disbursement of loans, collection of fees, repayment of principle, sale of collateral, interest, and subsidy received from the credit program accounts at

net present value in accordance with the Credit Reform Act of 1990. Unreimbursed costs such as administrative expenses and subsidy payments are reported on a cash basis and included within each program's budgetary totals in Table 5.

<sup>...</sup> No Transactions

<sup>(\*\*)</sup> Less than absolute value of \$500,000

Table 7. Receipts and Outlays of the U.S. Government by Month, Fiscal Year 2015

Special Insurance and Retirement   70,394   75,588   74,823   94,905   77,210   96,797   106,733   73,056   96,493   74,716   84,576   8	Classification	Oct.	Nov.	Dec.	Jan.	Feb.	March	April	May	June	July	Aug.	Sept.	Fiscal Year to Date	Com- parable Period Prior F.Y
Composition   Longer Taxes   Longe	Receipts:														
Social Insurance and Relationment Recorption:	Individual Income Taxes	106,661	85,958	145,029	177,199	40,614	85,973	288,204	85,035	152,827	109,130			1,276,630	1,143,47
Employment and Genoral Reterement	Corporation Income Taxes	10,228	2,582	84,231	7,459	-2,866	30,481	43,230	7,340	72,768	10,615			266,068	243,29
Memory   M	Social Insurance and Retirement Receipts:														
Cheer Relement	Employment and General Retirement	70,394	75,868	74,623	94,995	77,210	96,797	106,733	78,965	95,463	74,715			845,762	809,46
Existe are Circular Prizes   5,915   7,270   6,567   6,889   6,412   6,509   6,172   7,403   7,100   6,870   68,066   68,066   68,066   61,000	Unemployment Insurance	3,187	3,214	770	2,519	6,831	454	9,496	15,204	409	3,498			45,583	49,01
Elastia and Clif Traves	Other Retirement	293	279	285	338	281	328	301	286	289	349			3,029	2,83
Customs Dullies   Substitution   S	Excise Taxes	5,915	7,270	6,567	6,689	6,412	6,559	6,172	7,403	7,100	6,879			66,966	65,94
Miscolanous Recoipts   11,105	Estate and Gift Taxes	1,418	1,508	1,990	1,344	1,008	1,642	3,245	1,703	1,254	1,311			16,422	16,16
	Customs Duties	3,485	2,964	2,791	3,023	2,525	2,627	3,430	2,548	2,941	3,602			29,936	28,03
Con-Budger    194,64   131,68   201,29   21,375   79,451   151,072   201,007   161,062   201,007   201,0	Miscellaneous Receipts	11,136	11,794	19,040	13,176	7,374	9,327	10,990	13,903	9,882	15,395			122,018	116,65
	TotalReceipts This Year	212,719	191,436	335,327	306,742	139,388	234,187	471,801	212,386	342,933	225,493			2,672,414	
	(On-Budget)	160.464	135.169	280.293	233.755	79.456	158.782	390.011	151.023	269.307	168.296			2.026.557	
Total-Receipts Prior Year  (On-Budged)  148,871 128,8657 230,671 230,507 240,571 230,572 340,5															
Con-Budget   Ma.8.71   28.657   230.051   26.228   86.974   45.024   335.629   40.789   255.321   159.153						· ·									•••
Commons   Comm	TotalReceipts Prior Year	198,927	182,453	285,041	295,997	144,349	215,846	414,237	199,889	323,646	214,493				2,474,87
Department of Deman	(On-Budget)	148,871	128,657	230,051	226,228	86,974	145,924	335,529	140,789	255,321	159,153				1,857,49
Department of Deman	(Off-Budget)	50,056	53,796	54,990	69,769	57,375	69,922	78,708	59,100	68,325	55,340				617,38
Logislative Branch   377   338   376   368   305   428   350   320   330   333   358   35,936   35,9	· · · · · · · · · · · · · · · · · · ·														
Judicial Branch	•	277	226	276	265	205	420	350	320	330	252			2 5/2	3,40
Department of Agricultures   Commodity Credit Croprication   3.658   2.161   1.639   817   2.17   5.4   2.76   2.216   2.216   2.87   3.19   6.906   1.225															5,62
Commonity Credit Corporation		374	400	023	002	300	010	303	340	303	713			3,930	3,02
Procure   12,28   11,68   12,28   11,61   12,28   11,61   12,28   11,61   12,28   11,61   12,28   11,61   12,28   11,61   12,28   11,61   12,28   11,61   12,28   11,61   12,28   11,61   12,28   11,61   12,28   11,61   12,28   11,61   12,28   11,61   12,28   11,61   12,28   11,61   12,28   11,61   12,28   11,61   12,28   11,20   12,28   12		2 659	2 161	1 630	017	217	5.1	276	216	297	210			6,006	9,97
Department of Commerce   12,84			,												1,11
Department of Commerce   590   752   697   735   680   954   634   634   778   617   7418														-	
Department of Defense-Military Programs:   29,402   5,971   15,881   9,933   11,147   6,188   10,636   11,031   10,990   15,262   126,141   1		,													111,15
Military Personnel   29,402   5,971   15,581   9,933   11,147   6,188   10,363   11,031   10,990   15,262   126,141   20,765   1   International Reconstruction and Other   2,852   2,858   2,859   2,529   19,375   21,537   21,537   2,568   2,0762   21,137   203,765   1   International Reconstruction and Other   2,851   2,858   2,858   2,859   2,85	•	590	752	697	735	660	954	034	694	//6	617			7,131	6,39
Command Maintenance   19,800   17,623   20,855   20,520   9,375   21,537															
International Reconstruction and Other   Assistance   (")       (")	•	,	,								-				125,80
Procurement	•	19,800	17,623	20,855	20,520	19,375	21,537	21,594	20,563	20,762	21,137			203,765	199,26
Procurement   7,148   6,878   13,895   5,857   7,142   10,937   7,051   9,489   8,339   6,995   884,231     Research, Development, Test, and Evaluation   705   706   892   587   588   697   695   668   711   694   6,913     Family Housing   89   83   106   100   80   91   117   73   88   125   953     Family Housing and Management Funds   52   419   3119   3111   778   46,732   4,763   4,763   115   1,374     Other   61,096   5,241   4,781   5,540   4,296   8,712   6,925   5,785   4,424   4,763   2,275   1,874   4,781   5,940   4,776   6,925   1,779   2,080   2,323   1,891   2,279   2,399   21,184     Department of Education   5,241   4,781   5,540   4,296   8,712   6,925   2,472   2,500   2,323   1,891   2,279   2,399   21,184     Department of Health and Human Services:   8,742   4,781   4,781   5,844   4,781   4,7	International Reconstruction and Other														
Research, Development, Test, and Evaluation   4,321   4,528   6,054   4,646   4,444   7,431   5,577   4,867   6,022   4,754   52,645															
Military Construction			,	13,895	5,857		10,937	7,051	9,489	8,839	6,995			84,231	90,15
Pamily Housing	Research, Development, Test, and Evaluation		4,528	6,054	4,646	4,444	7,431	5,577	4,867	6,022	4,754			52,645	52,76
Revolving and Management Funds   52   4-19   319   311   7-8   4-01   1-147   1-968   1-158   1-156   1-1,374     Other   6-00   360   362   5-7,218   41,648   42,571   45,532   45,642   45,632   47,082   47,102   471,912	Military Construction	705	706	892	587	558	697	695	668	711	694			6,913	8,08
Chiefa	Family Housing	89	83	106	100	80	91	117	73	88	125			953	1,08
Total Department of Defense—Military Programs   60,908   35,829   57,218   41,648   42,517   46,532   45,422   45,632   47,082   49,104   471,912   47,191	Revolving and Management Funds	52	-419	319	311	-78	-401	-147	-968	-158	115			-1,374	1,96
Department of Education   5,241   4,781   5,504   4,296   8,712   6,925   5,159   5,089   14,706   13,716   74,129	Other	-610	460	-484	-306	-150	51			-172	21			-1,362	-1,20
Department of Energy   2,460   1,863   2,259   1,874   1,719   2,208   2,323   1,891   2,279   2,309   2,198   2,184   2,198   2,297   2,207	Total Department of DefenseMilitary Programs	60,908	35,829	57,218	41,648	42,517	46,532	45,442	45,632	47,082	49,104			471,912	477,91
Department of Energy	Department of Education	5,241	4,781	5,504	4,296	8,712	6,925	5,159	5,089	14,706	13,716			74,129	51,37
National Institutes of Health 2,372 2,275 2,498 2,286 2,357 2,395 2,472 2,250 2,494 2,652 24,050 Centers for Medicaire and Medicaid Services:  Grants to States for Medicaid 28,024 24,710 31,494 29,023 27,010 31,756 29,102 28,476 30,708 35,261 295,564 2 Federal Hospital Insurance Trust Fund 28,507 14,889 23,729 30,792 23,458 17,429 24,163 22,580 22,257 34,034 241,837 2 Federal Supplementary Medical Insurance Trust Fund 46,802 14,189 28,841 40,329 20,207 18,891 33,577 22,720 25,666 29,048 250,726 2 Administration for Children and Families 3,794 3,662 4,488 4,250 3,843 4,641 3,905 4,103 4,273 4,065 41,024 20,000 2		2,460	1,863	2,259	1,874	1,719	2,208	2,323	1,891	2,279	2,309			21,184	19,32
Centers for Medicare and Medicaid Services: Grants to States for Medicaid 28,024 24,710 31,494 29,023 27,010 31,756 29,102 28,476 30,708 35,261  Federal Hospital Insurance Trust Fund 28,507 14,889 23,729 30,792 23,458 17,429 24,163 22,580 22,257 34,034  Federal Supplementary Medical Insurance Trust Fund 46,802 14,189 28,841 40,329 26,032 15,361 30,688 30,261 28,594 47,334  Other 31,015 17,213 23,260 29,129 20,207 18,891 33,577 22,700 25,666 29,048  Administration for Children and Families 3,794 3,662 4,488 4,250 3,843 4,641 3,905 4,103 4,273 4,065  Other -34,057 -20,620 -25,707 -32,149 -24,028 -22,106 -40,392 -26,634 -28,956 -32,455  Department of Homeland Security 3,965 3,036 4,753 3,178 2,770 4,270 2,666 2,934 3,460 3,569  Department of Housing and Urban Development 4,840 3,022 2,943 2,744 3,452 3,286 7,301 3,167 2,162 2,892  Department of Homeland Security 614 956 944 866 1,232 1,289 858 821 1,319 1,004  Department of Labor:  Unemployment Trust Fund 2,972 1,882 4,000 3,563 3,377 3,682 3,137 2,903 2,885 2,109  Other -2,997 1,413 1,265 1,483 1,139 508 1,390 797 963 1,117  Department of State 1,933 2,410 2,601 1,742 1,702 2,339 1,747 1,321 1,960 2,188  Department of Transportation:  Highway Trust Fund 4,291 3,106 3,089 2,254 2,375 2,460 2,340 3,223 3,901 4,756  Other -2,436 2,436 2,640 2,765 2,309 2,462 3,257 2,607 2,707 2,707 2,707 2,707  Department of the Treasury:	Department of Health and Human Services:														
Centers for Medicare and Medicaid Services: Grants to States for Medicaid 28,024 24,710 31,494 29,023 27,010 31,756 29,102 28,476 30,708 35,261  Federal Hospital Insurance Trust Fund 28,507 14,889 23,729 30,792 23,458 17,429 24,163 22,580 22,257 34,034  Federal Supplementary Medical Insurance Trust Fund 46,802 14,189 28,841 40,329 26,032 15,361 30,688 30,261 28,594 47,334  Other 31,015 17,213 23,260 29,129 20,207 18,891 33,577 22,700 25,666 29,048  Administration for Children and Families 3,794 3,662 4,488 4,250 3,843 4,641 3,905 4,103 4,273 4,065  Other 34,057 20,602 25,707 -32,149 -24,026 22,106 -40,392 26,634 -28,956 -32,455  Department of Homeland Security 3,965 3,036 4,753 3,178 2,770 4,270 2,666 2,934 3,460 3,569  Department of Housing and Urban Development 2,840 3,022 2,943 2,744 3,452 3,286 7,301 3,167 2,162 2,892  Department of Housing and Urban Development 4,840 3,022 2,943 2,744 3,452 3,286 7,301 3,167 2,162 2,892  Department of Housing and Urban Development 5,840 3,026 8,825 8,19 3,575 3,020 2,218 2,395 1,882 2,237  Department of Labor:  Unemployment Trust Fund 2,972 1,882 4,000 3,563 3,377 3,682 3,137 2,903 2,885 2,109  Other -2,997 1,413 1,265 1,483 1,139 508 1,390 797 963 1,117  Topartment of State 1,933 2,410 2,601 1,742 1,702 2,339 1,747 1,321 1,960 2,188  Department of Transportation:  Highway Trust Fund 4,291 3,106 3,089 2,254 2,375 2,460 2,340 3,223 3,901 4,756  Other -2,436 2,436 2,640 2,765 2,309 2,462 3,257 2,607 2,707 2,700 2,770  Department of the Treasury:	National Institutes of Health	2,372	2,275	2,498	2,286	2,357	2,395	2,472	2,250	2,494	2,652			24,050	24,86
Federal Hospital Insurance Trust Fund   28,507   14,889   23,729   30,792   23,458   17,429   24,163   22,580   22,257   34,034   241,837   241,	Centers for Medicare and Medicaid Services:														
Federal Hospital Insurance Trust Fund   28,507   14,889   23,729   30,792   23,458   17,429   24,163   22,580   22,257   34,034   241,837   2	Grants to States for Medicaid	28,024	24,710	31,494	29,023	27,010	31,756	29,102	28,476	30,708	35,261			295,564	249,54
Federal Supplementary Medical Insurance					,		,								223,06
Trust Fund 46,802 14,189 28,841 40,329 26,032 15,361 30,688 30,261 28,594 47,334 308,432 2 Other 31,015 17,213 23,260 29,129 20,207 18,891 33,577 22,720 25,666 29,048 250,726 2 Administration for Children and Families 3,794 3,662 4,488 4,250 3,843 4,641 3,905 4,103 4,273 4,065 41,024 Other -34,057 -20,620 -25,707 -32,149 -24,028 -22,106 -40,392 -26,434 -28,956 -32,455 -286,902 -2 Department of Homeland Security 3,965 3,036 4,753 3,178 2,770 4,270 2,666 2,934 3,460 3,569 34,602 Department of Housing and Urban Development 2,840 3,022 2,943 2,744 3,452 3,286 7,301 3,167 2,162 2,892 33,809 Department of the Interior 614 956 944 866 1,232 1,289 858 821 1,319 1,004 9,903 Department of Justice -6,301 2,665 8,825 819 3,575 3,020 2,218 2,395 1,882 2,237 21,336 Department of Labor:  Unemployment Trust Fund 2,972 1,882 4,000 3,563 3,377 3,682 3,137 2,903 2,885 2,109 30,511 Other -2,997 1,413 1,265 1,483 1,139 508 1,390 797 963 1,117 7,079 Department of State 1,933 2,410 2,601 1,742 1,702 2,339 1,747 1,321 1,960 2,188 19,944 Department of Transportation:  Highway Trust Fund 4,291 3,106 3,089 2,254 2,375 2,460 2,340 3,223 3,901 4,756 31,795 Other 2,436 2,436 2,640 2,765 2,309 2,462 3,257 2,607 2,707 2,700 2,770 2,6653 Department of the Treasury:	•	,	,	,	,	,	,	,	,,	,	.,			=,	,
Other         31,015         17,213         23,260         29,129         20,207         18,891         33,577         22,720         25,666         29,048         250,726         2           Administration for Children and Families         3,794         3,662         4,488         4,250         3,843         4,641         3,905         4,103         4,273         4,065         41,024           Other         -34,057         -20,620         -25,707         -32,149         -24,028         -22,106         -40,392         -26,434         -28,956         -32,455         -286,902         -2           Department of Homeland Security         3,965         3,036         4,753         3,178         2,770         4,270         2,666         2,934         3,460         3,569         34,602         2           Department of Housing and Urban Development         2,840         3,022         2,943         2,744         3,452         3,286         7,301         3,167         2,162         2,892         33,809         3,869         3,865         944         866         1,232         1,289         858         821         1,319         1,004         9,903         2,1336         2,1336         2,237         2,237         2,237         2,237		46 802	14 189	28 841	40 329	26 032	15 361	30 688	30 261	28 594	47 334			308 432	268,95
Administration for Children and Families 3,794 3,662 4,488 4,250 3,843 4,641 3,905 4,103 4,273 4,065  Other -34,057 -20,620 -25,707 -32,149 -24,028 -22,106 -40,392 -26,434 -28,956 -32,455  Department of Homeland Security 3,965 3,036 4,753 3,178 2,770 4,270 2,666 2,934 3,460 3,569  Department of Housing and Urban Development 2,840 3,022 2,943 2,744 3,452 3,286 7,301 3,167 2,162 2,892  Department of the Interior 614 956 944 866 1,232 1,289 858 821 1,319 1,004 9,903  Department of Justice -6,301 2,665 8,825 819 3,575 3,020 2,218 2,395 1,882 2,237  Department of Labor:  Unemployment Trust Fund 2,972 1,882 4,000 3,563 3,377 3,682 3,137 2,903 2,885 2,109  Other -2,997 1,413 1,265 1,483 1,139 508 1,390 797 963 1,117  Department of State 1,933 2,410 2,601 1,742 1,702 2,339 1,747 1,321 1,960 2,188  Department of Transportation:  Highway Trust Fund 4,291 3,106 3,089 2,254 2,375 2,460 2,340 3,223 3,901 4,756  Other 2,436 2,436 2,640 2,765 2,309 2,462 3,257 2,607 2,707 2,700 2,770  Department of the Treasury:															233,15
Other         -34,057         -20,620         -25,707         -32,149         -24,028         -22,106         -40,392         -26,434         -28,956         -32,455         -286,902         -2           Department of Homeland Security         3,965         3,036         4,753         3,178         2,770         4,270         2,666         2,934         3,460         3,569         34,602         2           Department of Housing and Urban Development         2,840         3,022         2,943         2,744         3,452         3,286         7,301         3,167         2,162         2,892         33,809         33,809           Department of the Interior         614         956         944         866         1,232         1,289         858         821         1,319         1,004         9,903         21,336         21,336         22,377         2,109         33,809         22,136         21,336         2,339         1,882         2,237         2,136         2,237         2,136         2,237         2,136         2,237         2,136         2,237         2,136         2,237         2,136         2,237         2,136         2,237         2,136         2,237         2,136         2,136         2,136         2,136         2,139											-				40,61
Department of Homeland Security         3,965         3,036         4,753         3,178         2,770         4,270         2,666         2,934         3,460         3,569         34,602           Department of Housing and Urban Development         2,840         3,022         2,943         2,744         3,452         3,286         7,301         3,167         2,162         2,892         33,809           Department of the Interior         614         956         944         866         1,232         1,289         858         821         1,319         1,004         9,903           Department of Justice         -6,301         2,665         8,825         819         3,575         3,020         2,218         2,395         1,882         2,237         21,336           Department of Labor:         Unemployment Trust Fund         2,972         1,882         4,000         3,563         3,377         3,682         3,137         2,903         2,885         2,109         30,511           Other         -2,997         1,413         1,265         1,483         1,139         508         1,390         797         963         1,117         7,079           Department of State         1,933         2,410         2,601															-266,72
Department of Housing and Urban Development         2,840         3,022         2,943         2,744         3,452         3,286         7,301         3,167         2,162         2,892         33,809           Department of the Interior         614         956         944         866         1,232         1,289         858         821         1,319         1,004         9,903           Department of Justice         -6,301         2,665         8,825         819         3,575         3,020         2,218         2,395         1,882         2,237         21,336           Department of Labor:         Unemployment Trust Fund         2,972         1,882         4,000         3,563         3,377         3,682         3,137         2,903         2,885         2,109         30,511           Other         -2,997         1,413         1,265         1,483         1,139         508         1,390         797         963         1,117         7,079           Department of State         1,933         2,410         2,601         1,742         1,702         2,339         1,747         1,321         1,960         2,188         19,944           Department of Transportation:           Highway Trust Fund														-	34,77
Department of the Interior         614         956         944         866         1,232         1,289         858         821         1,319         1,004         9,903           Department of Justice         -6,301         2,665         8,825         819         3,575         3,020         2,218         2,395         1,882         2,237         21,336           Department of Labor:         Unemployment Trust Fund         2,972         1,882         4,000         3,563         3,377         3,682         3,137         2,903         2,885         2,109         30,511           Other         -2,997         1,413         1,265         1,483         1,139         508         1,390         797         963         1,117         7,079           Department of State         1,933         2,410         2,601         1,742         1,702         2,339         1,747         1,321         1,960         2,188         19,944           Department of Transportation:         Highway Trust Fund         4,291         3,106         3,089         2,254         2,375         2,460         2,340         3,223         3,901         4,756         31,795           Other         2,436         2,640	•														32,53
Department of Justice         -6,301         2,665         8,825         819         3,575         3,020         2,218         2,395         1,882         2,237         21,336           Department of Labor:         Unemployment Trust Fund         2,972         1,882         4,000         3,563         3,377         3,682         3,137         2,903         2,885         2,109         30,511           Other         -2,997         1,413         1,265         1,483         1,139         508         1,390         797         963         1,117         7,079           Department of State         1,933         2,410         2,601         1,742         1,702         2,339         1,747         1,321         1,960         2,188         19,944           Department of Transportation:         Highway Trust Fund         4,291         3,106         3,089         2,254         2,375         2,460         2,340         3,223         3,901         4,756         31,795           Other         2,436         2,640         2,765         2,309         2,462         3,257         2,607         2,707         2,700         2,770           Department of the Treasury:	·										-			-	
Department of Labor:           Unemployment Trust Fund         2,972         1,882         4,000         3,563         3,377         3,682         3,137         2,903         2,885         2,109         30,511           Other         -2,997         1,413         1,265         1,483         1,139         508         1,390         797         963         1,117         7,079           Department of State         1,933         2,410         2,601         1,742         1,702         2,339         1,747         1,321         1,960         2,188         19,944           Department of Transportation:         Highway Trust Fund         4,291         3,106         3,089         2,254         2,375         2,460         2,340         3,223         3,901         4,756         31,795           Other         2,436         2,640         2,765         2,309         2,462         3,257         2,607         2,707         2,700         2,770         2,6653           Department of the Treasury:	·														9,23
Unemployment Trust Fund         2,972         1,882         4,000         3,563         3,377         3,682         3,137         2,903         2,885         2,109         30,511           Other         -2,997         1,413         1,265         1,483         1,139         508         1,390         797         963         1,117         7,079           Department of State         1,933         2,410         2,601         1,742         1,702         2,339         1,747         1,321         1,960         2,188         19,944           Department of Transportation:         Highway Trust Fund         4,291         3,106         3,089         2,254         2,375         2,460         2,340         3,223         3,901         4,756         31,795           Other         2,436         2,640         2,765         2,309         2,462         3,257         2,607         2,707         2,700         2,770         26,653           Department of the Treasury:         2,640         2,765         2,309         2,462         3,257         2,607         2,707         2,700         2,770         2,700         2,770	·	-0,301	2,003	0,020	019	3,373	3,020	۷,۷۱۵	۷,393	1,002	۷,۷۵۱			۷۱,۵۵0	23,00
Other         -2,997         1,413         1,265         1,483         1,139         508         1,390         797         963         1,117         7,079           Department of State         1,933         2,410         2,601         1,742         1,702         2,339         1,747         1,321         1,960         2,188         19,944           Department of Transportation:           Highway Trust Fund         4,291         3,106         3,089         2,254         2,375         2,460         2,340         3,223         3,901         4,756         31,795           Other         2,436         2,640         2,765         2,309         2,462         3,257         2,607         2,707         2,700         2,770           Department of the Treasury:         2,462         2,309         2,462         3,257         2,607         2,707         2,700         2,770         2,6653	•	2.072	1 000	4.000	2 562	2 277	3 600	2 127	2 002	2 005	2 100			20 514	40.00
Department of State         1,933         2,410         2,601         1,742         1,702         2,339         1,747         1,321         1,960         2,188         19,944           Department of Transportation:         Highway Trust Fund         4,291         3,106         3,089         2,254         2,375         2,460         2,340         3,223         3,901         4,756         31,795           Other         2,436         2,640         2,765         2,309         2,462         3,257         2,607         2,707         2,700         2,770         26,653           Department of the Treasury:											-				40,80
Department of Transportation:           Highway Trust Fund         4,291         3,106         3,089         2,254         2,375         2,460         2,340         3,223         3,901         4,756         31,795           Other         2,436         2,640         2,765         2,309         2,462         3,257         2,607         2,707         2,700         2,770         26,653           Department of the Treasury:															7,97
Highway Trust Fund       4,291       3,106       3,089       2,254       2,375       2,460       2,340       3,223       3,901       4,756       31,795         Other       2,436       2,640       2,765       2,309       2,462       3,257       2,607       2,707       2,700       2,770       26,653         Department of the Treasury:	•	1,933	∠,410	∠,601	1,742	1,702	2,339	1,747	1,321	1,960	∠,188			19,944	21,06
Other 2,436 2,640 2,765 2,309 2,462 3,257 2,607 2,707 2,700 2,770 26,653 Department of the Treasury:	•	4.00	0.405	0.00-	0.0=:	0.0==	0.100	0.015	0.000	0.00:				04 =05	00.11
Department of the Treasury:											-			-	33,15
·		2,436	2,640	2,765	2,309	2,462	3,257	2,607	2,707	2,700	2,770			26,653	27,62
Interest on Treasury Debt Securities (Gross) 8,702 23,427 86,460 15,105 13,153 13,889 31,782 32,693 93,014 32,394 350,620 3	· · · · · · · · · · · · · · · · · · ·														382,88

Table 7. Receipts and Outlays of the U.S. Government by Month, Fiscal Year 2015 - Continued

Classification	Oct.	Nov.	Dec.	Jan.	Feb.	March	April	May	June	July	Aug.	Sept.	Fiscal Year to Date	Com- parable Period Prior F.Y
Outlays: - Continued														
Other	4,563	3,566	-3,429	13,092	48,729	18,697	14,256	6,452	1,923	5,612			113,461	44,28
Department of Veterans Affairs:														
Compensation and Pensions	11,395	570	11,510	6,130	6,201	984	6,376	6,331	6,408	12,151			68,056	57,80
National Service Life	82		88	74	75	89	95	75	67	88			789	76
Other	7,314	5,292	7,249	8,017	6,697	6,682	6,880	6,488	6,423	8,066			69,107	64,24
Corps of Engineers	682		684	513	520	574	575	510	533	580			5,537	5,41
Other Defense Civil Programs	11,057	761	10,213	6,164	5,752	2,142	3,518	4,457	5,002	8,746			57,812	47,56
Environmental Protection Agency	835		853	803	-650	609	377	479	726	704			5,564	6,96
Executive Office of the President	27	29	33	40	30	35		-11,472		36			325	30
General Services Administration	-19	-218	3	-223	-144	133	-384	136	-41	-119			-876	-29
International Assistance Programs: International Security Assistance	722	1,525	1,156	2,769	519	1,228	469	453	644	491			9,977	9,93
Multilateral Assistance	437	1,323	65	2,709 -7	1,958	344	141	24	2	2			3,147	2,31
Agency for International Development	813		491	353	409	574	658	640	865	619			5,837	4,66
Other	106	75	607	516	-238	310	-869	-118	-250	-800			-661	-44
National Aeronautics and Space Administration	1,415	1,330	2,329	1,276	1,208	1,543	1,294	1,232	1,937	1,479			15,043	14,07
National Science Foundation	477	474	503	483	495	538	551	531	613	759			5,425	5,49
Office of Personnel Management	8,202		7,358	7,280	8,317	7,462	8,166	7,166	7,294	7,735			76,046	73,60
Small Business Administration	58		69	64	-1,550	85	69	59	79	61			-940	3
Social Security Administration:														
Federal Old-Age and Survivors Insurance Trust Fund (Off-Budget)	59,677	59,724	60,513	61,187	61,344	61,653	61,740	62,168	66,304	62,260			616,570	586,95
Federal Disability Insurance Trust Fund														
(Off-Budget)	11,988	11,959	11,921	12,265	12,012	12,238	12,370	12,326	12,569	12,289			121,937	120,42
Other	8,977	178	9,186	4,679	4,651	401	4,648	4,879	4,576	9,103			51,278	45,79
Independent Agencies:														
Deposit Insurance Fund	-166		-1,998	263		-1,209	-1,452	-553	,	-153			-8,809	-9,28
FSLIC Resolution Fund	(**)	(**)	(**)	(**)	(**)	(**)	(**)	(**)	(**)	-3			-2	-
Postal Service:														
Off-Budget:	-20	-487	4 720	1,031	10	-191	-764	132	-442	769			-1,701	2.22
Public Enterprise Funds Other	-20 50		-1,739	208	(**)			(**)		(**)			258	-3,32 25
Other	71				29					-7			93	7
Tennessee Valley Authority	176	21	294	-165	-180	19	317	 -5	142	7			626	-1,15
Other	3,369	2,254	2,117	2,958	3,285	972	2,570	1,994		3,222			20,831	15,96
Undistributed Offsetting Receipts:	-,	_,	_,	_,	-,		_,	.,	.,	-,				
Employer Share, Employee Retirement	-18,819	-5,325	-5,376	-5,306	-5,963	-5,950	-5,663	-5,598	-5,456	-6,038			-69,494	-67,77
Interest Received by Trust Funds	10,288	-1,472	-67,500	242	531	1,778	-4,874	-3,452	-69,213	-4,320			-137,994	
Rents and Royalties on the Outer Continental														
Shelf Lands	-574	63	-946	-64	-275	-475	-324	-82	-1,155	-288			-4,119	-6,38
Other	(**)	(**)	(**)				(**)	(**)	-30,128				-30,128	(**
Totals This Year:				:				:						
Total Outlays	334,432	248,254	333,463	324,289	331,738	287,105	315,092	296,454	292,447	374,680			3,137,953	
(On-Budget)	271.514	178.516	311.588	257.510	259.778	214,910	251.497	223.306	263.104	309.101			2,540,824	
(Off-Budget)						72,195				65,579			597,129	
														••••
Total-Surplus (+) or Deficit (-)		-56,818				-52,918				-149,187			-465,539	
(On-Budget)	-111,050	-43,347	-31,295	-23,755	-180,321	-56,128	-		•	-140,804			-514,267	••••
(Off-Budget)	-10,663	-13,471	33,159	6,208	-12,028	3,210	18,195	-11,785	44,284	-8,382			48,728	
Total Borrowing from the Public	74,090	64,849	101,554	-36,839	88,293	15,323	-36,024	-1,138	22,159	58,193			350,461	665,59
Total-Outlays Prior Year	289,511	317,679	231,821	306,247	337,880	252,741	307,383	329,860	253,127	309,113				2,935,36
(On-Budget)						183,532								2,370,00
(Off-Budget)		66,813							24,528					565,35
, ,														
Total-Surplus (+) or Deficit (-) Prior Year						-36,895				-94,621				-460,48
(On-Budget)	-76,547	-122,210	15,796	-18,174	-182,457	-37,608	89,673	-119,679	26,721	-88,024				-512,50
(Off-Budget)	-14 037	-13,017	37 424	7 925	-11,075	713	17 181	-10 292	43 798	-6,597				52,02

Note: Details may not add to totals due to rounding. ... No Transactions

(\*\*) Less than absolute value of \$500,000

Table 8. Trust Fund Impact on Budget Results and Investment Holdings as of July 31, 2015

		[\$ millior	ıəj								
Classification		This Month		Fis	cal Year to D	ate		Securities Held as Investments Current Fiscal Year			
Glassification			_			_	Begin	ning of	Close of		
	Receipts	Outlays	Excess	Receipts	Outlays	Excess	This Year	This Month	This Month		
Trust Receipts, Outlays, and Investments Held:											
Airport and Airway	1,259	2,446	-1,187	11,365	12,505	-1,141	12,759	13,690	12,499		
Black Lung Disability	50	18	32	459	225	234					
Federal Disability Insurance	8,962	12,289	-3,327	99,484	121,937	-22,453	70,113	50,975	47,578		
Federal Employees Life and Health		-312	312		-540	540	66,771	66,983	67,289		
Federal Employees Retirement	2,993	7,129	-4,137	56,196	69,168	-12,971	876,056	771,365	750,453		
Federal Hospital Insurance	18,025	34,147	-16,122	230,672	243,131	-12,459	202,207	205,355	188,969		
Federal Old-Age and Survivors Insurance	57,974	62,260	-4,286	686,308	616,570	69,738	2,712,805	2,786,859	2,782,592		
Federal Supplementary Medical Insurance	34,374	47,334	-12,960	292,529	308,432	-15,903	68,391	68,642	55,552		
Hazardous Substance Superfund	5	94	-89	1,260	-677	1,938	3,446	3,938	3,853		
Highways	3,406	5,703	-2,297	31,020	39,714	-8,694	10,696	6,769	3,984		
Military Advances	3,363	2,383	980	25,225	22,674	2,551					
Military Retirement	5,884	9,077	-3,193	97,869	51,566	46,302	483,111	532,242	529,061		
Railroad Retirement	583	1,231	-648	11,605	11,374	231	2,673	2,751	2,943		
Unemployment	3,517	2,116	1,401	47,143	30,585	16,558	35,919	44,388	43,609		
Veterans Life Insurance	1	103	-102	294	897	-603	7,500	6,972	6,875		
All Other Trust	420	530	-110	24,432	4,106	20,326	24,285	25,102	24,972		
Total Trust Fund Receipts and Outlays and Investments											
Held from Table 6-D	140,816	186,548	-45,732	1,615,860	1,531,667	84,193	4,576,733	4,586,032	4,520,229		
Less: Interfund Transactions	57,228	57,228		675,246	675,246						
Trust Fund Receipts and Outlays on the Basis of											
Tables 4 & 5	83,588	129,320	-45,732	940,614	856,421	84,193					
Total Federal Fund Receipts and Outlays	141,960	245,414	-103,455	1,732,547	2,282,279	-549,732					
Less: Interfund Transactions	54	54		747	747						
Federal Fund Receipts and Outlays on the Basis of											
Table 4 & 5	141,905	245,360	-103,455	1,731,800	2,281,532	-549,732					
Net Budget Receipts & Outlays	225,493	374,680	-149,187	2,672,414	3,137,953	-465,539					

Note: Details may not add to totals due to rounding.

Note: Interfund receipts and outlays are transactions between Federal funds and trust funds such as Federal payments and contributions, and interest and profits on investments in Federal securities. They have no net effect on overall budget

receipts and outlays since the receipt side of such transactions is offset against budget outlays. In this table, Interfund receipts are shown as an adjustment to arrive at total receipts and outlays of trust funds respectively. ... No Transactions

Table 9. Summary of Receipts by Source, and Outlays by Function of the U.S. Government, July 2015 and Other Periods [\$ millions]

	[\$ millions]	<b>-</b> :	T
Classification	This Month	Fiscal Year to Date	Comparable Period Prior Fiscal Year
Receipts			
Individual Income Taxes	109,130	1,276,630	1,143,476
Corporation Income Taxes	10,615	266,068	243,298
Social Insurance and Retirement Receipts:			
Employment and General Retirement	74,715	845,762	809,466
Unemployment Insurance	3,498	45,583	49,011
Other Retirement	349	3,029	2,834
Excise Taxes	6,879	66,966	65,940
Estate and Gift Taxes	1,311	16,422	16,163
Customs Duties	3,602	29,936	28,035
Miscellaneous Receipts	15,395	122,018	116,656
Total	225,493	2,672,414	2,474,878
Net Outlays			
National Defense	51,468	495,853	500,384
International Affairs	2,622	39,145	38,090
General Science, Space, and Technology	2,635	24,063	23,244
Energy	778	6,140	3,965
Natural Resources and Environment	2,868	27,059	27,789
Agriculture	522	20,719	25,535
Commerce and Housing Credit	616	-22,119	-87,350
Transportation	8,851	70,693	73,593
Community and Regional Development	1,753	17,656	17,626
Education, Training, Employment, and Social Services	15,939	100,182	76,815
Health	46,671	398,033	338,328
Medicare	73,842	476,892	421,026
Income Security	44,727	446,190	443,709
Social Security	74,551	738,492	707,378
Veterans Benefits and Services	20,372	138,394	123,262
Administration of Justice	4,390	43,702	42,330
General Government	919	11,286	17,974
Net Interest	27,481	209,314	215,822
Undistributed Offsetting Receipts	-6,325	-103,741	-74,157
Total	374,680	3,137,953	2,935,363

Note: Details may not add to totals due to rounding.

### **Explanatory Notes**

### 1. Flow of Data into Monthly Treasury Statement

The Monthly Treasury Statement (MTS) is assembled from data in the central accounting system. The major sources of data include monthly accounting reports by Federal entities and disbursing officers, and daily reports from the Federal Reserve banks. These reports detail accounting transactions affecting receipts and outlays of the Federal Government and off-budget Federal entities, and their related effect on the assets and liabilities of the U.S. Government. Information is presented in the MTS on a modified cash basis.

### 2. Notes on Receipts

Receipts included in the report are classified into the following major categories: (1) budget receipts and (2) offsetting collections (also called applicable receipts). Budget receipts are collections from the public that result from the exercise of the Government's sovereign or governmental powers, excluding receipts offset against outlays. These collections, also called governmental receipts, consist mainly of tax receipts (including social insurance taxes), receipts from court fines, certain licenses, and deposits of earnings by the Federal Reserve System. Refunds of receipts are treated as deductions from gross receipts.

Offsetting collections are from other Government accounts or the public that are of a business-type or market-oriented nature. They are classified into two major categories: (1) offsetting collections credited to appropriations or fund accounts, and (2) offsetting receipts (i.e., amounts deposited in receipt accounts). Collections credited to appropriation or fund accounts normally can be used without appropriation action by Congress. These occur in two instances: (1) when authorized by law, amounts collected for materials or services are treated as reimbursements to appropriations and (2) in the three types of revolving funds (public enterprise, intra governmental, and trust); collections are netted against spending, and outlays are reported as the net amount.

Offsetting receipts in receipt accounts cannot be used without being appropriated. They are subdivided into two categories: (1) proprietary receipts - these collections are from the public and they are offset against outlays by agency and by function, and (2) intra governmental funds - these are payments into receipt accounts from Governmental appropriation or fund accounts. The transactions may be intrabudgetary when the payment and receipt both occur within the budget or from receipts from off-budget Federal entities in those cases where payment is made by a Federal entity whose budget authority and outlays are excluded from the budget totals.

Intrabudgetary transactions are subdivided into three categories: (1) interfund transactions, where the payments are from one fund group (either Federal funds or trust funds) to a receipt account in the other fund group; (2) Federal intrafund transactions, where the payments and receipts both occur within the Federal fund group; and (3) trust intrafund transactions, where the payments and receipts both occur within the trust fund group.

Offsetting receipts are generally deducted from budget authority and outlays by function, by subfunction, or by agency. There are four types of receipts, however, that are deducted from budget totals as undistributed offsetting receipts. They are: (1) agencies' payments (including payments by off-budget Federal entities) as employers into employees retirement funds, (2) interest received by trust funds, (3) rents and royalties on the Outer Continental Shelf lands, and (4) other interest (i.e., interest collected on Outer Continental Shelf money in deposit funds when such money is transferred into the budget).

### 3. Notes on Outlays

Outlays are generally accounted for on the basis of checks issued, electronic funds transferred, or cash payments made. Certain outlays do not require issuance of cash or checks. An example is charges made against appropriations for that part of employees' salaries withheld for taxes or savings bond allotments - these are counted as payments to the employee and credits for whatever purpose the money was withheld. Outlays are stated net of offsetting collections (including receipts of revolving and management funds) and of refunds. Interest on the public debt (public issues) is recognized on the accrual basis. Federal credit programs subject to the Federal Credit Reform Act of 1990 use the cash

basis of accounting and are divided into two components. The portion of the credit activities that involve a cost to the Government (mainly subsidies) is included within the budget program accounts. The remaining portion of the credit activities are in non-budget financing accounts. Outlays of off-budget Federal entities are excluded by law from budget totals. However, they are shown separately and combined with the on-budget outlays to display total Federal outlays.

### 4. Processing

The data on payments and collections are reported by account symbol into the central accounting system. In turn, the data are extracted from this system for use in the preparation of the MTS.

There are two major checks which are conducted to assure consistency of the data reported:

- 1. Verification of payment data. The monthly payment activity reported by Federal entities on the Statements of Transactions is compared to the payment activity of Federal entities as reported by disbursing officers.
- 2. Verification of collection data. Reported collections appearing on Statements of Transactions are compared to deposits as reported by Federal Reserve Banks.

# 5. Other Sources of Information About Federal Government Financial Activities

- A Glossary of Terms Used in the Federal Budget Process, 2005
   (Available from the U.S. Government Accountability Office, at calling 202-512-6000. This glossary provides a basic reference document of standardized definitions of terms used by the Federal Government in the budget making process).
- Daily Treasury Statement (Available on the internet at http://www.fms.treas.gov/dts/). The Daily Treasury Statement is published each working day of the Federal Government and provides data on the cash and debt operations of the Treasury.
- Monthly Statement of the Public Debt of the United States (Available
  on the internet at http://www.treasurydirect.gov/govt/reports/pd/
  mspd/mspd.htm). This publication provides detailed information
  concerning the public debt.
- Treasury Bulletin (Available from GPO, Washington, D.C. 20401 on a subscription or single copy and on the internet at https://fiscal.treasury.gov/reports-statements/treasury-bulletin/).
   Quarterly, contains a mix of narrative, tables, and charts on Treasury issues, Federal financial operations, international statistics, and special reports.
- Budget of the United States Government, Fiscal Year 20\_ (Available from GPO, Washington, D.C. 20401 on a subscription basis only and on the internet at http://www.access.gpo.gov/usbudget). This publication is a single volume which provides budget information and contains:
  - Appendix, The Budget of the United States Government, FY 20\_\_
  - The United States Budget in Brief, FY 20\_\_
  - Analytical Perspectives
  - Historical Tables
- Combined Statement of Receipts, Outlays, and Balances of the United States Government (Available from Bureau of the Fiscal Service, U.S. Department of Treasury, Washington, D.C. 20227 and on the internet at http://www.fiscal.treasury.gov/fsreports/ rpt/combStmt/combStmt\_home.htm). This report includes budgetary results at the summary level and presents individual receipt and appropriation accounts at the detail level.

### **Scheduled Release**

The release date for the August 2015 Statement will be 2:00 p.m. EST September 11, 2015.

Internet service subscribers can access the current issue of the Monthly Treasury Statement through the Bureau of the Fiscal Service's website:

 $http://www.fiscal.treasury.gov/fsreports/rpt/mthTreasStmt/mthTreasStmt\_home.htm\\$